

DICOM Conformance Statement for Trident Acquisition Workstation Software Version 1.0

> **Trident** Specimen Radiography System



MAN-02381

**Trident** Specimen Radiography System

# **DICOM Conformance Statement**

For Trident Acquisition Workstation Software Version 1.0 Part Number MAN-02381 Revision 001 August 2011

#### **Technical Support:**

USA:	+1 877 371 4372
Europe:	+32 2 711 4690
Asia:	+852 37487700
All Other:	+1 781 999 7750

# HOLOGIC®

Corporate Headquarters

Europe (EU Representative)

35 Crosby Drive, Bedford, MA 01730-1401 USA Tel: +1 781 999 7300 Sales: +1 781 999 7453 Fax: +1 781 280 0668 www.hologic.com

Hologic NV Leuvensesteenweg 250A 1800 Vilvoorde, Belgium Tel: +32 2 711 4680 Fax: +32 2 725 2087



Refer to the corporate website for more facilities worldwide.

© Copyright Hologic 2011. All rights reserved. Printed in USA. This manual was originally written in English.

Hologic and the Hologic Logo are trademarks or registered trademarks of Hologic, Inc. Other trademarks registered or used by Hologic and its divisions and subsidiaries in the United States and other countries include: Affirm, Dimensions, DSM, FAST Paddle, HTC, MIMS, M-IV, MultiCare, SecurView, Selenia, Smart Paddle, StereoLoc, TechMate, and Trident. Microsoft and Windows are trademarks or registered trademarks of Microsoft Corporation in the United States and other countries. Any other product and company names mentioned herein are the trademarks or registered trademarks of their respective owners.

### **Table of Contents**

1.0	OVERVIEW	5
2.0	INTRODUCTION	6
2.1.	AUDIENCE	6
2.2.	REMARKS	6
2.3.	DEFINITIONS, TERMS AND ABBREVIATIONS	6
2.4.	References	7
3.0	NETWORKING	8
3.1.	IMPLEMENTATION MODEL	8
3.	1.1 Application Data Flow	8
3.	1.2 Functional Definition of AE's	9
3.	1.3 Sequencing of Real World Activities	
3.2.	AE SPECIFICATIONS	11
3.	2.1 Modality Worklist Client AE	11
3.	2.2 Print Client AE	15
3.	2.3 Storage Client AE	
3.	2.4 Storage Commitment Client AE	25
3.	2.5 Verification AE	
3.3.	NETWORK INTERFACES	
3.	3.1 Physical Network Interface	
3.	3.2 Additional Protocols	
3.4.	CONFIGURATION	31
3.	4.1 AE Title/Presentation Address Mapping	
3.	4.2 Configuration Parameters for Local AEs	
4.0	MEDIA INTERCHANGE	
4.1.	IMPLEMENTATION MODEL	
4.	1.1 Application Data Flow Diagram	
4.	1.2 Functional Definition of AEs	
4.	1.3 Sequencing of Real World Activities	
4.	1.4 File Meta Information for Implementation Class Version	
4.2.	AE SPECIFICATIONS	
4.	2.1 Media Server AE Specification	
4.3.	AUGMENTED AND PRIVATE APPLICATION PROFILES	
4.4.	MEDIA CONFIGURATION	
5.0	SUPPORT OF CHARACTER SETS	

# HOLOGIC°

### **DICOM Conformance Statement**

6.0	SECURITY	
7.0	ANNEXES	
7.1	IOD CONTENTS	
	7.1.1 Created SOP Instance(s)	
	7.1.2 Usage of Attributes from Received IODs	
	7.1.3 Attribute Mapping	
	7.1.4 Coerced/Modified Attributes	47
7.2	2. DATA DICTIONARY OF PRIVATE ATTRIBUTES	47
7.3	B. CODED TERMINOLOGY AND TEMPLATES	47
7.4	I. GRAYSCALE IMAGE CONSISTENCY	47
7.5	5. STANDARD EXTENDED/SPECIALIZED/PRIVATE SOP CLASSES	47
	7.5.1 Secondary Capture Image Storage SOP Class	47
7.6	8. PRIVATE TRANSFER SYNTAXES	47

# HOLOGIC

**DICOM Conformance Statement** 

### 1.0 Overview

The Hologic Trident RC Specimen Radiography Acquisition Workstation implements the necessary DICOM services to:

- Download work lists from an information system,
- Send acquired Digital Mammography For Processing, Digital Mammography For Presentation and created Secondary Capture images to a networked storage device or removable media,
- Request Storage Commitment from a networked storage device,
- Print to a networked hardcopy device.

Table 1-1 provides an overview of the network services supported by the Trident Acquisition Workstation.

Table 1-1 NETWORK SERVICES				
SOP Classes	User of Service (SCU)	Provider of Service (SCP)		
Transfer				
Digital Mammography X-Ray Image Storage – For Presentation	Yes	No		
Digital Mammography X-Ray Image Storage – For Processing	Yes	No		
Secondary Capture Image Storage	Yes	No		
Print Management				
Basic Grayscale Print Management Meta SOP Class	Yes	No		
Print Job SOP Class	Option	No		
Presentation LUT SOP Class	Option	No		
Workflow Management				
Modality Worklist Information Model – FIND	Option	No		
Storage Commitment Push Model SOP Class	Option	No		

Table 1-2 provides an overview of the Media Storage Application Profiles supported by the Trident Acquisition Workstation.

Table 1-2 MEDIA SERVICES			
Media Storage Application Profile	Write Files (FSC or FSU)	Read Files (FSR)	
General Purpose CD-R	Yes	No	
General Purpose DVD-R	Yes	No	
General Purpose USB 2.0	Yes	No	

### 2.0 Introduction

Hologic, Inc. develops and markets a full line of mammography products including Trident RC Specimen Radiography.

The Trident Acquisition Workstation is a component of Trident RC Specimen Radiography. It provides an interface to the amorphous selenium X-ray detector as an image acquisition device, routing acquired breast specimen images and accompanying information to output devices through DICOM interfaces. The Acquisition Workstation uses a graphical user interface (GUI) with a monitor, keyboard, and pointing device (mouse).

### 2.1. Audience

This document contains the DICOM conformance claim for the Trident Acquisition Workstation. This document is intended to aid in connecting the Acquisition Workstation to other components that make use of the DICOM standard for interconnecting networked imaging devices.

The information within this document applies to Trident AWS Software version 1.0.The reader of this document should be familiar with the DICOM standard and PACS components that utilize the standard.

### 2.2. Remarks

A DICOM conformance statement—the structure and content of which are stipulated by the DICOM standard, is intended to aid in determining the suitability of interconnecting digital imaging devices. References to specific functionality in a conformance statement are not sufficient to guarantee interoperability between components. The following should be considered when evaluating interoperability:

- The Acquisition Workstation conformance statement provides a starting point for ascertaining whether the product can communicate with other systems.
- The only way to know for certain whether the Acquisition Workstation can interoperate with other systems is to perform connectivity testing.
- This document represents a best effort to document the functionality of commercial versions of the Acquisition Workstation and is not a functional specification of any Hologic component or product. Hologic reserves the right to make changes at any time to the functionality of the DICOM components described herein, and is committed to following the evolution of the DICOM standard.

### 2.3. Definitions, Terms and Abbreviations

Amorphous Selenium: Semiconductor material used in the direct capture X-ray detector.

ACR: American College of Radiology

**AE:** Application Entity

AWS: Acquisition Workstation

DICOM: Digital Imaging and Communications in Medicine

**DIMSE:** DICOM Message Service Element

**Direct Capture:** Technique used to convert X-ray energy directly into electrical signals without using intensifying screens or scintillation.

FSC: File-set Creator

FSR: File-set Reader

HIPAA: Health Insurance Portability and Accountability Act

**IOD:** Information Object Definition

**JPEG**: Joint Photographic Experts Group (data compression techniques)

MAN-02381 Revision 001

Hologic, Inc

LUT: Lookup Table MWL: Modality Worklist NEMA: National Electrical Manufacturers Association PACS: Picture Archive and Communications System (image management and long-term storage) PDU: Protocol Data Unit RLE: Run Length Encoding (data compression technique) SCP: Service Class Provider SCU: Service Class User SOP: Service Object Pair TCP/IP: Transmission Control Protocol/Internet Protocol UID: Unique Identifier

### 2.4. References

ACR-NEMA DICOM Standard

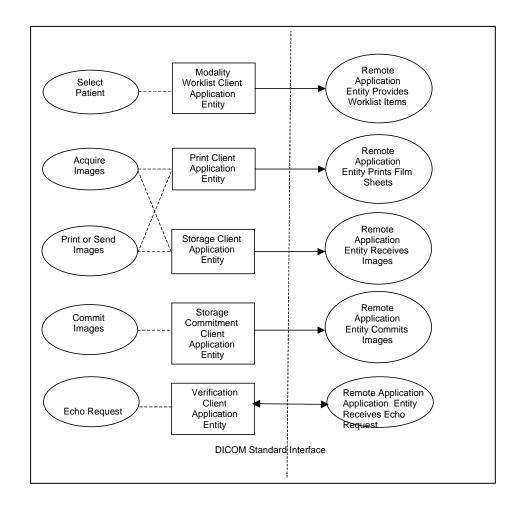
# HOLOGIC®

**DICOM Conformance Statement** 

### 3.0 Networking

### 3.1. Implementation Model

### 3.1.1 Application Data Flow



- The Modality Worklist Client Application Entity requests and receives Worklist information from a remote AE containing patient schedule and procedure information. It is associated with the local real-world activity "Select Patient". "Select Patient" is performed as a result of a user request or can be performed automatically at specific time intervals. The Modality Worklist Client queries a remote AE for worklist items and provides to the user the set of worklist items matching the query request.
- The Print Client Application Entity prints images to film on a remote AE (Printer). It is associated with the local real-world activities "Acquire Images" and "Print or Send Images". When a user performs the "Acquire Images" local real-world activity, remote Print AE destinations will receive images upon closing the patient. "Print or Send Images" can be performed upon a user request for a selected procedure or specific images. This allows the user to automatically print images based on system configurable parameters. When a selected remote AE is a Printer, the Print Client creates a print job within the print queue containing one or more virtual film sheets composed from the acquired or selected images.
- The Storage Client Application Entity sends images to a remote AE. It is associated with the local realworld activities "Acquire Images" and "Print or Send Images". When a user performs the "Acquire

### HOLOGIC DICOM Conformance Statement

Images" local real-world activity, remote AE destinations are selected to receive images as a group upon closing the patient. "Print or Send Images" is performed upon user request for a selected procedure or specific images to be sent to one or more remote AEs. If the remote AE is configured as an archive device with storage commitment enabled, the "Commit Images" local real-world activity is triggered.

• The Verification Application Entity sends an echo request to a remote AE. The Verification Application Entity is available as part of the Trident Service Tool utility.

#### 3.1.2 Functional Definition of AE's

Multiple local Application Entities may be active simultaneously.

#### 3.1.2.1 Functional Definition of Modality Worklist Client Application Entity

The Modality Worklist Client AE attempts to download a worklist from a remote node. If the Modality Worklist Client establishes an Association to a remote AE, it will accept all worklist item responses via the open Association. User interactive and automated query results are displayed and stored in a worklist. The resulting worklist is updated from subsequent automated worklist queries. While receiving the worklist responses, if the configurable limit of items is exceeded, an error is reported to the user. Those items that exceeded the configurable limit are not displayed.

#### 3.1.2.3 Functional Definition of Print Client Application Entity

When an internal request to create a hardcopy of image data is generated, the Print Client AE will become active. The print job is created and resides in the Print Queue. The Print Client then attempts to establish an association with the remote printer. If the printer is operating normally, the film sheets described within the print job will be printed. Changes in printer status (e.g., out of film) are detected and reported to the user. If the printer is not operating normally, the print job will be set to an error state and retried. The retry timer and retry count can be configured for the Print Client. Upon reaching the retry limit, the user is notified and the print job remains in the queue with a status of stopped. The user may view the status of the print job in the Print Queue and restart the job via a job control interface.

When the Print Job SOP Class is configured, a configured print job timeout controls how long Associations remain open waiting for the print job to complete. When the Print Job SOP Class is not used, the established Association remains open until the printer responds to a status request that is sent after print action is requested, or until the Print Client times out waiting for a response.

#### 3.1.2.4 Functional Definition of Storage Client Application Entity

The existence of a store job in the output queue will activate the Storage Client AE. An association request is sent to the destination AE and upon successful negotiation of a Presentation Context the image transfer is started. If the association cannot be opened or the store request fails, the related store job is set to an error state and can be restarted by the user via job control interface. For some error conditions, such as timeouts, the Storage Client will attempt to retry a failed store job automatically. The retry timer and retry count can be configured for the Storage Client. Upon reaching the retry limit, the user is notified and the store job remains in the queue with a status of stopped. The user is notified when a store job does not complete successfully. The user may view the status of store jobs in the output queue.

#### 3.1.2.5 Functional Definition of Storage Commitment Client Application Entity

The existence of a commit job in the output queue will activate the Storage Commitment Client AE. An association request is sent to the destination AE and upon successful negotiation; commitment of the image is requested. The Storage Commitment Client AE waits for commitment confirmation on a separate association. The listening port is always active for commitment confirmation when the Trident application is running.

If the commit request association cannot be opened or the commit request fails, the related commit job is set to an error state and can be restarted by the user via job control interface. For some error conditions, such as timeouts, the Storage Commitment Client will attempt to resend a failed commit job request automatically.

The retry timer and retry count can be configured for the Storage Commitment Client. The user is notified if the remote AE does not accept a commit job request. The user may also view the status of output queues.

#### 3.1.2.8 Functional Definition of Verification Application Entity

The Verification AE is available to the user as a DICOM troubleshooting tool in the Service Tool utility. It is available to test all remote SCP devices.

#### 3.1.3 Sequencing of Real World Activities

A user initiates DICOM storage or print by selecting one or more output devices from a list, acquiring one or more specimen images, and then closing the patient. The images are transmitted to the selected remote AEs when the user closes the patient. When Storage Commitment is enabled, a storage commitment request is sent for each image that is stored successfully. The user may also initiate DICOM storage or print separate from the image acquisition procedure by selecting one or more images from the currently open patient and selecting a destination.

In cases where error(s) occur during transmission, the affected job(s) will be retried if the error condition is temporary—otherwise it will be stopped. The user is always notified when an error occurs. The user may be able to cancel the job or restart the job if desired (depending on the error condition).

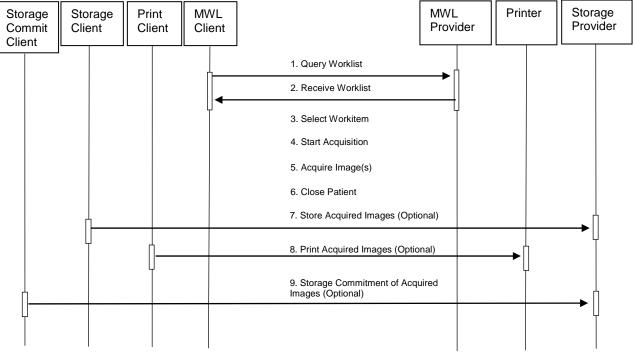


Figure 3.1-1: Image Acquisition Sequence Diagram

# HOLOGIC® DICOM Conformance Statement

### 3.2. AE Specifications

#### 3.2.1 Modality Worklist Client AE

#### 3.2.1.1 SOP Classes

This Application Entity provides Standard Conformance to the following SOP Class:

Table 3.2.1-1

SOP CLASS FOR MODALITY WORKLIST CLIENT AE				
SOP Class Name SOP Class UID SCU SO				
Modality Worklist Information Model - FIND	1.2.840.10008.5.1.4.31	Yes	No	

#### 3.2.1.2 Association Policies

#### 3.2.1.2.1 General

The DICOM standard Application context shall be specified.

 Table 3.2.1-2

 DICOM APPLICATION CONTEXT

 Application Context Name
 1.2.840.10008.3.1.1.1

#### 3.2.1.2.2 Number of Associations

One association is initiated at a time for the Modality Worklist Client AE.

#### 3.2.1.2.3 Asynchronous Nature

The Acquisition Workstation does not support asynchronous operations (multiple outstanding transactions over a single Association).

#### 3.2.1.2.4 Implementation Identifying Information

Table 3.2.1-3				
DIC	OM IMPLEMENTATION CLASS AND VER	SION FOR MODALITY WORKLIST CLIE	ENT	
	Implementation Class UID	1.2.840.114089.1.0.0.3.3.12		
	Implementation Version Name	DCF 3.3.12c		

#### 3.2.1.3 Association Initiation Policy

#### 3.2.1.3.1 Select Patient

#### 3.2.1.3.1.1 Description and Sequencing of Activities

The Select Patient request for a Modality Worklist update is initiated by user interaction, or automatically at defined periods (polling). When the user initiates Select Patient, the user enters data to be used as search criteria, and the data entered by the user are used as matching keys in the query. The search criteria (query keys) and return key attributes for user-entered queries and automatic updates are site configurable.

When an internal request for Modality Worklist update is received, the Modality Worklist Client attempts to establish an association with the configured remote AE. When the association is established a C-FIND request is made to retrieve a worklist using the defined matching and return keys. The Modality Worklist Client waits for C-FIND responses to be returned. The established association remains active until a C-FIND response from the remote AE indicates the end of worklist items or until a configurable timeout period expires. The Modality Worklist Client limits the number of stored worklist responses to a configurable maximum. If the maximum is exceeded during an interactive query, the user is notified that the maximum number of responses was exceeded. For an automatic query, an alarm is posted. In either case, when the maximum is exceeded none of the responses received after the maximum is exceeded are displayed or stored.

# HOLOG **DICOM Conformance Statement**

The activity of the Modality Worklist Client is transparent to the user. The Modality Worklist Client queries the remote AE using the C-FIND operation and displays the returned worklist items. The user selects a worklist item to begin an exam. The Acquisition Workstation incorporates information from the selected worklist item into the acquired image object. The quality of the information returned in worklist items directly impacts the efficiency of the user. When the remote AE returns insufficient information or is off-line, the Acquisition Workstation requires the user to manually enter information used to identify the patient and procedure.

#### 3.2.1.3.1.2 Proposed Presentation Contexts

The Modality Worklist Client attempts to establish associations using the following presentation contexts:

	PROPOSED PRESENTATION CONTEXTS FOR SELECT PATIENT				
	Presentation Context Table				
Abstr	act Syntax	Transfe	er Syntax	Role	Extended
Name	UID	Name List	UID List		Negotiation
Modality Worklist Information Model - FIND	1.2.840.10008.5.1.4.31	Implicit VR, Little Endian	1.2.840.10008.1.2	SCU	None

Table 2.2.1.1

#### 3.2.1.3.1.3 SOP Specific Conformance for Modality Worklist

The behavior of the Acquisition Workstation when encountering status codes in a Modality Worklist C-FIND response is summarized in the Table below. If the Acquisition Workstation receives a SCP response status other than "Success" or "Pending", the user is notified.

	DICOM COMMAND RESPONSE STATUS HANDLING BEHAVIOR			
Service Status	Further Meaning	Error Code	Behavior	
Success	Matching is complete	0000	The SCP has completed the matches. Worklist items are available for display. However, if more than the configured maximum number of responses were received, the AWS aborts the association and posts an error message to the user.	
Pending	Matches are continuing	FF00	AWS continues the association with the Worklist Provider.	
	Matches are continuing-Warning	FF01	AWS continues the association with the Worklist Provider.	
Failure	Refused: Out of resources	A700	AWS Aborts association. Error message to user indicates "Dimse Exception: Out of resources"	
	Identifier does not match SOP Class	A900	AWS Aborts association. Error message to user indicates "Dimse Exception: Data set does not match (error)"	
	Unable to process	Сххх	AWS Aborts association. Error message to user indicates "Dimse Exception: Cannot understand"	

Table 3.2.1-5
DICOM COMMAND RESPONSE STATUS HANDLING BEHAVIOR

The behavior of the Acquisition Workstation during communication failure is summarized in the Table below.

DICOM COMMAND COMMUNICATION FAILURE BEHAVIOR			
Exception Behavior			
Timeout	The Association is aborted and an error message is posted to the user.		
Association aborted by SCP	The responses received prior to the association being aborted are displayed. The error message "remote AE aborted association" is posted to the user.		

Table 3.2.1-6

MAN-02381 Revision 001

### Trident 1.0

# HOLOGIC®

### **DICOM Conformance Statement**

The Modality Worklist Client is designed to function using a configurable query strategy. The query strategy defines:

- Query method (on-demand, polling, or both)
- Matching keys used
- Return keys requested
- Timeout parameters
- User displayed attributes

For user interactive queries Modality Worklist Client supports any combination of the following matching key attributes as a default:

Table 3.2.1-7

MWL SOP Class: Supported Matching Keys – User Interactive Queries				
Matching Key Attribute	Tag	Matching Type		
Patient's Name	(0010,0010)	Wild Card Matching		
Patient ID	(0010,0020)	Single Value Matching		
Accession Number	(0008,0050)	Single Value Matching		
Requested Procedure ID	(0040,1001)	Single Value Matching		
Scheduled Procedure Step Start Date	(0040,0002)	Range Matching		

Note: The Acquisition Workstation supports all Matching Keys as specified in DICOM PS 3.4, Table K.6-1.

For automated queries the Modality Worklist Client supports any combination of the following matching key attributes:

Table 3.2.1-8 MWL SOP Class: Supported Matching Keys – Automated Queries			
Matching Key Attribute Tag Matching Type			
Modality	(0008,0060)	Single Value Matching (default "MG")	
Scheduled Procedure Step Start Date	(0040,0002)	Range Matching	
Scheduled Station Name	(0040,0010)	Single Value Matching (Configurable Text)	
Scheduled Station AE Title	(0040,0001)	Single Value Matching (Configurable Text)	

The Modality Worklist Client can be configured to request any combination of return key attributes. Table 3.2.1-9 contains the default list of attributes that may be requested. Unexpected attributes returned in a C-FIND response are ignored. Requested return key attributes that are not supported by the Modality Worklist SCP are set to have no value.

Table 3.2.1-9 Modality Worklist SOP Class: Requested Return Key Attributes

Modality Worklist SOP Class: Requested Return Rey Attributes		
Module/Attribute	Tag	
Scheduled Procedure Step		
Scheduled Procedure Step Sequence	(0040,0100)	
>Scheduled Station AE Title	(0040,0001)	
>Scheduled Procedure Step Start Date	(0040,0002)	
>Scheduled Procedure Step Start Time	(0040,0003)	
>Modality	(0008,0060)	
>Scheduled Performing Physician's Name	(0040,0006)	
>Scheduled Procedure Step Description	(0040,0007)	
>Scheduled Station Name	(0040,0010)	
>Scheduled Procedure Step Location	(0040,0011)	
>Scheduled Protocol Code Sequence	(0040,0008)	
>>Code Value	(0008,0100)	
>>Coding Scheme Designator	(0008,0102)	

MAN-02381 Revision 001

Module/Attribute	Tag
>>Code Meaning	(0008,0104)
>Scheduled Procedure Step ID	(0040,0009)
Requested Procedure	
Requested Procedure ID	(0040,1001)
Reason for Requested Procedure Code Sequence	(0040,100A)
>Code Value	(0008,0100)
>Coding Scheme Designator	(0008,0102)
>Code Meaning	(0008,0104)
Requested Procedure Description	(0032,1060)
Requested Procedure Code Sequence	(0032,1064)
>Code Value	(0008,0100)
>Coding Scheme Designator	(0008,0102)
>Code Meaning	(0008,0104)
Study Instance UID	(0020,000D)
Referenced Study Sequence	(0008,1110)
>Referenced SOP Class UID	(0008,1150)
>Referenced SOP Instance UID	(0008,1155)
Imaging Service Request	
Accession Number	(0008,0050)
Requesting Physician	(0032,1032)
Referring Physician's Name	(0008,0090)
Visit Identification	
Admission ID	(0038,0010)
Visit Status	
Current Patient Location	(0038,0300)
Patient Identification	
Patient's Name	(0010,0010)
Patient ID	(0010,0020)
Issuer of Patient ID	(0010,0021)
Other Patient IDs	(0010,1000)
Patient Demographic	• • •
Patient's Birth Date	(0010,0030)
Patient's Sex	(0010,0040)
Patient's Age	(0010,1010)
Patient's Address	(0010,1040)
Patient Comments	(0010,4000)
Standard Extended	
Study Description	(0008,1030)
Procedure Code Sequence	(0008,1032)
>Code Value	(0008,0100)
>Coding Scheme Designator	(0008,0102)
>Code Meaning	(0008,0104)
Study ID	(0020,0010)

By default the attribute used to select the configured study code and configured procedure for a given modality worklist item is:

- Requested Procedure Code Sequence (0032,1064)
  - >Code Value (0008,0100)

The Acquisition Workstation may be configured to use an alternate attribute for the study code. The alternative attributes are:

• Requested Procedure Code Sequence (0032,1064)

>Code Value (0008,0100)

# HOLOGIC°

## DICOM Conformance Statement

>Code Meaning (0008,0104)

- Scheduled Procedure Step Sequence (0040,0100)
  - >Scheduled Procedure Step Description (0040,0007)
  - >Scheduled Procedure Step ID (0040,0009)
  - >Scheduled Protocol Code Sequence (0040,0008)
  - >>Code Value (0008,0100)
  - >>Code Meaning (0008,0104)
- Study Description (0008,1030)

When the configured study code attribute is missing from a returned modality worklist item or the value does not match a code in the procedure database, the user is prompted to select a procedure manually.

See Section 7.1.3 for the mapping of worklist item return key attributes to acquired image attributes.

#### 3.2.1.4 Association Acceptance Policy

The Modality Worklist Client AE does not accept associations.

#### 3.2.2 Print Client AE

#### 3.2.2.1 SOP Classes

This Application Entity provides Standard Conformance to the following SOP Classes:

SOP CLASSES FOR PRINT CLIENT AE			
SOP Class Name SOP Class UID SCU SCP			
Basic Grayscale Print Management Meta	1.2.840.10008.5.1.1.9	Yes	No
Print Job SOP Class	1.2.840.10008.5.1.1.14	Yes	No
Presentation LUT SOP Class	1.2.840.10008.5.1.1.23	Yes	No

#### Table 3.2.2-1 SOP CLASSES FOR PRINT CLIENT AE

#### 3.2.3.2 Association Policies

#### 3.2.2.2.1 General

The DICOM standard Application context shall be specified.

Table 3.2.2-2		
DICOM APPLICATION CONTEXT		
Application Context Name 1.2.840.10008.3.1.1.1		

#### 3.2.2.2.2 Number of Associations

One association is initiated at a time for the Print Client AE.

#### 3.2.2.3 Asynchronous Nature

The Acquisition Workstation does not support asynchronous operations (multiple outstanding transactions over a single Association).

#### 3.2.2.2.4 Implementation Identifying Information

Table 3.2.2-3		
DICOM IMPLEMENTATION CLASS AND VERSION FOR PRINT CLIENT		
Implementation Class UID 1.2.840.114089.1.0.0.3.3.12		
Implementation Version Name	DCF 3.3.12c	

MAN-02381 Revision 001

35 Crosby Drive, Bedford, MA 01730-1401 (781) 999-7300 ©2011 Hologic, Inc. The information contained in this document is proprietary. Unauthorized distribution is strictly prohibited.

#### 3.2.2.3 Association Initiation Policy

#### 3.2.2.3.1 Acquire Images / Print or Send Images

#### 3.2.2.3.1.1 Description and Sequencing of Activities

The Print Client attempts to establish an association with a remote print AE when an internal request to print one or more images is received. When the Print Job SOP Class is configured, the print job timeout controls how long associations remain open waiting for the print job to complete. When the Print Job SOP Class is not used, the association remains open until the remote print AE responds to a status request that is sent after print action is requested, or until the Print Client times out waiting for a response. The Presentation LUT SOP Class is an option that can be enabled on a per printer basis.

For requested image(s) to be printed the Print Client requests the establishment of an association with a Remote Print AE using the Basic Grayscale Print Management Meta SOP Class. If so configured the Print Client negotiates the optional Print Job SOP class and/or Presentation LUT SOP Class.

Once an association is established the Print Client sends print jobs to the remote print AE. Each print job consists of the following steps:

 The Print Client sends the remote print AE an N-GET request for the Printer SOP Class to determine the status of the printer. The Print Client records the status and continues. The Print Client sends an N-CREATE request to the remote print AE to create a film session. After receiving a successful N-CREATE response, the Print Client then sends an N-CREATE request to the remote print AE to create a film box containing a single image box. The remote print AE creates the film session, film box, and image box. The Presentation LUT SOP Class is an option that can be enabled on a per printer basis.

Note: When configured, the Presentation LUT SOP Class is negotiated upon a receiving a successful Film Session N-CREATE response.

- The Print Client sends the remote print AE an N-SET request to update the image box with the image pixel data and other information needed for the image to be printed as part of a film box.
- Once the image has been transferred, the Print Client sends the remote print AE an N-ACTION request for the film box. This triggers the remote print AE to print the film. Note that the Print Client does not request N-ACTION at the film session level.
- When the Print Job SOP Class is negotiated the Print Client polls the remote print AE by sending alternate N-GET requests for the Print Job and Printer SOP Classes at pre-configured intervals until an execution status of either "FAILURE" or "DONE" is received in an N-GET response or N-EVENT-REPORT request, or until the configured job timeout period expires.
- When the Print Job SOP Class is not used, the Print Client sends one N-GET request for the Printer SOP Class after the N-ACTION response is received. The association remains open until the N-GET response or a N-EVENT-REPORT request is received, or until the Print Client times out waiting for the N-GET response.
- Before closing the association under any circumstance, the Print Client sends an N-DELETE request for the film box and then for the film session.
- An alarm is posted to the user when a printer warning or failure status message is received from the remote print AE.

#### 3.2.2.3.1.2 Proposed Presentation Contexts

The Print Client attempts to establish associations using the following presentation contexts:

Presentation Context Table					
Abstract Syntax		Transfer Syntax		Role	Extended
Name	UID	Name List	UID List		Negotiation
Pagia Cravagala		Implicit VR, Little Endian	1.2.840.10008.1.2	SCU	None
Basic Grayscale Print Management Meta	1.2.840.10008.5.1.9	Explicit VR, Little Endian	1.2.840.10008.1.2.1		
		Explicit VR, Big Endian	1.2.840.10008.1.2.2		
		Implicit VR, Little Endian	1.2.840.10008.1.2	SCU	None
Print Job SOP Class 1.2.840.10008.5.1.14	1.2.840.10008.5.1.14	Explicit VR, Little Endian	1.2.840.10008.1.2.1		
	Explicit VR, Big Endian	1.2.840.10008.1.2.2			
		Implicit VR, Little Endian	1.2.840.10008.1.2	SCU	None
Presentation LUT SOP Class 1.2.8	1.2.840.10008.5.1.1.23	Explicit VR, Little Endian	1.2.840.10008.1.2.1		
		Explicit VR, Big Endian	1.2.840.10008.1.2.2		

Table 3.2.2-4	
PROPOSED PRESENTATION CONTEXTS FOR ACQUIRE IMAGES	
Presentation Context Table	

#### 3.2.2.3.1.3 SOP Specific Conformance for Print Client

The general behavior of the Print Client AE during communication failure is summarized in the Table below. This behavior is common to all SOP Classes supported by the Print Client AE. Depending on the type of failure, and retry configuration, the print job may be retried several times before reporting an error to the user.

Table 3.2.2-5 DICOM COMMAND COMMUNICATION FAILURE BEHAVIOR	
Exception Behavior	
Timeout	The Association is aborted and an error message is posted to the user: "Print job was not completed in the allotted time, or timeout waiting for response. Status of print job is unknown."
Association aborted by SCP	An error message is posted to the user: "Cannot open socket to specified host/port, a network error has occurred, or received abort from remote system."

The Print Client supports various printer types that may expect different values for the film session, film box, and image box attributes. These attribute values are defined within model files for each specific printer. This section describes the DIMSE services and the attributes supported for various remote print AEs and includes the particular attributes that may be configured per printer type.

#### 3.2.2.3.1.3.1 Specific Conformance to Basic Film Session SOP Class

Table	3.2.2-6
rabic	0.2.2 0

Basic Film Session SOP Cl	ass: Supported DIMSE operations

Name	Description
N-CREATE	Creates the film session
N-DELETE	Deletes the film session

MAN-02381 Revision 001

Basic Film Session SOP Class: Supported Attributes				
Attribute Name	Tag	Supported Values	Default Value	
Number Of Copies	(2000,0010)	1-10	1	
Print Priority	(2000,0020)	HIGH, MED, LOW	HIGH	
Medium Type	(2000,0030)	BLUE FILM CLEAR FILM DR BLUE FILM MAMMO BLUE FILM MAMMO CLEAR FILM	Configurable	
Film Destination	(2000,0040)	(Configurable)	(Configurable)	
Film Session Label	(2000,0050)	64 characters max.	HOLOGIC TRIDENT	

Table 3.2.2-7 asic Film Session SOP Class: Supported Attributes

The behavior of Print Client AE when encountering status codes in a N-CREATE or N-DELETE response is summarized in the Table below.

Table 3.2.2-8

FILM SESSION SOP CLASS RESPONSE STATUS HANDLING BEHAVIOR					
Service Status	Further Meaning	Error Code	Behavior		
Success	Success	0000	The SCP has completed the operation successfully. Proceed to next step.		
Warning	Memory allocation	B600	Proceed to next step.		
Failure	Any	Any	AWS Aborts association. Error message to user indicates "A DICOM DIMSE error was returned in a response." Specific status information is logged.		

# 3.2.3.3.1.3.2 Specific Conformance to Basic Film Box SOP Class

Name	Description	
Basic Film Box SOP Class: Supported DIMSE operations		
Table 3.2.2-9		

Name	Description
N-CREATE	Creates the film box
N-DELETE	Deletes the film box
N-ACTION	Prints the film box

Basic Film Box SOP Class: Supported Attributes	;

Attribute Name	Tag	Supported Values	Default Value	
Image Display Format	(2010,0010)	STANDARD\1,1	STANDARD\1,1	
Film Orientation	(2010,0040)	PORTRAIT	PORTRAIT	
Film Size ID	(2010,0050)	8INX10IN 10INX12IN 10INX14IN 11INX14IN 11INX17IN 14INX17IN 14INX17IN (Configurable per printer)	Configured per each printer's requirements with image matrix size, or set to calculate automatically for true size printing.	
Magnification Type	(2010,0060)	REPLICATE BILINEAR CUBIC NONE (Configurable per printer)	CUBIC	

MAN-02381 Revision 001

35 Crosby Drive, Bedford, MA 01730-1401 (781) 999-7300  $\ensuremath{\textcircled{O}}$  @2011 Hologic, Inc. The information contained in this document is proprietary. Unauthorized distribution is strictly prohibited.

Attribute Name	Tag	Supported Values	Default Value
Smoothing Type	(2010,0080)	(Configurable)	Configured per printer, only if Magnification Type = CUBIC.
Border Density	(2010,0100)	BLACK WHITE	Configured per printer.
Empty Image Density	(2010,0110)	BLACK WHITE	Configured per printer.
Min Density	(2010,0120)	numeric, OD x 100 (Configurable per printer)	20
Max Density	(2010,0130)	numeric, OD x 100 (Configurable per printer)	360
Trim	(2010,0140)	YES NO (Configurable per printer)	NO
Configuration Information	(2010,0150)	Cxxx, where xxx = Code Value obtained from printer vendors	Configured per printer.
Illumination	(2010,015E)	0-65535 (Configurable per printer)	5000 (U.S.) 4000 (Europe) Used with Presentation LUT
Reflected Ambient Light	(2010,1060)	0-65535 (Configurable per printer)	10 (U.S.) 1 (Europe) Used with Presentation LUT
Requested Resolution ID	(2020,0050)	STANDARD HIGH (Configurable per printer)	Omit attribute
Referenced Film Session Sequence	(2010,0500)		
>Referenced SOP Class UID	(0008,1150)		1.2.840.10008.5.1.1.1
>Referenced SOP Instance UID	(0008,1155)		Returned by SCP in the Basic Film Session N-CREATE-RSP
Referenced Image Box Sequence	(2010,0510)		Returned by SCP
Referenced Presentation LUT Sequence	(2050,0500)	Sent only when Presentation LUT is successfully negotiated	Returned by SCP only when Presentation LUT is successfully negotiated
>Referenced SOP Class UID	(0008,1150)		1.2.840.10008.5.1.1.23
>Referenced SOP Instance UID	(0008,1155)		Returned by SCP in the Basic Film Box N-CREATE-RSP

The behavior of Print Client AE when encountering status codes in a N-CREATE, N-ACTION, or N-DELETE response is summarized in the Table below.

 Table 3.2.2-11

 FILM BOX SOP CLASS RESPONSE STATUS HANDLING BEHAVIOR

Service Status	Further Meaning	Error Code	Behavior
Success	Success	0000	The SCP has completed the operation successfully. Proceed to next step.
Failure	Existing Film Box	C616	Proceed to next step.
Warning or Failure	Any	Any	AWS Aborts association. Error message to user indicates "A DICOM DIMSE error was returned in a response." Specific status information is logged.

#### 3.2.2.3.1.3.3 Specific Conformance to Basic Image Box SOP Class

	Table 3.2.2-12
Basic Image Bo	ox SOP Class: Supported DIMSE Operations
Mana	Decerimtica

Name	Description
N-SET	Updates an image box in a previously created film box.

	Tal	ble 3.2.2-13
Basic	Image Box SO	P Class: Supported Attributes

Attribute Name	Tag	Supported Values	Default Value
Image Box Position	(2020,0010)	1	1
Polarity	(2020,0020)	NORMAL	NORMAL
Basic Grayscale Image Sequence	(2020,0110)		
> Samples Per Pixel	(0028,0002)	1	1
> Photometric Interpretation	(0028,0004)	MONOCHROME2	MONOCHROME2
> Rows	(0028,0010)	Calculated automatically	Calculated automatically
> Columns	(0028,0011)	Calculated automatically	Calculated automatically
> Pixel Aspect Ratio	(0028,0034)	180\180	180\180
> Bits Allocated	(0028,0100)	16	16
> Bits Stored	(0028,0101)	12	12
> High Bit	(0028,0102)	11	11
> Pixel Representation	(0028,0103)	0000H	0000H
> Pixel Data	(7FE0,0010)		
Magnification Type	(2010,0060)	REPLICATE BILINEAR CUBIC NONE (Configurable per printer)	CUBIC
Smoothing Type	(2010,0080)	(Configurable)	Configured per printer, only if Magnification Type = CUBIC.
Configuration Information	(2010,0150)	Cxxx, where xxx = Code Value obtained from printer vendors	Configured per printer.
Requested Image Size	(2020,0030)	Calculated automatically	Indicates required row size (true size) in mm.

The behavior of Print Client AE when encountering status codes in an N-SET response is summarized in the Table below:

 Table 3.2.2-14

 IMAGE BOX SOP CLASS N-SET RESPONSE STATUS HANDLING BEHAVIOR

Service Status	Further Meaning	Error Code	Behavior
Success	Success	0000	The SCP has completed the operation successfully. Proceed to next step.
Failure	Any	Any	AWS Aborts association. Error message to user indicates "A DICOM DIMSE error was returned in a response." Specific status information is logged.

#### 3.2.2.3.1.3.4 Specific Conformance to Printer SOP Class

Table 3.2.2-15

Printer SOP Class: Supported DIMSE operations

Name	Description
N-EVENT-REPORT	Receives status notification.

MAN-02381 Revision 001

35 Crosby Drive, Bedford, MA 01730-1401 (781) 999-7300 ©2011 Hologic, Inc. The information contained in this document is proprietary. Unauthorized distribution is strictly prohibited.

Name	Description
N-GET	Retrieves an instance of a physical printer.

The Print Client displays descriptive text corresponding to Printer Status Info (2110,0020) attribute values received from a remote print AE using the N-GET operation, or received via N-EVENT-REPORT. The displayed text is based on DICOM Part 3, C.13.9.1. When the remote print AE sends a Printer Status Info value that is not recognized, the Print Client displays the Printer Status Info value directly.

The behavior of Print Client AE when encountering status codes in a N-GET response is summarized in the Table below:

#### PRINTER SOP CLASS N-GET RESPONSE STATUS HANDLING BEHAVIOR

Service Status	Further Meaning	Error Code	Behavior
Success	Success	0000	The SCP has completed the operation successfully. Proceed to next step.
Failure	Any	Any	AWS Aborts association. Error message to user indicates "A DICOM DIMSE error was returned in a response." Specific status information is logged.

#### 3.2.2.3.1.3.5 Specific Conformance to Presentation LUT SOP Class

	Table 3.2.2-17				
	Presentation LUT SOP Class: Supported DIMSE operations				
Name Description		Description			
N-CREATE		Creates a Presentation LUT to be referenced by a film box			

Table	3.2.2-18
rubic	0.2.2 10

Presentation LUT SOP Class: Supported Attributes

Attribute Name	Tag	Supported Values	Default Value
Presentation LUT Shape	(2050,0020)	IDENTITY LIN OD	Configurable per printer

The behavior of the Print SCU when encountering status codes in the N-CREATE response is summarized in the Table below:

Table 3.2.2-19

#### PRESENTATION LUT SOP CLASS N-CREATE RESPONSE STATUS HANDLING BEHAVIOR

Service Status	Further Meaning	Error Code	Behavior
Success	Success	0000	The SCP has completed the operation successfully. Proceed to next step.
Failure	Any	Any	AWS Aborts association. Error message to user indicates "A DICOM DIMSE error was returned in a response." Specific status information is logged.

#### 3.2.2.3.1.3.6 Specific Conformance to Print Job SOP Class

	Table 3.2.2-2	0	
Print Job SO	P Class: Supported	d DIMSE	operations

Name	Description
N-EVENT-REPORT	Receives status notification.
N-GET	Retrieves an instance of an existing print job.

The Print Client displays descriptive text corresponding to Execution Status Info (2100,0030) attribute values received from a remote print AE using the N-GET operation, or received via N-EVENT-REPORT. The

MAN-02381 Revision 001

# displayed text is based on DICOM Part 3, C.13.9.1. When the remote print AE sends an Execution Status Info value that is not recognized, the Print Client displays the Execution Status Info value directly.

The behavior of Print Client AE when encountering status codes in a N-GET response is summarized in the Table below:

PRINT JOB SOP CLASS N-GET RESPONSE STATUS HANDLING BEHAVIOR				
Service Status	Further Meaning	Error Code	Behavior	
Success	Success	0000	The SCP has completed the operation successfully. Proceed to next step.	
Failure	Any	Any	AWS Aborts association. Error message to user indicates "A DICOM DIMSE error was returned in a response." Specific status information is logged.	

### Table 3.2.2-21

#### 3.2.2.4 Association Acceptance Policy

The Print Client AE does not accept associations.

#### 3.2.3 Storage Client AE

#### 3.2.3.1 SOP Classes

This Application Entity provides Standard Conformance to the following SOP Classes:

 Table 3.2.3-1

 SOP CLASSES FOR STORAGE CLIENT AE

SOP Class Name	SOP Class UID	SCU	SCP	
Digital Mammography X-Ray Image Storage – For Presentation	1.2.840.10008.5.1.4.1.1.1.2	Yes	No	
Digital Mammography X-Ray Image Storage – For Processing	1.2.840.10008.5.1.4.1.1.1.2.1	Yes	No	
Secondary Capture Image Storage	1.2.840.10008.5.1.4.1.1.7	Yes	No	

#### 3.2.3.2 Association Policies

#### 3.2.3.2.1 General

The DICOM standard Application context shall be specified.

Table 3.2.3-2		
DICOM APPLICATION CONTEXT		
Application Context Name	1.2.840.10008.3.1.1.1	

#### 3.2.4.2.2 Number of Associations

Up to three associations are initiated at a time for the Storage Client AE.

#### 3.2.4.2.3 Asynchronous Nature

The Acquisition Workstation does not support asynchronous operations (multiple outstanding transactions over a single Association).

#### 3.2.3.2.4 Implementation Identifying Information

Table 3.2.3-3			
DICOM IMPLEMENTATION CLASS AN	D VERSION FOR STORAGE CLIENT		
Implementation Class UID	1.2.840.114089.1.0.0.3.3.12		
Implementation Version Name	DCF 3.3.12c		

MAN-02381 Revision 001

#### 3.2.3.3 Association Initiation Policy

#### 3.2.3.3.1 Acquire Images / Print or Send Images

#### 3.2.3.3.1.1 Description and Sequencing of Activities

When the user closes a patient an internal request to transmit all of the newly acquired image data to preselected remote storage AEs is generated. The Storage Client then attempts to establish an association with each remote storage AE and transmits the newly acquired images. The Storage Client releases each association after receiving a response from the remote storage AE. It is configurable per remote storage AE whether to send only one object or multiple objects within a single association.

When a storage request is generated to transmit images from the Acquisition Workstation, the Storage Client establishes an association with a remote storage AE, requesting the Digital Mammography X-Ray Image Storage (For Processing) SOP Class, the Digital Mammography X-Ray Image Storage (For Presentation) SOP Class and/or the Secondary Capture Image Storage SOP Class. The output formats are configured per remote storage AE. After the association is established a C-STORE request is made to transfer an image object to the remote storage AE. The Storage Client waits for a C-STORE response to be received before sending the next C-STORE request or releasing the association (depending on configuration).

#### 3.2.3.3.1.2 Proposed Presentation Contexts

The Storage Client attempts to establish associations using the following presentation contexts:

Presentation Context Table					
Abs	Abstract Syntax		ier Syntax	Role	Extended
Name	UID	Name List	UID List		Negotiation
		Implicit VR, Little Endian	1.2.840.10008.1.2		
		Explicit VR, Little Endian	1.2.840.10008.1.2.1		
Digital		Explicit VR, Big Endian	1.2.840.10008.1.2.2		
Mammography X- Ray Image Storage – For Presentation	1.2.840.10008.5.1.4.1.1.1.2	JPEG Lossless, Non- Hierarchical, First-Order Prediction (Process 14 [Selection Value 1])	1.2.840.10008.1.2.4. 70	SCU	None
Digital		Implicit VR, Little Endian	1.2.840.10008.1.2		
Mammography X- Ray Image Storage 1	Explicit VR, Little Endian	1.2.840.10008.1.2.1	SCU	None	
– For Processing		Explicit VR, Big Endian	1.2.840.10008.1.2.2		

Table 3.2.3-4		
PROPOSED PRESENTATION CONTEXTS FOR ACQUIRE AND PRINT OR SEND IMAGES		

Presentation Context Table					
Abs	tract Syntax	Transt	fer Syntax	Role	Extended
Name	UID	Name List	UID List		Negotiation
		JPEG Lossless, Non- Hierarchical, First-Order Prediction (Process 14 [Selection Value 1])	1.2.840.10008.1.2.4. 70		
	Implicit VR, Little Endian Explicit VR, Little Endian	1.2.840.10008.1.21.2.840.10008.1.2.1			
		Explicit VR, Big Endian	1.2.840.10008.1.2.2		
Secondary Capture Image Storage 1.2.840.10008.5.1.4.1.1.7	JPEG Lossless, Non- Hierarchical, First-Order Prediction (Process 14 [Selection Value 1])	1.2.840.10008.1.2.4. 70	SCU	None	

#### 3.2.3.3.1.3 SOP Specific Conformance for Storage

The behavior of the Acquisition Workstation when encountering status codes in a C-STORE response is summarized in the Table below.

	7	Table 3.2.3-5
STORAGE C-STO	RE RESP	ONSE STATUS HANDLING BEHAVIOR

Service Status	Further Meaning	Error Code	Behavior
Success	Success	0000	The SCP has successfully stored the SOP Instance. Proceed to next step.
Warning	Coercion of Data Elements	B000	AWS aborts association. Error message to user indicates "A DICOM DIMSE error was returned in a response: Data element coercion"
	Data set does not match SOP Class	B007	AWS aborts association. Error message to user indicates "A DICOM DIMSE error was returned in a response: Data set does not match (warning)"
	Elements discarded	B006	AWS aborts association. Error message to user indicates "A DICOM DIMSE error was returned in a response: Elements discarded"
	Attribute list error	0107	AWS aborts association. Error message to user indicates "A DICOM DIMSE error was returned in a response: Unrecognized attribute"
Failure	Refused: Out of resources	A7xx	Upon receiving the initial error code, the AWS aborts the association. The AWS will then begin a retry strategy. When the retry strategy fails an error message to user indicates "A DICOM DIMSE error was returned in a response: Out of resources"
	Data set does not match SOP Class	A9xx	AWS aborts association. Error message to user indicates "A DICOM DIMSE error was returned in a response: Data set does not match (error)"

Service Status	Further Meaning	Error Code	Behavior
	Cannot understand	Сххх	AWS aborts association. Error message to user indicates "A DICOM DIMSE error was returned in a response: Cannot understand"
	Class instance conflict	0119	AWS aborts association. Error message to user indicates "A DICOM DIMSE error was returned in a response: Class instance conflict"

The behavior of the Acquisition Workstation during communication failure is summarized in the Table below. Depending on the type of failure, and retry configuration, the send job may be retried several times before reporting an error to the user.

Table 3.2.3-6 STORAGE COMMUNICATION FAILURE BEHAVIOR

Exception	Behavior
Timeout	The Association is aborted and an error message is posted to the user: "Timeout waiting for response."
Association aborted by SCP	The error message "Unable to connect to destination host/port" is posted to the user.

Instance UIDs are globally unique for all SOP instances generated by the Acquisition Workstation. The UID root is "1.2.840.113681."

- The Acquisition Workstation populates all Type 1 attributes with valid data and always sends them to the Remote Storage AE.
- The Acquisition Workstation sends all Type 2 attributes and populates them if valid source data are available.
- When configured the Acquisition Workstation sends Type 3 (optional), standard extended, and private attributes to the Remote Storage AE and populates them if valid source data are available.

#### 3.2.3.4 Association Acceptance Policy

The Storage Client AE does not accept associations.

#### 3.2.4 Storage Commitment Client AE

#### 3.2.4.1 SOP Class

This Application Entity provides Standard Conformance to the following SOP Class:

Table 3.2.4-1 SOP CLASS FOR STORAGE COMMITMENT CLIENT AE			
SOP Class Name SOP Class UID			SCP
Storage Commitment Push Model	1.2.840.10008.1.20.1	Yes	No

#### 3.2.4.2 Association Policies

#### 3.2.4.2.1 General

The DICOM standard Application context shall be specified.

 Table 3.2.4-2

 DICOM APPLICATION CONTEXT

 Application Context Name
 1.2.840.10008.3.1.1.1

35 Crosby Drive, Bedford, MA 01730-1401 (781) 999-7300 ©2011 Hologic, Inc. The information contained in this document is proprietary. Unauthorized distribution is strictly prohibited.

# HOLOGIC°

## DICOM Conformance Statement

#### 3.2.4.2.2 Number of Associations

One association is initiated at a time for the Storage Commitment Client AE.

#### 3.2.4.2.3 Asynchronous Nature

The Acquisition Workstation does not support asynchronous operations (multiple outstanding transactions over a single Association).

#### 3.2.4.2.4 Implementation Identifying Information

	Table	93.2.4-3	
DICO	OM IMPLEMENTATION CLASS AND VEI	RSION FOR STORAGE COMMITMENT CLI	ENT
	Implementation Class UID	1.2.840.114089.1.0.0.3.3.12	
	Implementation Version Name	DCF 3.3.12c	

#### 3.2.4.3 Association Initiation Policy

#### 3.2.4.3.1 Commit Images

#### 3.2.4.3.1.1 Description and Sequencing of Activities

When the Storage Commitment Client is configured it attempts to establish an association with a remote storage commitment AE after the Storage Client receives successful C-STORE responses for one or more images. When an association is established, a N-ACTION request is sent to request storage commitment for previously stored images. The Storage Commitment Client releases the association immediately after receiving the N-ACTION response from the remote storage commitment AE.

#### 3.2.4.3.1.2 Proposed Presentation Contexts

The Storage Commitment Client attempts to establish associations using the following presentation contexts:

PF	ROPOSED PRESENTATI	ON CONTEXTS	S FOR COMMIT IMA	GES		
	Presentation Context Table					
Abstract Syntax Transfer Syntax Role Exten			Extended			
Name	UID	Name List UID List			Negotiation	
Storage Commitment Push Model	1.2.840.10008.1.20.1	Implicit VR, Little Endian	1.2.840.10008.1.2	SCU	None	

# Table 3.2.4-4 PROPOSED PRESENTATION CONTEXTS FOR COMMIT IMAGES

#### 3.2.4.3.1.3 SOP Specific Conformance for Storage Commitment

The behavior of the Acquisition Workstation when encountering status codes in a Storage Commitment N-ACTION response is summarized in the Table below.

Table 3.2.4-5

STORAGE COMMITMENT N-ACTION RESPONSE STATUS HANDLING BEHAVIOR

Service Status	Further Meaning	Error Code	Behavior
Success	Success	0000	The request for storage comment is considered successfully sent. The commit status of each image is set to REQUESTED.
Warning	Attribute value out of range	0106	AWS aborts association. Error message to user indicates: "A DICOM DIMSE error was returned in a response. Storage Commit job failed."
Failure	Unrecognized operation	0211	AWS aborts association. Error message to user indicates: "A DICOM DIMSE error was returned in a response. Storage commit job failed."

### Trident 1.0

# HOLOGIC<sup>®</sup> DICOM Conformance Statement

The behavior of the Acquisition Workstation during communication failure is summarized in the Table below. Depending on the type of failure, and retry configuration, the commit job request may be retried several times before reporting an error to the user.

#### Table 3.2.4-6

#### STORAGE COMMITMENT COMMUNICATION FAILURE BEHAVIOR

Exception	Behavior
Timeout	The Association is aborted and an error message if posted to the user: "Storage Commit job was not acknowledged in the allotted time. Status of commit job is unknown."
Association aborted by SCP	The error message "Cannot open socket to specified host/port, a network error has occurred, or received abort from remote system" is posted to the user.

The Storage Commitment Client supports the following N-ACTION attributes:

Action Type Name	Action Type ID	Attribute	Тад	Notes		
		Transaction UID	(0008,1195)	Acquisition Workstation generates		
Request 1 Storage Commitment	1	Referenced SOP Sequence	(0008,1199)	Acquisition Workstation generates, one or more Items		
		> Referenced SOP Class UID	(0008,1150)	1.2.840.10008.5.1.4.1.1.1.2 or 1.2.840.10008.5.1.4.1.1.1.2.1		
		> Referenced SOP Instance UID	(0008,1155)	Instance UID of image to be committed		

Table 3.2.4-7

#### 3.2.4.4 Association Acceptance Policy

#### 3.2.4.4.1 Activity – Receive Storage Commitment Response

#### 3.2.4.4.1.1 Description and Sequencing of Activities

The Storage Commitment Client AE will accept associations in order to receive responses to a Storage Commitment Request.

The Storage Commitment Client AE accepts a reverse role association request from a remote storage commitment AE using the Storage Commitment Push Model SOP Class. After accepting an association an N-EVENT-REPORT request is expected that provides the status of a previous request for storage commitment of an image. The Storage Commitment Client AE waits for a configurable period of time, and if a N-EVENT-REPORT request is not received, the association is aborted.

The Transaction UID value in a received N-EVENT-REPORT request is checked. SOP Instances UIDs that are successfully committed are checked and recorded. SOP Instances UIDs that are not committed are logged.

#### **3.2.4.4.1.2 Accepted Presentation Contexts**

# Table 3.2.4-8 ACCEPTABLE PRESENTATION CONTEXTS FOR STORAGE COMMITMENT CLIENT AND RECEIVE STORAGE COMMITMENT RESPONSE

	Present	ation Context	Table		
Abst	Abstract Syntax Transfer Syntax F		Role	Extended	
Name	UID	Name UID			Negotiation
Storage Commitment Push Model	1.2.840.10008.1.20.1	Implicit VR, Little Endian	1.2.840.10008.1.2	SCU	None

MAN-02381 Revision 001

#### 3.2.4.4.1.3 SOP Specific Conformance for Storage Commitment

Upon receipt of a N-EVENT-REPORT request, the commit status of the referenced images is updated, and a N-EVENT-REPORT response is sent.

The behavior of Storage Commitment Client AE when receiving Event Types within the N-EVENT-REPORT request is summarized in the Table below.

Event Type Name	Event Type ID	Behavior
Storage Commitment Request Successful	1	The commit status of the Referenced SOP Instances under Referenced SOP Sequence (0008,1199) is set to ACKNOWLEDGED. Successfully committed SOP Instances are candidates for automatic deletion from the local database if local resources become scarce, unless they are otherwise protected from deletion. The conditions under which automatic deletion is initiated and the amount of space freed are site configurable.
Storage Commitment Request Complete – Failures Exist	2	The Referenced SOP Instances under Referenced SOP Sequence (0008,1199) are treated in the same way as in the success case (Event Type 1). A message is logged for each of the Referenced SOP Instances under Failed SOP Sequence (0008,1198).

Table 3.2.4-9
STORAGE COMMITMENT N-EVENT-REPORT BEHAVIOR

The reasons for returning specific status codes in a N-EVENT-REPORT response are summarized in the Table below.

 Table 3.2.4-10

 STORAGE COMMITMENT N-EVENT-REPORT RESPONSE STATUS

Service Status	Further Meaning	Error Code	Reason
Success	Success	0000	

#### 3.2.5 Verification AE

#### 3.2.5.1 SOP Classes

This Application Entity provides Standard Conformance to the following SOP Class:

	Table 3.2.5-1		
SOP CLASS FOF	R VERIFICATION SCP AE		
SOP Class Name	SOP Class UID	SCU	SCP
Verification SOP Class	1.2.840.10008.1.1	Yes	No

-----

#### 3.2.5.2 Association Policies

#### 3.2.5.2.1 General

The DICOM standard Application context shall be specified.

Table 3	.2.5-2	
DICOM APPLICATION CONTEXT		
Application Context Name	1.2.840.10008.3.1.1.1	

#### 3.2.5.2.2 Number of Associations

One association is initiated at a time for the Verification SCU.

### 3.2.5.2.3 Asynchronous Nature

The Acquisition Workstation does not support asynchronous operations (multiple outstanding transactions over a single Association).

#### 3.2.5.2.4 Implementation Identifying Information

Table 3.	.2.8-3		
DICOM IMPLEMENTATION CLASS AND VERSION FOR VERIFICATION SCP			
Implementation Class UID	1.2.840.114089.1.0.0.3.3.12		
Implementation Version Name	DCF 3.3.12c		

#### **3.2.5.3 Association Initiation Policy**

The Verification SCU AE does initiate associations. The Verification SCP AE does not initiate associations.

#### 3.2.5.3.1 Activity - C-ECHO

#### 3.2.5.3.1.1 Description and Sequencing of Activities

The Acquisition Workstation provides the user with the capability to C-ECHO any remote Service Class Provider configured on the system as a virtual device.

#### 3.2.5.3.1.2 Proposed Presentation Contexts

The SCU AE attempts to establish associations Presentation Contexts using the following Presentation Contexts.

Table 3.2.5-4
PROPOSED PRESENTATION CONTEXTS FOR ECHO REQUESTS

Presentation Context Table					
Abstract Syntax Transfer Syntax					Extended
Name	UID	Name	UID		Negotiation
Verification SOP Class	1.2.840.10008.1.1	Implicit VR, Little Endian	1.2.840.10008.1.2	SCU	None

#### 3.2.5.3.1.3 SOP Specific Conformance for Verification SOP Class

Verification SCU provides standard conformance to the Verification Service Class. The behavior of the Acquisition Workstation when encountering status codes in a C-ECHO response is summarized in the Table below.

 Table 3.2.5-5

 VERIFICATION C-ECHO RESPONSE STATUS HANDLING BEHAVIOR

Service Status	Further Meaning	Error Code	Behavior
Success	Success	0000	Indicate a status of success to the user.

#### 3.2.5.4 Association Acceptance Policy

The Verification SCU AE does not accept associations.

#### 3.3. Network Interfaces

#### 3.3.1 Physical Network Interface

The Acquisition Workstation is tested and supports using 10-BaseT, 100-BaseT and 1000-BaseT Ethernet media.

#### 3.3.2 Additional Protocols

None.

# HOLOGIC°

### **DICOM Conformance Statement**

### 3.4. Configuration

The DICOM Storage, Storage Commitment, Print, and Modality Worklist Clients are configured during site installation.

A Verification SCU, used primarily as a troubleshooting tool, is made available through a service tool utility. It attempts to establish an association with a remote Verification SCP when invoked by the service tool utility. It requests one presentation context, the Verification SOP Class with the DICOM default transfer syntax.

#### 3.4.1 AE Title/Presentation Address Mapping

#### 3.4.1.1 Local AE Titles

AE TITLE CONFIGURATION TABLE					
Application Entity Default AE Title Default TCP/IP Port					
Storage Client	DIRECT_DIGXRAY	N/A			
Print Client	DIRECT_DIGXRAY	N/A			
Modality Worklist Client	DIRECT_DIGXRAY	N/A			
Storage Commitment Client	DIRECT_DIGXRAY	104			
Verification SCU	DIRECT_DIGXRAY	N/A			

Table 3.4-1

The default AE Title and TCP/IP Port number may be modified.

#### 3.4.1.2 Remote AE Title/Presentation Address Mapping

Up to 64 Remote Storage or Print SCPs can be configured.

#### 3.4.1.2.1 Remote Modality Worklist SCP

The following are some of the relevant configurable items for the Remote Modality Worklist SCP:

Remote Modality Worklist SCP Configuration			
Parameter description	n Range		
Application Entity Title (Called AE)	The Acquisition Workstation supports one AE acting as a Modality Worklist provider.		
Remote Host/IP Address	IP address and hostname associated with the Modality Worklist provider AE.		
Remote Port Number	Port number to use when establishing TCP/IP connection to the Modality Worklist provider AE. Range = 1 to 65,535		
Study Code	The attribute used to match the procedure to be performed to the procedure codes available on the AWS. The available Study Code attributes include: <ul> <li>(default) Requested Procedure Code Sequence, Code Value</li> </ul>		
	<ul> <li>(0032,1064.0008,0100)</li> <li>Requested Procedure Code Sequence, Code Meaning (0032,1064.0008,0104)</li> </ul>		
	<ul> <li>Scheduled Procedure Step Sequence, Scheduled Protocol Code Sequence, Code Meaning (0040,0100.0040,0008,0008,0104)</li> </ul>		
	<ul> <li>Scheduled Procedure Step Sequence, Scheduled Protocol Code Sequence, Code Value (0040,0100.0040,0008,0008,0100)</li> </ul>		
	<ul> <li>Scheduled Procedure Step Sequence, Scheduled Procedure Step Description (0040,0100.0040,0007)</li> </ul>		
	<ul> <li>Scheduled Procedure Step Sequence, Scheduled Procedure Step ID (0040,0100.0040,0009)</li> </ul>		
	Study Description (0008,1030)		

#### Table 3.4-2 Remote Modality Worklist SCP Configuration

#### 3.4.1.2.2 Remote Print SCP

The following are some of the relevant configurable items for each Remote Print SCP:

#### Table 3.4-3 Remote Print SCP Configuration

Parameter Description	Range
Application Entity Title	The Acquisition Workstation supports multiple AEs acting as Remote Print
(Called AE)	SCP.
Remote Host/IP Address	IP address and hostname, one per Remote Print AE.
Remote Port Number	Port number to use when establishing TCP/IP connection, one per Remote Print AE. Range = 1 to 65,535
Maximum PDU Length	Default = 16384
Transfer Syntax	Implicit VR Little Endian (default)
	Explicit VR Little Endian
	Explicit VR Big Endian
Print Job SOP Class	Enable or Disable
Print Job Polling	Enable or Disable
Print Job Poll Period	Applies only when Print Job is enabled. Number of seconds to wait between sending Printer and Print Job N-GET requests after receiving N-ACTION response. Default = 30
Presentation LUT Shape	IDENTITY
	LINEAR OD
Send Presentation LUT Info	Enable or Disable negotiation of Presentation LUT SOP Class
Response timeout	Number of seconds to wait for a response from the printer. Default = 240
Times to retry a job	Number of times to attempt a print request before failing it. Default = 3
Retry Interval	Number of hours, minutes and/or seconds to wait before retrying a print request. Default = 1 minute + 30 seconds

#### 3.4.1.2.3 Remote Storage SCP

The following are some of the relevant configurable items for each Remote Storage SCP:

Table 3.4-4Remote Storage SCP Configuration

Parameter Description	Range		
Application Entity Title	The Acquisition Workstation supports multiple AEs acting as Remote Storage		
(Called AE)	SCP.		
Remote Host/IP Address	IP address and hostname, one per Remote Storage AE.		
Remote Port Number	Port number to use when establishing TCP/IP connection, one per Remote Storage AE. Range = 1 to 65,535		
Store SOP Class(es)	<ul> <li>Digital Mammography X-Ray Image Storage - For Processing and/or</li> </ul>		
	<ul> <li>Digital Mammography X-Ray Image Storage – For Presentation and/or</li> </ul>		
	Secondary Capture Image Storage		
Storage Commitment	Enable or disable		
Transfer Syntax	Implicit VR Little Endian		
	Explicit VR Little Endian		
	Explicit VR Big Endian		
	<ul> <li>JPEG Lossless Non-Hierarchical First Order Prediction</li> </ul>		
Maximum PDU Length	Default = 16384		
Response timeout	Number of seconds to wait for a C-STORE response. Default = 300		
Times to retry a job	Number of times to attempt a print request before failing it. Default = 3		
Retry Interval	Number of hours, minutes and/or seconds to wait before retrying a print request. Default = 30 seconds		

#### 3.4.1.2.4 Remote Storage Commitment SCP

The following are some of the relevant configurable items for the Remote Storage Commitment SCP:

Table 3.4-5 Remote Storage Commitment SCP Configuration		
Parameter description	Range	
Application Entity Title	One Remote Storage AE should be configured for storage comr	
	desired	

Application Entity Title	One Remote Storage AE should be configured for storage commitment, if
(Called AE)	desired.
Remote Host/IP Address	IP address and hostname of Remote Storage Commitment AE.
Port Number	Port number to be used when establishing TCP/IP connection to the Remote
	Storage Commitment SCP. Range = 1 to 65,535
Maximum PDU length	Default = 500
N-EVENT-REPORT	Number of seconds to wait for N-EVENT-REPORT request. Default = 300
timeout	

#### 3.4.2 Configuration Parameters for Local AEs

The following are some of the relevant configurable items for the local AEs:

Table 3.4-8 – CONFIGURATION PARAMETERS				
Parameter	Configurable (Yes/No)	Default Value		
Modality Worklist Client				
Polling (On/Off)	Yes	Off		
Poll interval in minutes	Yes	10		
Maximum PDU length	Yes	16384		
MWL query timeout: Number of seconds to wait for C-FIND response	Yes	30		
Maximum number of MWL items accepted	Yes	100		
Matching Keys: Configured and mapped using attributes defined in section 3.2.1.3.1.3	Yes			
Return Keys: Configured and mapped using attributes defined in section 3.2.1.3.1.3	Yes			

# HOLOGIC°

**DICOM Conformance Statement** 

### 4.0 Media Interchange

### 4.1. Implementation Model

#### 4.1.1 Application Data Flow Diagram




Figure 4.1-1 Application Data Flow Diagram for Media Storage

The Media Server AE provides a means to export Digital Mammography X-Ray Image and Secondary Capture Image objects using DICOM Part 10: Media Storage and File Format for Media Interchange. The objects can be recorded to removable media. This feature is provided as a matter of convenience for users to move objects from one system to another via removable media. This feature is not intended to serve as an archive for permanently storing images.

#### 4.1.2 Functional Definition of AEs

The Media Server AE can store Digital Mammography X-Ray For Processing, For Presentation and Secondary Capture image objects to removable media (see Table 1-2). Formats available for image storage:

- DICOM Part 10 format, storing images using the Digital Mammography X-Ray Image Storage For Processing SOP Class
- DICOM Part 10 format, storing images using the Digital Mammography X-Ray Image Storage For Presentation SOP Class
- DICOM Part 10 format, storing images using the Secondary Capture Image Storage SOP Class

The Acquisition Workstation supports DICOM Media Storage as an FSC.

#### 4.1.3 Sequencing of Real World Activities

The Acquisition Workstation user interface provides access to configure and use removable media (see Table 1-2) as an output device to export images to removable media.

#### 4.1.4 File Meta Information for Implementation Class Version

The implementation information written to the File Meta Header in each file is:

Table 4.1-1				
DICOM IMPLEMENTATION CLASS AND VERSION FOR MEDIA STORAGE				
Implementation Class UID	1.2.840.114089.1.0.0.3.3.12			
Implementation Version Name	DCF 3.3.12c			

### 4.2. AE Specifications

#### 4.2.1 Media Server AE Specification

The Media Server AE provides standard conformance to the DICOM Interchange Option of the Media Storage Service Class (SC). The Application Profiles and roles are listed below:

Table 4.2-1

AE RELATED APPLICATION PROFILES, REAL-WORLD ACTIVITIES, AND ROLES

Supported Application Profile	Real-World Activity	Roles	SC Option
STD-GEN-CD	User Initiates Media Store	FSC	Interchange
STD-GEN-DVD	User Initiates Media Store	FSC	Interchange
STD-GEN-USB	User Initiates Media Store	FSC	Interchange

#### 4.2.1.1 File Meta Information for Media Server AE

The Source Application Entity Title included in the File Meta Header is the configured system SCU AE Title.

#### 4.2.1.2 Real-World Activities

#### 4.2.1.2.1 Activity – User Initiates Media Store

The Media Server AE acts as an FSC using the interchange option when requested to export images to removable media such as CD-R, DVD or USB 2.0.

A Removable Media utility is available to configure what data is written to the removable media device and the format the image data is written to removable media. The removable media device is available as an output destination via the Export utility found on the Performed Exam Page (PEP).

#### 4.2.1.2.1.1 Media Storage Application Profile

The Media Server AE supports the STD-GEN-CD, STD-GEN-DVD and STD-GEN-USB Application Profiles.

#### 4.2.1.2.1.1.1 Options

The Media Server AE supports the SOP Classes and Transfer Syntaxes listed in the Table below:

# Table 4.2-2

SOP Class Name	SOP Class UID	Transfer Syntax	Transfer Syntax UID
Media Storage Directory Storage	1.2.840.10008.1.3.10	Explicit VR Little Endian	1.2.840.10008.1.2.1
Digital Mammography X-Ray Image Storage – For Presentation	1.2.840.10008.5.1.4.1.1.1.2	Explicit VR Little Endian	1.2.840.10008.1.2.1
Digital Mammography X-Ray Image Storage – For Processing	1.2.840.10008.5.1.4.1.1.1.2.1	Explicit VR Little Endian	1.2.840.10008.1.2.1
Secondary Capture Image Storage	1.2.840.10008.5.1.4.1.1.7	Explicit VR Little Endian	1.2.840.10008.1.2.1

### 4.3. Augmented and Private Application Profiles

None

### 4.4. Media Configuration

The Media output device may be configured to store Digital Mammography X-Ray Image Storage - For Presentation, Digital Mammography X-Ray Image Storage - For Processing and Secondary Capture Image Storage SOP Instances. The Media label, File-set ID (0004,1130), is configurable.

HOLOGIC°

# DICOM Conformance Statement

### 5.0 Support of Character Sets

The Acquisition Workstation supports the following character sets for the values of Data Elements with a VR of SH, LO, ST, PN or LT:

- Default: ISO-IR 6
- Latin Alphabet No. 1: ISO-IR 100

## 6.0 Security

The Trident Acquisition Workstation does not support any specific DICOM security measures.

It is assumed that the Trident Acquisition Workstation is used within a secured environment. It is assumed that a secured environment includes at a minimum:

- Firewall or router protections to ensure that only approved external hosts have network access to the Trident Acquisition Workstation.
- Firewall or router protections to ensure that the Trident Acquisition Workstation only has network access to approved external hosts and services.
- Any communication with external hosts and services outside the locally secured environment use appropriate secure network channels (e.g. such as a Virtual Private Network (VPN)).
- Other network security procedures such as automated intrusion detection may be appropriate in some environments. Additional security features may be established by the local security policy and are beyond the scope of this conformance statement.

### 7.0 Annexes

### 7.1. IOD Contents

### 7.1.1 Created SOP Instance(s)

Abbreviations for Presence of Value:

- ALWAYS Attribute always present with a value
- ANAP Attribute not always present
- EMPTY Attribute is sent without a value (zero length)
- VNAP Attribute value not always present (zero length if no value is present)

Abbreviations for Source:

AUTO	Attribute value is generated automatically
CONFIG	Attribute value source is a configurable parameter
MWL	Attribute value is the same as the value received using Modality Worklist
USER	Attribute value source is from User input

#### 7.1.1.1 Digital Mammography X-Ray Image IOD

The default attributes that are contained in created SOP Instances are listed in the following tables. The attributes contained in created SOP Instances are configurable.

IE	Module	Reference	Presence of Module
Patient	Patient	Table 7.1-2	ALWAYS
Study	General Study	Table 7.1-3	ALWAYS
	Patient Study	Table 7.1-3	ALWAYS
Series	General Series	Table 7.1-4	ALWAYS
	DX Series	Table 7.1-4	ALWAYS
	Mammography Series	Table 7.1-4	ALWAYS
Equipment	General Equipment	Table 7.1-5	ALWAYS
Image	General Image	Table 7.1-6	ALWAYS
	Image Pixel	Table 7.1-7	ALWAYS
	Specimen	Table 7.1-8	ANAP
	DX Anatomy Imaged	Table 7.1-9	ALWAYS
	DX Image	Table 7.1-6	ALWAYS
	DX Detector	Table 7.1-10	ALWAYS
	DX Positioning	Table 7.1-11	ALWAYS
	X-Ray Acquisition Dose	Table 7.1-12	ALWAYS
	X-Ray Generation	Table 7.1-13	ALWAYS
	X-Ray Filtration	Table 7.1-14	ALWAYS
	Mammography Image	Table 7.1-6	ALWAYS
	VOILUT	Table 7.1-6	ANAP
	Acquisition Context	Table 7.1-15	ALWAYS
	SOP Common	Table 7.1-16	ALWAYS

Table 7.1-1 IOD OF CREATED DIGITAL MAMMOGRAPHY X-RAY IMAGE SOP INSTANCES

 Table 7.1-2

 Patient Module of Created SOP Instances

Attribute Name	Тад	Value	Presence of Value	Source
Patient's Name	(0010,0010)		ALWAYS	MWL/USER
Patient ID	(0010,0020)		ALWAYS	MWL/USER
Issuer of Patient ID	(0010,0021)		ANAP	MWL
Patient's Birth Date	(0010,0030)		ALWAYS	MWL/USER
Patient's Sex	(0010,0040)		ALWAYS	MWL/USER
Other Patient IDs	(0010,1000)		ANAP	MWL

Table 7.1-3

General / Patient Study Modules of Created SOP Instances						
Attribute Name	Тад	Value	Presence of Value	Source		
Study Date	(0008,0020)		ALWAYS	AUTO		
Study Time	(0008,0030)		ALWAYS	AUTO		
Accession Number	(0008,0050)		VNAP	MWL/USER		
Referring Physician's Name	(0008,0090)		VNAP	MWL/USER		
Study Description	(0008,1030)	Internal procedure name	ALWAYS	AUTO		
Study Instance UID	(0020,000D)	Unique value generated by AWS if not provided by MWL	ALWAYS	MWL/AUTO		

MAN-02381 Revision 001

Attribute Name	Тад	Value	Presence of Value	Source
Study ID	(0020,0010)	Value generated by AWS if not provided by MWL Requested Procedure ID (0040,1001)	ALWAYS	MWL/AUTO
Patient's Age	(0010,1010)	Calculated from (0010,0030) Based on the age of the patient when the study was performed	ALWAYS	AUTO

#### Table 7.1-4

General / DX / Mammography Series Modules of Created SOP Instances

Attribute Name	Tag	Value	Presence of Value	Source
Modality	(0008,0060)	MG	ALWAYS	AUTO
Presentation Intent Type	(0008,0068)	Original image: "FOR PROCESSING" Derived image: "FOR PRESENTATION"	ALWAYS	AUTO
Series Instance UID	(0020,000E)	Unique value generated by AWS	ALWAYS	AUTO
Series Number	(0020,0011)	1	ALWAYS	AUTO
Series Date	(0008,0021)		ALWAYS	AUTO
Series Time	(0008,0031)		ALWAYS	AUTO
Series Description	(0008,103E)	'L SPECIMEN' or 'R SPECIMEN'	ALWAYS	AUTO
Operators' Name	(0008,1070)		ALWAYS	AUTO
Body Part Examined	(0018,0015)	BREAST	ALWAYS	AUTO
Request Attributes Sequence	(0040,0275)	One Item	ALWAYS	AUTO
>Requested Procedure ID	(0040,1001)		ANAP	MWL
>Requested Procedure Description	(0032,1060)		ANAP	MWL
>Requested Procedure Code Sequence	(0032,1064)		ANAP	MWL
>>Code Value	(0008,0100)		ANAP	MWL
>>Coding Scheme Designator	(0008,0102)		ANAP	MWL
>>Code Meaning	(0008,0104)		ANAP	MWL
>Reason for Requested Procedure Code Sequence	(0040,100A)	At least one Item, representing "Diagnostic"	ALWAYS	AUTO/MWL
>>Code Value	(0008,0100)		ALWAYS	AUTO/MWL
>>Coding Scheme Designator	(0008,0102)		ALWAYS	AUTO/MWL
>>Code Meaning	(0008,0104)		ALWAYS	AUTO/MWL
>Scheduled Procedure Step ID	(0040,0009)		ANAP	MWL
>Scheduled Procedure Step Description	(0040,0007)		ANAP	MWL
>Scheduled Protocol Code Sequence	(0040,0008)		ANAP	MWL
>>Code Value	(0008,0100)		ANAP	MWL
>>Coding Scheme Designator	(0008,0102)		ANAP	MWL
>>Code Meaning	(0008,0104)		ANAP	MWL

Table 7.1-5 General Equipment Module of Created SOP Instances

Attribute Name	Тад	Value	Presence of Value	Source
Manufacturer	(0008,0070)	HOLOGIC, Inc.	ALWAYS	CONFIG
Institution Name	(0008,0080)		ALWAYS	CONFIG
Institution Address	(0008,0081)		ALWAYS	CONFIG
Station Name	(0008,1010)		ALWAYS	CONFIG
Institutional Department Name	(0008,1040)		ALWAYS	CONFIG
Manufacturer's Model Name	(0008,1090)	Trident	ALWAYS	CONFIG
Device Serial Number	(0018,1000)		ALWAYS	CONFIG
Software Versions	(0018,1020)	Multiple values	ALWAYS	AUTO

Table 7.1-6

Attribute Name	Тад	Value	Presence of Value	Source
Image Type	(0008,0008)	Original: ORIGINAL\PRIMARY Derived: DERIVED\PRIMARY	ALWAYS	AUTO
Samples per Pixel	(0028,0002)	1	ALWAYS	AUTO
Photometric Interpretation	(0028,0004)	Original image: MONOCHROME1 Derived image: MONOCHROME2	ALWAYS	AUTO
Bits Allocated	(0028,0100)	16	ALWAYS	AUTO
Bits Stored	(0028,0101)	Original: 14 Derived: 12	ALWAYS	AUTO
High Bit	(0028,0102)	Original: 13 Derived: 11	ALWAYS	AUTO
Pixel Representation	(0028,0103)	0000H	ALWAYS	AUTO
Pixel Intensity Relationship	(0028,1040)	Original image: LIN Derived image: LOG	ALWAYS	AUTO
Pixel Intensity Relationship Sign	(0028,1041)	Original image: 1 Derived image: -1	ALWAYS	AUTO
Rescale Intercept	(0028,1052)	0	ALWAYS	AUTO
Rescale Slope	(0028,1053)	1	ALWAYS	AUTO
Rescale Type	(0028,1054)	US	ALWAYS	AUTO
Presentation LUT Shape	(2050,0020)	Original image: INVERSE Derived image: IDENTITY	ALWAYS	AUTO
Lossy Image Compression	(0028,2110)	00	ALWAYS	AUTO
Patient Orientation	(0020,0020)		EMPTY	AUTO
Burned in Annotation	(0028,0301)	NO	ALWAYS	AUTO
Window Center	(0028,1050)	Original image: not included Derived image: 2100	ANAP	AUTO
Window Width	(0028,1051)	Original image: not included Derived image: 3200	ANAP	AUTO
Positioner Type	(0018,1508)	NONE	ALWAYS	AUTO
Distance Source to Detector	(0018,1110)		ALWAYS	CONFIG
Distance Source to Patient	(0018,1111)		ALWAYS	CONFIG
Positioner Primary Angle	(0018,1510)	0	ALWAYS	AUTO
Image Laterality	(0020,0062)	R, L	ALWAYS	AUTO, USER
Organ Exposed	(0040,0318)	BREAST	ALWAYS	AUTO
Anatomic Region Sequence	(0008,2218)	One Item	ALWAYS	AUTO
>Code Value	(0008,0100)	T-04000	ALWAYS	AUTO
>Code Scheme Designator	(0008,0102)	SRT or SNM3	ALWAYS	CONFIG
>Code Meaning	(0008,0104)	Breast	ALWAYS	AUTO
View Code Sequence	(0054,0220)	One Item	ALWAYS	AUTO
>Code Value	(0008,0100)	G-8310	ALWAYS	AUTO

MAN-02381 Revision 001

35 Crosby Drive, Bedford, MA 01730-1401 (781) 999-7300 ©2011 Hologic, Inc. The information contained in this document is proprietary. Unauthorized distribution is strictly prohibited.

Hologic, Inc

Attribute Name	Tag	Value	Presence of Value	Source
>Code Scheme Designator	(0008,0102)	SRT or SNM3	ALWAYS	CONFIG
>Code Meaning	(0008,0104)	tissue specimen from breast	ALWAYS	AUTO
>View Modifier Code Sequence	(0054,0222)	Zero or one Item	VNAP	AUTO, USER
>>Code Value	(0008,0100)	R-102D6	ANAP	AUTO
>>Code Scheme Designator	(0008,0102)	SRT or SNM3	ANAP	CONFIG
>>Code Meaning	(0008,0104)	Magnification	ANAP	AUTO
Instance Number	(0020,0013)		ALWAYS	AUTO
Content Date	(0008,0023)	Same as Acquisition Date (0008,0022)	ALWAYS	AUTO
Content Time	(0008,0033)	Same as Acquisition Time (0008,0032)	ALWAYS	AUTO
Acquisition Date	(0008,0022)		ALWAYS	AUTO
Acquisition Time	(0008,0032)		ALWAYS	AUTO
Source Image Sequence	(0008,2112)	Original image: not included Derived image: references the FOR PROCESSING image	ANAP	AUTO
>Referenced SOP Class UID	(0008,1150)		ANAP	AUTO
>Referenced SOP Instance UID	(0008,1155)		ANAP	AUTO
>Purpose of Referenced Code Sequence	(0040,A170)	One Item	ANAP	AUTO
>>Code Value	(0008,0100)	121322	ANAP	CONFIG
>>Coding Scheme Designator	(0008,0102)	DCM	ANAP	CONFIG
>>Code Meaning	(0008,0104)	Source image for image processing operation	ANAP	CONFIG
>Spatial Locations Preserved	(0028,135A)	YES	ANAP	AUTO
Image Comments	(0020,4000)	Included if user enters	ANAP	USER

Table 7.1-7 Image Pixel Module of Created SOP Instances

Attribute Name	Tag	Value	Presence of Value	Source
Samples per Pixel	(0028,0002)	See Table 7.1-6		
Photometric Interpretation	(0028,0004)	See Table 7.1-6		
Rows	(0028,0010)	2048	ALWAYS	AUTO
Columns	(0028,0011)	1792	ALWAYS	AUTO
Bits Allocated	(0028,0100)	See Table 7.1-6		
Bits Stored	(0028,0101)	See Table 7.1-6		
High Bit	(0028,0102)	See Table 7.1-6		
Pixel Representation	(0028,0103)	See Table 7.1-6		
Pixel Data	(7FE0,0010)		ALWAYS	AUTO

Table 7.1-8

Specimen Module of Created SOP Instances					
Attribute Name	Тад	Value	Presence of	Source	
			Value		
Container Identifier	(0040,0512)	Module included only if user enters	ANAP	USER	
Issuer of the Container Identifier Sequence	(0040,0513)		EMPTY/ANAP	AUTO	
Container Type Code Sequence	(0040,0518)		EMPTY/ANAP	AUTO	
Specimen Description Sequence	(0040,0560)	One Item if user enters	ANAP	USER	
>Specimen Identifier	(0040,0551)	Same as (0040,0512)	ANAP	USER	
>Issuer of the Specimen Identifier Sequence	(0040,0562)		EMPTY/ANAP	AUTO	
>Specimen UID	(0040,0554)		ANAP	AUTO	

MAN-02381 Revision 001

35 Crosby Drive, Bedford, MA 01730-1401 (781) 999-7300 ©2011 Hologic, Inc. The information contained in this document is proprietary. Unauthorized distribution is strictly prohibited.

Attribute Name	Tag	Value	Presence of Value	Source
>Specimen Preparation Sequence	(0040,0610)		EMPTY/ANAP	AUTO
>Primary Anatomic Structure Sequence	(0008,2228)	One Item	ANAP	AUTO
>>Code Value	(0008,0100)	T-04000	ANAP	AUTO
>>Coding Scheme Designator	(0008,0102)	SRT or SNM3	ANAP	CONFIG
>>Code Meaning	(0008,0104)	Breast	ANAP	AUTO
>>Primary Anatomic Structure Modifier Sequence	(0008,2230)	One Item if user selects	ANAP	USER
>>>Code Value	(0008,0100)		ANAP	AUTO
>>>Coding Scheme Designator	(0008,0102)		ANAP	AUTO
>>>Code Meaning	(0008,0104)		ANAP	AUTO

Table 7.1-9

Attribute Name	Tag	Value	Presence of Value	Source
The supported attributes are overri	dden by the Mam	mography Image module. See T	able 7.1-6.	

Attribute Name	ame Tag Value		Presence of	Source
			Value	
Detector Type	(0018,7004)	DIRECT	ALWAYS	AUTO
Detector ID	(0018,700A)		ALWAYS	AUTO
Date of Last Detector Calibration	(0018,700C)		ALWAYS	AUTO
Time of Last Detector Calibration	(0018,700E)		ALWAYS	AUTO
Detector Binning	(0018,701A)	1\1	ALWAYS	AUTO
Detector Temperature	(0018,7001)		ALWAYS	AUTO
Imager Pixel Spacing	(0018,1164)	.70\.70	ALWAYS	AUTO
Pixel Spacing	(0028,0030)	Depends on magnification factor	ALWAYS	AUTO

Table 7.1-10

Table 7.1-11 DX Positioning Module of Created SOP Instances

Attribute Name	Тад	Value	Presence of Value	Source
View Code Sequence	(0054,0220)	See Table 7.1-6		
Distance Source to Detector	(0018,1110)	See Table 7.1-6		
Distance Source to Patient	(0018,1111)	See Table 7.1-6		
Estimated Radiographic Magnification Factor	(0018,1114)	Non-Mag Images: 1.039 Mag Images: 1.489 or 1.973	ALWAYS	CONFIG
Positioner Type	(0018,1508)	See Table 7.1-6		
Positioner Primary Angle	(0018,1510)	See Table 7.1-6		

# HOLOGIC® **DICOM Conformance Statement**

Table 7.1-12
X-ray Acquisition Dose Module of Created SOP Instances

Attribute Name	Tag Value Presence of Source					
			Value			
KVP	(0018,0060)		ALWAYS	AUTO		
X-Ray Tube Current	(0018,1151)		ALWAYS	AUTO		
Exposure Time	(0018,1150)		ALWAYS	AUTO		
Exposure	(0018,1152)		ALWAYS	AUTO		
Exposure in uAs	(0018,1153)		ALWAYS	AUTO		
Distance Source to Detector	(0018,1110)	See Table 7.1-6				
Distance Source to Patient	(0018,1111)	See Table 7.1-6				
Half Value Layer	(0040,0314)		ALWAYS	AUTO		
Organ Exposed	(0040,0318)	See Table 7.1-6				
Anode Target Material	(0018,1191)	TUNGSTEN	ALWAYS	AUTO		
Filter Type	(0018,1160)	See Table 7.1-14				
Relative X-Ray Exposure	(0018,1405)		ALWAYS	AUTO		

#### Table 7.1-13

#### X-ray Generation Module of Created SOP Instances

Attribute Name	Tag	Value	Presence of Value	Source
KVP	(0018,0060)	See Table 7.1-12		
X-ray Tube Current	(0018,1151)	See Table 7.1-12		
Exposure Time	(0018,1150)	See Table 7.1-12		
Exposure	(0018,1152)	See Table 7.1-12		
Exposure in uAs	(0018,1153)	See Table 7.1-12		
Focal Spot	(0018,1190)		ALWAYS	AUTO
Anode Target Material	(0018,1191)	See Table 7.1-12		
Exposure Control Mode	(0018,7060)	e.g. MANUAL, AUTO_KV	ALWAYS	AUTO
Exposure Control Mode Description	(0018,7062)	e.g. Manual	ALWAYS	AUTO

#### Table 7.1-14

X-ray Filtration	Module of	Created	SOP	Instances
------------------	-----------	---------	-----	-----------

Attribute Name	Tag	Value	Presence of Value	Source
Filter Type	(0018,1160)	NONE	ALWAYS	AUTO

Table 7.1-15 Acquisition Context Module of Created SOP Instances

Attribute Name	Tag	Value	Presence of Value	Source
Acquisition Context Sequence	(0040,0555)		EMPTY	AUTO

Attribute Name	Тад	Value	Presence of Value	Source
SOP Class UID	(0008,0016)	UID for Digital Mammography X-ray Image Storage – For Presentation or For Processing	ALWAYS	AUTO
SOP Instance UID	(0008,0018)	Unique value generated by AWS	ALWAYS	AUTO
Specific Character Set	(0008,0005)	ISO_IR 100	ALWAYS	AUTO
Timezone Offset From UTC	(0008,0201)		ALWAYS	AUTO

Table 7 1-16

MAN-02381 Revision 001

35 Crosby Drive, Bedford, MA 01730-1401 (781) 999-7300 @2011 Hologic, Inc. The information contained in this document is proprietary. Unauthorized distribution is strictly prohibited.

#### 7.1.1.2 Secondary Capture Image IOD

The attributes that are contained in created Secondary Capture Image Instances are listed in the following tables.

E	Module	Reference	Presence of Module
Patient	Patient	Table 7.1-18	ALWAYS
Study	General Study	Table 7.1-19	ALWAYS
	Patient Study	Table 7.1-19	ALWAYS
Series	General Series	Table 7.1-20	ALWAYS
Equipment	General Equipment	Table 7.1-21	ALWAYS
	SC Equipment	Table 7.1-22	ALWAYS
Image	General Image	Table 7.1-23	ALWAYS
	SC Image	Table 7.1-23	ALWAYS
	Image Pixel	Table 7.1-24	ALWAYS
	Specimen	Table 7.1-25	ANAP
	Modality LUT	Table 7.1-26	ALWAYS
	VOI LUT	Table 7.1-27	ALWAYS
	SOP Common	Table 7.1-28	ALWAYS

Table 7.1-17

Table 7.1-18

PATIENT MODULE OF CREATED SECONDARY CAPTURE IMAGE INSTANCES

Attribute Name	Tag	Value	Presence of Value	Source
Patient's Name	(0010,0010)	Copied from current patient	ALWAYS	AUTO
Patient ID	(0010,0020)	Copied from current patient	ALWAYS	AUTO
Patient's Birth Date	(0010,0030)	Copied from current patient	ALWAYS	AUTO
Patient's Sex	(0010,0040)	Copied from current patient	ALWAYS	AUTO
All other Patient Attributes		Copied from current patient	ANAP	AUTO

Table 7.1-19

#### GENERAL / PATIENT STUDY MODULES OF CREATED SECONDARY CAPTURE IMAGE INSTANCES

Attribute Name	Tag	Value	Presence of	Source
	_		Value	
Study Date	(0008,0020)	Copied from current study	ALWAYS	AUTO
Study Time	(0008,0030)	Copied from current study	ALWAYS	AUTO
Accession Number	(0008,0050)	Copied from current study	VNAP	AUTO
Referring Physician's Name	(0008,0090)	Copied from current study	VNAP	AUTO
Study Description	(0008,1030)	Copied from current study	ALWAYS	AUTO
Study Instance UID	(0020,000D)	Copied from current study	ALWAYS	AUTO
Study ID	(0020,0010)	Copied from current study	VNAP	AUTO
Patient's Age	(0010,1010)	Copied from current study	ALWAYS	AUTO

Table 7.1-20

GENERAL SERIES MODULE OF CREATED SECONDARY CAPTURE IMAGE INSTANCES
--

Attribute Name	Tag	Value	Presence of Value	Source
Modality	(0008,0060)	See Table 7.1-22		
Series Instance UID	(0020,000E)	Unique value generated	ALWAYS	AUTO
Series Number	(0020,0011)	1	ALWAYS	AUTO
Laterality	(0020,0060)	Same as (0020,0062) Image Laterality in source image	ALWAYS	AUTO

MAN-02381 Revision 001

35 Crosby Drive, Bedford, MA 01730-1401 (781) 999-7300 ©2011 Hologic, Inc. The information contained in this document is proprietary. Unauthorized distribution is strictly prohibited.

Attribute Name	Tag	Value	Presence of Value	Source
Series Date	(0008,0021)		ALWAYS	AUTO
Series Time	(0008,0031)		ALWAYS	AUTO
Series Description	(0008,103E)	'L SPECIMEN SC' or 'R SPECIMEN SC'	ALWAYS	AUTO
Operators' Name	(0008,1070)		ALWAYS	AUTO
Body Part Examined	(0018,0015)	Same as (0018,0015) in source image	ALWAYS	AUTO

#### Table 7.1-21

#### GENERAL EQUIPMENT MODULE OF CREATED SECONDARY CAPTURE IMAGE INSTANCES

Attribute Name	Тад	Value	Presence of Value	Source
Manufacturer	(0008,0070)	HOLOGIC, Inc.	ALWAYS	CONFIG
Institution Name	(0008,0080)		ALWAYS	CONFIG
Institution Address	(0008,0081)		ALWAYS	CONFIG
Station Name	(0008,1010)		ALWAYS	CONFIG
Institutional Department Name	(0008,1040)		ALWAYS	CONFIG
Manufacturer's Model Name	(0008,1090)	Trident	ALWAYS	CONFIG
Software Versions	(0018,1020)		ALWAYS	AUTO

Table 7.1-22

SC EQUIPMENT MODULE OF CREATED SECONDARY CAPTURE IMAGE INSTANCES

Attribute Name	Tag	Value	Presence of Value	Source
Conversion Type	(0008,0064)	WSD	ALWAYS	AUTO
Modality	(0008,0060)	Same as (0008,0060) in source image	ALWAYS	AUTO

Table 7.1-23

#### GENERAL / SC IMAGE MODULES OF CREATED SECONDARY CAPTURE IMAGE INSTANCES

Attribute Name	Tag	Value	Presence of Value	Source
Image Type	(0008,0008)	DERIVED\SECONDARY	ALWAYS	AUTO
Presentation LUT Shape	(2050,0020)	IDENTITY	ALWAYS	AUTO
Lossy Image Compression	(0028,2110)	00	ALWAYS	AUTO
Patient Orientation	(0020,0020)		EMPTY	AUTO
Burned in Annotation	(0028,0301)	YES or NO	ALWAYS	USER
Instance Number	(0020,0013)	1	ALWAYS	AUTO
Content Date	(0008,0023)		ALWAYS	AUTO
Content Time	(0008,0033)		ALWAYS	AUTO
Acquisition Date	(0008,0022)		ALWAYS	AUTO
Acquisition Time	(0008,0032)		ALWAYS	AUTO
Derivation Description	(0008,2111)	Secondary Capture	ALWAYS	AUTO
Source Image Sequence	(0008,2112)	One Item	ALWAYS	AUTO
>Referenced SOP Class UID	(0008,1150)	Of source image	ALWAYS	AUTO
>Referenced SOP Instance UID	(0008,1155)	Of source image upon creation	ALWAYS	AUTO
>Purpose of Reference Code Sequence	(0040,A170)	One Item	ALWAYS	AUTO
>>Code Value	(0008,0100)	121324	ALWAYS	AUTO
>>Coding Scheme Designator	(0008,0102)	DCM	ALWAYS	AUTO
>>Code Meaning	(0008,0104)	Source image	ALWAYS	AUTO
>Spatial Locations Preserved	(0028,135A)	NO	ALWAYS	AUTO
Image Comments	(0020,4000)	Copied from source image, user may edit	ANAP	USER

MAN-02381 Revision 001

35 Crosby Drive, Bedford, MA 01730-1401 (781) 999-7300  $\ensuremath{\textcircled{O}}$  @2011 Hologic, Inc. The information contained in this document is proprietary. Unauthorized distribution is strictly prohibited.

#### Table 7.1-24

#### IMAGE PIXEL MODULE OF CREATED SECONDARY CAPTURE IMAGE INSTANCES

Attribute Name	Tag	Value	Presence of Value	Source
Samples per Pixel	(0028,0002)	1	ALWAYS	AUTO
Photometric Interpretation	(0028,0004)	MONOCHROME2	ALWAYS	AUTO
Rows	(0028,0010)	1280	ALWAYS	AUTO
Columns	(0028,0011)	1200	ALWAYS	AUTO
Bits Allocated	(0028,0100)	8	ALWAYS	AUTO
Bits Stored	(0028,0101)	8	ALWAYS	AUTO
High Bit	(0028,0102)	7	ALWAYS	AUTO
Pixel Representation	(0028,0103)	0000H	ALWAYS	AUTO
Pixel Data	(7FE0,0010)		ALWAYS	AUTO

Table 7.1-25

#### SPECIMEN MODULE OF CREATED SECONDARY CAPTURE IMAGE INSTANCES

Attribute Name	Tag	Value	Presence of Value	Source
Container Identifier	(0040,0512)	Module included only if copied from source image or user edits	ANAP	USER
Issuer of the Container Identifier Sequence	(0040,0513)		EMPTY/ANAP	AUTO
Container Type Code Sequence	(0040,0518)		EMPTY/ANAP	AUTO
Specimen Description Sequence	(0040,0560)	One Item if copied from source image or user edits	ANAP	USER
>Specimen Identifier	(0040,0551)	Same as (0040,0512)	ANAP	USER
>Issuer of the Specimen Identifier Sequence	(0040,0562)		EMPTY/ANAP	AUTO
>Specimen UID	(0040,0554)		ANAP	AUTO
>Specimen Preparation Sequence	(0040,0610)		EMPTY/ANAP	AUTO
>Primary Anatomic Structure Sequence	(0008,2228)	One Item if copied from source image or user edits modifier	ANAP	AUTO
>>Code Value	(0008,0100)	T-04000	ANAP	AUTO
>>Coding Scheme Designator	(0008,0102)	SRT or SNM3	ANAP	CONFIG
>>Code Meaning	(0008,0104)	Breast	ANAP	AUTO
>>Primary Anatomic Structure Modifier Sequence	(0008,2230)	One Item if copied from source image or user edits	ANAP	USER
>>>Code Value	(0008,0100)		ANAP	AUTO
>>>Coding Scheme Designator	(0008,0102)		ANAP	AUTO
>>>Code Meaning	(0008,0104)		ANAP	AUTO

Table 7.1-26

MODALITY LUT MODULE OF CREATED SECONDARY CAPTURE IMAGE INSTANCES	

Attribute Name	Tag	Value	Presence of Value	Source
Rescale Intercept	(0028,1052)	0	ALWAYS	AUTO
Rescale Slope	(0028,1053)	1	ALWAYS	AUTO
Rescale Type	(0028,1054)	US	ALWAYS	AUTO

Table 7.1-27

VOI LUT MODULE OF CREATED SECONDARY CAPTURE IMAGE INSTANCES
---

Attribute Name	Тад	Value	Presence of Value	Source
Window Center	(0028,1050)	128	ALWAYS	AUTO

MAN-02381 Revision 001

35 Crosby Drive, Bedford, MA 01730-1401 (781) 999-7300 ©2011 Hologic, Inc. The information contained in this document is proprietary. Unauthorized distribution is strictly prohibited.

Attribute Name	Tag	Value	Presence of Value	Source
Window Width	(0028,1051)	256	ALWAYS	AUTO

Table 7.1-28

### SOP COMMON MODULE OF CREATED SECONDARY CAPTURE IMAGE INSTANCES

Attribute Name	Tag	Value	Presence of Value	Source
SOP Class UID	(0008,0016)	UID for Secondary Capture Image Storage	ALWAYS	AUTO
SOP Instance UID	(0008,0018)	Unique value generated	ALWAYS	AUTO
Specific Character Set	(0008,0005)	ISO_IR 100	ALWAYS	AUTO
Timezone Offset from UTC	(0008,0201)		ALWAYS	AUTO

#### 7.1.2 Usage of Attributes from Received IODs

The Acquisition Workstation does not receive any SOP Instances.

#### 7.1.3 Attribute Mapping

The default relationships between attributes received via Modality Worklist and stored in acquired images are summarized in Table 7.1-29. Attribute mapping is configurable.

Attribute Mapping between Modality Worklist and Image			
Modality Worklist	Image IOD		
Patient's Name	Patient's Name		
Patient ID	Patient ID		
Issuer of Patient ID	Issuer of Patient ID		
Patient's Birth Date	Patient's Birth Date		
Patient's Sex	Patient's Sex		
Other Patient IDs	Other Patient IDs		
Referring Physician's Name	Referring Physician's Name		
Requested Procedure ID	Study ID		
Study Instance UID	Study Instance UID		
Accession Number	Accession Number		
Scheduled Procedure Step Sequence	Request Attributes Sequence		
>Scheduled Procedure Step	>Scheduled Procedure Step Description		
Description			
>Scheduled Protocol Code Sequence	>Scheduled Protocol Code Sequence		
>>Code Value	>>Code Value		
>>Coding Scheme Designator	>>Coding Scheme Designator		
>>Code Meaning	>>Code Meaning		
>Scheduled Procedure Step ID	>Scheduled Procedure Step ID		
Reason for Requested Procedure	>Reason for Requested Procedure Code		
Code Sequence	Sequence		
>Code Value	>>Code Value		
>Coding Scheme Designator	>>Coding Scheme Designator		
>Code Meaning	>>Code Meaning		
Requested Procedure ID	>Requested Procedure ID		
Requested Procedure Description	>Requested Procedure Description		
Requested Procedure Code Sequence	>Requested Procedure Code Sequence		
>Code Value	>>Code Value		
>Coding Scheme Designator	>>Coding Scheme Designator		
>Code Meaning	>>Code Meaning		

Table 7.1-29 Attribute Manning between Modality Worklist and Image

# HOLOGIC°

### DICOM Conformance Statement

The following additional rules apply for mapping Modality Worklist attributes to image Instances:

Attributes mapped to the Request Attribute Sequence Item in image Instances:

- For a scheduled procedure the Acquisition Workstation incorporates the attributes from the worklist item into the Request Attributes Sequence (0040,0275) Item of the image object.
- For unscheduled procedures the Request Attributes Sequence (0040,0275) in the image object contains only Reason for Requested Procedure Code Sequence (0040,100A) with one Item.

#### 7.1.4 Coerced/Modified Attributes

The following characters in textual return key attribute values of a Modality Worklist item are modified automatically by the Acquisition Workstation when mapped to an image object:

- Ampersand Symbol (&): Mapped to ".AND."
- Double Quote Symbol ("): Mapped to "" (single quote)
- Greater Than Symbol (>): Mapped to ".GT."
- Less than Symbol (<): Mapped to ".LT."

### 7.2. Data Dictionary of Private Attributes

Created Digital Mammography X-Ray Image SOP Instances may contain a Private Group (0019) labeled HOLOGIC, Inc., containing proprietary image characteristics.

### 7.3. Coded Terminology and Templates

None.

### 7.4. Grayscale Image Consistency

None.

### 7.5. Standard Extended/Specialized/Private SOP Classes

#### 7.5.1 Secondary Capture Image Storage SOP Class

By default the Secondary Capture Image Storage SOP Class is Standard Extended by the attributes defined in Table 7.5-1.

Attribute Name	Тад	Value	Presence of Value	Source
View Code Sequence	(0054,0220)	One Item copied from source image	ALWAYS	AUTO
>Code Value	(0008,0100)		ALWAYS	AUTO
>Coding Scheme Designator	(0008,0102)		ALWAYS	CONFIG
>Code Meaning	(0008,0104)		ALWAYS	AUTO
>View Modifier Code Sequence	(0054,0222)	Zero or one Item copied from source image	VNAP	AUTO
>>Code Value	(0008,0100)		ANAP	AUTO
>>Coding Scheme Designator	(0008,0102)		ANAP	CONFIG
>>Code Meaning	(0008,0104)		ANAP	AUTO

Table 7.5-1 Extended Attributes of Created Secondary Canture Image SOP Ir

### 7.6. Private Transfer Syntaxes

None.