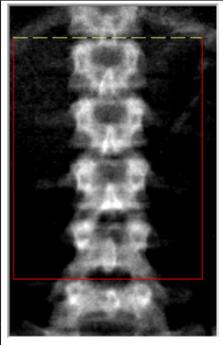
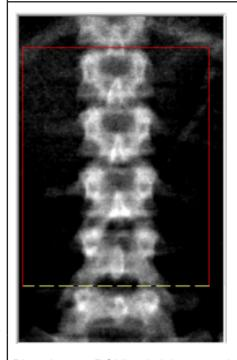
Quick Reference Guide

Spine Analysis Region of Interest

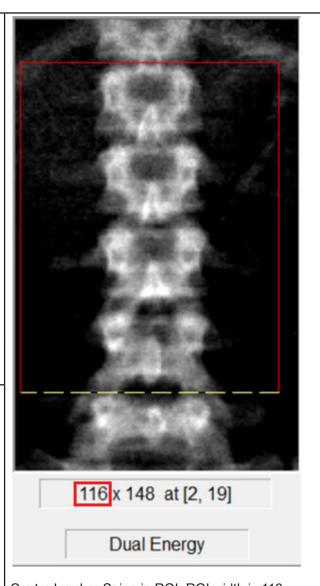
Report Regions Identification



Place top ROI line in joint space between T-12 – L1.



Place bottom ROI line in joint space between L4 – L5.



Center Lumbar Spine in ROI. ROI width is 116.

Spine Analysis Region of Interest

