

APEX X.5.1 DICOM CONFORMANCE STATEMENT

MAN-03649 Rev 002 Page 1 of 115

1. Conformance Statement Overview

This document is the DICOM Conformance Statement for APEX 5.5 software for Hologic QDR Bone Densitometers family. It describes DICOM capabilities of the Apex software and how it conforms to the DICOM 3.0 standard.

Table 1.1 provides an overview of the network services supported by APEX.

Table 1-1.
NETWORK SERVICES

SOP Classes	User of Service (SCU)	Provider of Service (SCP)	
Т	ransfer		
Secondary Capture Image Storage	Option (see Note 1)	See Note 4	
Grayscale Softcopy Presentation State Storage	Option (see Note 1)	No	
Workflow	w Management		
Storage Commitment Push Model	Option (see Note 1)	No	
Modality Worklist	Option (see Note 3)	No	
Modality Performed Procedure Step	Option (see Note 3)	No	
Quer	ry/Retrieve		
Study Root Information Model – FIND	Option (see Note 2)	No	
Study Root Information Model – MOVE	Option (see Note 2)	No	
Notes, Reports, N	Notes, Reports, Measurements Transfer		
Enhanced SR Storage	Option (see Note 1)	No	
Ve	rification		
Verification	Option (see Note 1)	Option (see Note 1)	

Note 1: Secondary Capture Image Storage SCU, Softcopy Grayscale Presentation State Storage, Enhanced SR Storage, and Storage Commitment and Verification services are combined in a separately licensed "DICOM" option.

Note 2: Query/Retrieve service is a separately licensed "Query Retrieve" option.

Hologic, Inc. Page 2 of 115

Note 3: Modality Worklist and Performed Procedure Step services are combined in a separately licensed "Worklist" option.

Note 4: Apex is capable of receiving DICOM files, but it uses only private data and does not store the files.

Hologic, Inc. Page 3 of 115

2. Table of Contents

1. CONFORMANCE STATEMENT OVERVIEW	2
2. TABLE OF CONTENTS	4
INTRODUCTION	6
2.1. Revision History	6
2.2. Audience	6
2.3. Definitions	6
2.4. References	
3. NETWORKING	8
3.1. Implementation Model	8
3.1.1. Application Data Flow	8
3.1.2. Functional Definitions of AEs	
3.1.3. Sequencing of Real-World Activities	14
3.2. AE Specifications	15
3.2.1. Apex Application Entity Specification	
3.3. Network Interfaces	57
3.3.1. Supported Communication Stacks	57
3.3.2. TCP/IP Stack	57
3.3.3. Physical Media Support	57
3.4. Configuration	57
3.4.1. AE Title / Presentation Address Mapping	57
3.4.2. Parameters	59
4. MEDIA INTERCHANGE	65
4.1. Implementation Model	65
4.1.1. Application Data Flow	65
4.1.2. Functional Definition of AEs	65
4.1.3. Sequencing of Real-World Activities	65

4.1.4. File Meta Information	65
4.2. AE Specifications	66
5. SUPPORT OF CHARACTER SETS	66
5.1. Reading Messages	66
5.1.1. Single Byte Character Sets without Code Extensions	66
5.1.2. Multi-Byte Character Sets without Code Extensions	67
5.1.3. Single Byte Character Sets with Code Extensions	67
5.1.4. Multi-Byte Character Sets with Code Extensions	67
5.2. Creating Messages	67
6. SECURITY	68
7. ANNEXES	68
7.1. IOD Contents	68
7.1.1. Created SOP Instances	68
7.1.2. Usage of Attributes from Received IODs	83
7.1.3. Attribute Mapping	84
7.1.4. Coerced/Modified Fields	85
7.2. Data Dictionary of Private Attributes	86
7.3. Coded Terminology and Templates	87
7.4. Grayscale Image Consistency	115
7.5. Standard Extended / Specialized Private SOP Classes	115
7.6. Private Transfer Syntaxes	115

3. Introduction

3.1. Revision History

Document Version	Date of Issue	Author	Description
1.0	02/23/2007	Philip Kupovich	Initial version
1.1	09/10/2007	Philip Kupovich	1. Made the document format DICOM 2007 compliant.
			2. Updated for GSPS, Color DICOM images, and IVA Results.
1.2	02/14/2008	Philip Kupovich	Updated for using Study Description field (0008,1030)
1.3	03/03/2009	Philip Kupovich	Added support of character sets
1.4	02/01/2010	Philip Kupovich	Updated for new use of Modality and Study Description fields, MPPS, and auto-generated Accession Number
1.5	09/30/2010	Philip Kupovich	Excluded unused return keys from worklist query
1.6	07/18/2011	Philip Kupovich	Updated for Structured Reporting
1.7	05/31/2012	Philip Kupovich	Updated for Structured Reporting
1.8	12/17/2012	Philip Kupovich	Added new Structured Report fields
1.9	02/05/2012	Philip Kupovich	Added new MPPS fields for Radiation module
			Added new Structured Report Fields
2.0	09/20/2013	Philip Kupovich	Added MPPS fields for Performed Series Sequence

3.2. Audience

This document is intended for hospital staff, health system integrators, software designers or implementers. It is assumed that the reader has a working understanding of DICOM.

3.3. Definitions

This section provides the definitions of terms, acronyms, and abbreviations that are used throughout the document.

Hologic, Inc. Page 6 of 115

DICOM Digital Imaging and Communication in Med	icine, a standard on
--	----------------------

image communications in medical applications

HIS Hospital Information System

RIS Radiology Information System

AE Application Entity
SCU Service Class User

SCP Service Class Provider

SOP Service-Object Pair, a definition of an information object (like an

image) and a service (like storage) that can be performed for the

object

VR Value Representation, a data encoding method in DICOM

UID Unique Identifier

DIMSE DICOM Message Service Element

TCP/IP Transmission Control Protocol / Internet Protocol, a widely used

computer networking protocol

MWL Modality Worklist

MPPS Modality Performed Procedure Step
GSPS Softcopy Grayscale Presentation State

IVA Instant Vertebral Assessment

SR Structured Reporting

3.4. References

1. American College of Radiology - National Electrical Manufacturers Association (ACR-NEMA) Digital Imaging and Communications in Medicine V3.0-2007.

Hologic, Inc. Page 7 of 115

4. Networking

- 4.1. Implementation Model
- 4.1.1. Application Data Flow

Hologic, Inc. Page 8 of 115

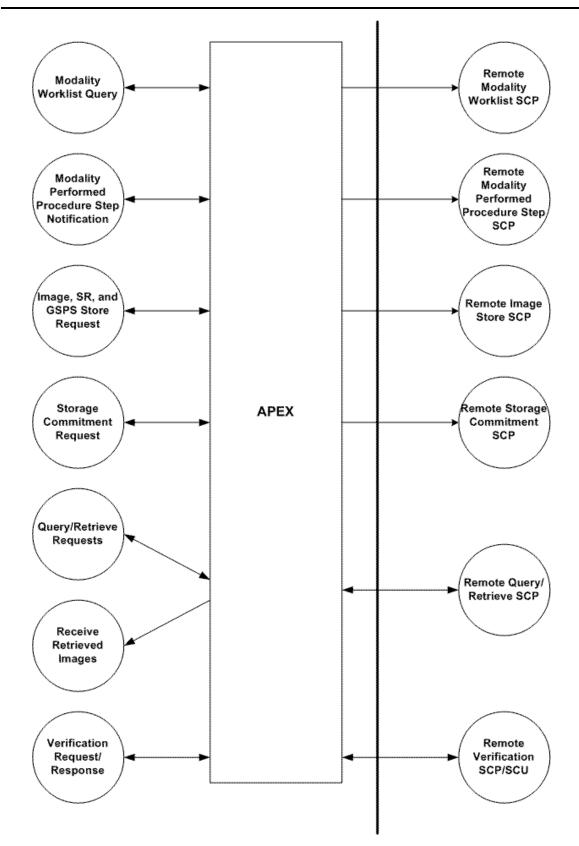


Figure 4.1-1. Application Data Flow Diagram

Hologic, Inc. Page 9 of 115

4.1.1.1. Storage

- 1. Apex AE generates a DICOM file and stores it locally.
- 2. Apex AE initiates an association with remote Storage SCP.
- 3. Apex AE pushes the file to the remote Storage SCP using C-STORE command, and then closes the association.

4.1.1.2. Storage Commitment

- 1. Apex AE initiates an association with remote Storage Commitment SCP.
- 2. Apex AE sends a Storage Commitment request to the remote Storage Commitment SCP using N-ACTION command, and then closes the association.
- 3. The remote Storage Commitment SCP initiates an association with APEX AE and uses N-EVENT-REPORT command to send a notification about Storage Commitment results, and then closes the association.

4.1.1.3. Modality Worklist

- 1. Apex AE initiates an association with remote Modality Worklist SCP.
- 2. Apex AE queries the Modality Worklist SCP to obtain Modality Worklist information using C-FIND command, and then closes the association.
- 3. Apex AE stores obtained Modality Worklist information in the local database.

4.1.1.4. Modality Performed Procedure Step

- 1. Apex AE initiates an association with remote Modality Performed Procedure Step SCP.
- 2. Apex AE notifies the MPPS SCP about started procedure using N-CREATE command, and then closes the association.
- 3. Apex AE initiates an association with remote MPPS SCP.
- 4. Apex AE notifies the MPPS SCP about completed or canceled procedure using N-SET command, and then closes the association.

4.1.1.5. Query/Retrieve

- 1. Apex AE initiates an association with remote Query/Retrieve SCP.
- 2. Apex AE queries the Query/Retrieve SCP to obtain the information about studies using C-FIND command, and then closes the association.
- 3. Apex AE initiates an association with remote Query/Retrieve SCP.
- 4. Apex AE sends a retrieve request using C-MOVE command.

Hologic, Inc. Page 10 of 115

- 5. Apex AE receives incoming C-STORE requests, extracts Apex scan data contained in a private group, and discards the rest of the DICOM message.
- 6. Apex AE closes the association.

4.1.1.6. Verification SCU

- 1. Apex AE initiates an association with remote Verification SCP.
- 2. Apex AE verifies the DICOM connectivity using C-ECHO command.
- 3. Apex AE closes the association.

4.1.1.7. Verification SCP

- 1. Remote Verification SCU initiates an association with APEX AE.
- 2. Remote Verification SCU verifies the DICOM connectivity using C-ECHO command.
- 3. Remote Verification SCU closes the association.

4.1.2. Functional Definitions of AEs

4.1.2.1. Functional Definition of Apex Application Entity

4.1.2.1.1. Storage SCU

The user initiates sending DICOM files via the user interface. In addition to the image files, Apex AE may automatically generate GSPS files and IVA Results files for IVA scans, based on the configuration settings. SR files may be generated along with corresponding image files, or separately. Apex AE generates DICOM files, stores them locally, and puts corresponding entries in the queue. Immediately after this, it tries to send the files to specified Storage SCPs. In case of failure, it will retry sending files according to the configured queue settings. The user can monitor status of each queue entry, delete entries from the queue, and access the history via the user interface.

Storage SCPs may also be selected as Apex scan archive locations. In this case DICOM files will also include private Apex scan data, for subsequent restoring using the Query/Retrieve service. The SCP network parameters and study DICOM information associated with an Apex scan will be saved in the local database, to be able to locate a scan and perform Retrieve without preceding Query.

Hologic, Inc. Page 11 of 115

4.1.2.1.2. Storage Commitment

If given DICOM Storage destination is configured in Apex to use Storage Commitment, then upon successful completion of Storage request, Apex AE writes a queue entry for the sent DICOM file. Upon next iteration of the queue execution, Apex AE issues Storage Commitment request. In case of failure, it will retry according to the configured queue settings. The user can monitor status of each queue entry and access the history via the user interface.

4.1.2.1.3. Modality Worklist

Worklist query may start automatically according to the configured schedule, or may be initiated by the user. Upon successful query, received results are stored in the local database and are accessible by the user via the user interface.

During receiving the worklist response items are counted and the query processing is stopped if the configurable limit of items is reached. The Worklist results older than configured number of days will be cleared with the next Worklist update.

In case of failure of scheduled automatic query, the Apex AE will retry it according to configured settings. In case of failure of user-initiated query, no retry attempts will be made.

4.1.2.1.4. Modality Performed Procedure Step

The Apex AE performs the creation of a MPPS Instances automatically whenever images are acquired, if all of the following conditions are met:

- MPPS is enabled
- Images are acquired for a study selected from Worklist

After all images for a study are acquired, or the acquisition is aborted, the Apex AE automatically issues corresponding "Complete" or "Discontinued" update.

In case of failure, the Apex AE will retry the entire flow according to the configuration settings.

4.1.2.1.5. Query/Retrieve

4.1.2.1.5.1. Query

The user can initiate the query. Query is performed on Study level. Upon receipt of a successful response from the SCP, the Apex AE displays the received results.

Hologic, Inc. Page 12 of 115

4.1.2.1.5.2. Retrieve

The user initiates the retrieve operation. For retrieve parameters, the Apex application may either use the study information obtained from the query, or use the information previously saved in the local database at the time when images were sent to a remote SCP. In first case, the Retrieve operation is performed on Study level, and in second case on Series level. The Apex AE Title is specified as Move Destination.

4.1.2.1.5.3. Receive Data

Upon startup, Apex application listens for incoming association requests. Upon receiving and accepting a C-STORE request, the application parses received DICOM message. If the message contains private Apex scan data, the application extracts it and restores Apex scan into the system. The rest of the DICOM message content is discarded.

4.1.2.1.6. Verification SCU

The user may send a verification request to any SCP the Apex AE is configured to use.

4.1.2.1.7. Verification SCP

The Apex application listens for incoming verification requests. Upon receiving a request, it sends back a response.

Hologic, Inc. Page 13 of 115

4.1.3. Sequencing of Real-World Activities

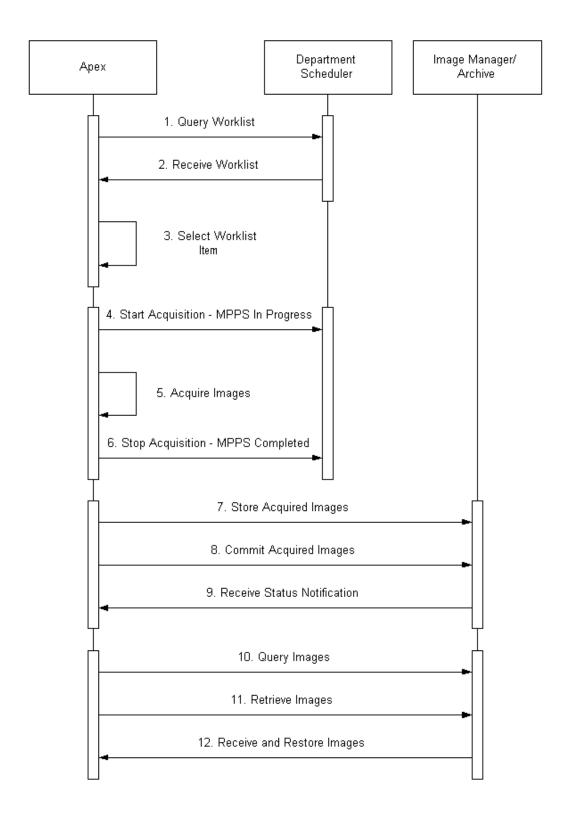


Figure 4.1-2. Sequencing of real-world activities

Hologic, Inc. Page 14 of 115

Following steps may be performed under normal scheduled workflow conditions:

- 1. Query Modality Worklist
- 2. Receive Modality Worklist
- 3. Select a procedure from Worklist
- 4. Start image acquisition. Send MPPS In Progress only if:
 - a. Procedure is obtained from Worklist, and not entered manually
 - b. Apex field "Study name" (mapped to a certain Worklist attribute) contains study name that is also configured as one of the available exam types in Apex.
- 5. Acquire images
- 6. Stop image acquisition. If MPPS In Progress was sent, then send MPPS Completed or Discontinued:
 - a. Send MPPS Completed if all scans configured for that Apex exam type are performed
 - b. Send MPPS Discontinued if not all scans configured for that Apex exam type are performed
- 7. Store acquired images
- 8. Commit acquired images, if configured so
- 9. Receive notification report about commitment status
- 10. Query images
- 11. Retrieve images
- 12. Receive images. Restore images if they contain Apex scan data.

4.2. AE Specifications

4.2.1. Apex Application Entity Specification

4.2.1.1. SOP Classes

Apex application provides Standard Conformance to the following DICOM V3.0 SOP Classes:

Table 4.2-1. SOP Classes

SOP Class Name	SOP Class UID	SC	
SOI Class Name	SOI Class OID	SC II	l

SC

Hologic, Inc. Page 15 of 115

Modality Worklist Information Model - FIND	1.2.840.10008.5.1.4.31	Yes	No
Modality Performed Procedure Step	1.2.840.10008.3.1.2.3.3	Yes	No
Secondary Capture Image Storage	1.2.840.10008.5.1.4.1.1.7	Yes	No
Grayscale Softcopy Presentation State Storage	1.2.840.10008.5.1.4.1.1.11.1	Yes	No
Storage Commitment Push Model	1.2.840.10008.1.20.1	Yes	No
Study Root Query/Retrieve Model – FIND	1.2.840.10008.5.1.4.1.2.2.1	Yes	No
Study Root Query/Retrieve Model - MOVE	1.2.840.10008.5.1.4.1.2.2.2	Yes	No
Enhanced SR Storage	1.2.840.10008.5.1.4.1.1.88.22	Yes	No
Verification	1.2.840.10008.1.1	Yes	Yes

4.2.1.2. Association Policies

4.2.1.2.1. General

The DICOM standard application context name for DICOM 3.0 is always proposed:

Table 4.2-2.
DICOM Application Context

Application Context Name	1.2.840.10008.3.1.1.1
II	

4.2.1.2.2. Number Of Associations

Maximum number of simultaneous associations initiated for each activity:

Table 4.2-3.

Number of Initiated Associations

1 tulibel of illitiated hispociations	
Storage SCU	1
Storage Commitment SCU	1
Query Retrieve SCU	1
Worklist SCU	1
MPPS SCU	1
Verification SCU	1

Hologic, Inc. Page 16 of 115

Maximum number of accepted simultaneous associations:

Table 4.2-3.

Number of Accepted Associations

Number of associations	20 (configurable)
------------------------	-------------------

4.2.1.2.3. Asynchronous Nature

The Apex AE does not support asynchronous communications.

Table 4.2-4.

Asynchronous Nature

Maximum number of outstanding	1
asynchronous transactions	

4.2.1.2.4. Implementation Identifying Information

The Implementation Identifying Information for the Apex AE is:

Table 4.2-5.

Implementation Identifying Information

Implementation Class UID	1.2.840.113850
Implementation Version Name	Apex3.4

4.2.1.3. Association Initiation Policy

4.2.1.3.1. Activity – Send Images

4.2.1.3.1.1. Description and Sequencing of Activities

A user can select scans and request them to be sent to multiple destinations (images and/or SRs). Based on the configuration settings, additional IVA Results file and GSPS file may be automatically generated for IVA scans. Each request is forwarded to the send queue and processed individually. If GSPS file is generated along with image file, both files are treated as one queue entry. If IVA Results file is generated, it is treated as a

Hologic, Inc. Page 17 of 115

separate queue entry. If the same scan is requested to be sent to multiple destinations, there is a separate queue entry for each destination. Each request is processed immediately after forwarding to the send queue. Requests are processed in the same order as they were initially entered. For image/GSPS files pair, a GSPS file is attempted to be sent only after the image file was successfully sent.

The Apex AE initiates an association with Storage SCP AE specified in the first queue entry, and sends files using C-STORE Request. For the subsequent queue entries, the Apex AE issues C-STORE Requests over the same association as long as each following queue entry specifies the same Storage SCP AE. If an entry specifies a different AE, Apex closes the current association and opens a new one with specified new Storage SCP.

If an association cannot be established with the Storage SCP, or if the C-STORE Response from the Storage SCP contains a status other than Success or Warning, the related send queue entry is marked as pending. The Apex AE will retry sending files for pending queue entries according to the configured settings. For image/GSPS file pair, if an image file was successfully sent, and sending the GSPS file failed, the Apex AE will retry to send only the GSPS file.

After exercising maximum number of attempts to send files for a queue entry, the entry is marked as failed, and no further attempts will be performed.

Hologic, Inc. Page 18 of 115

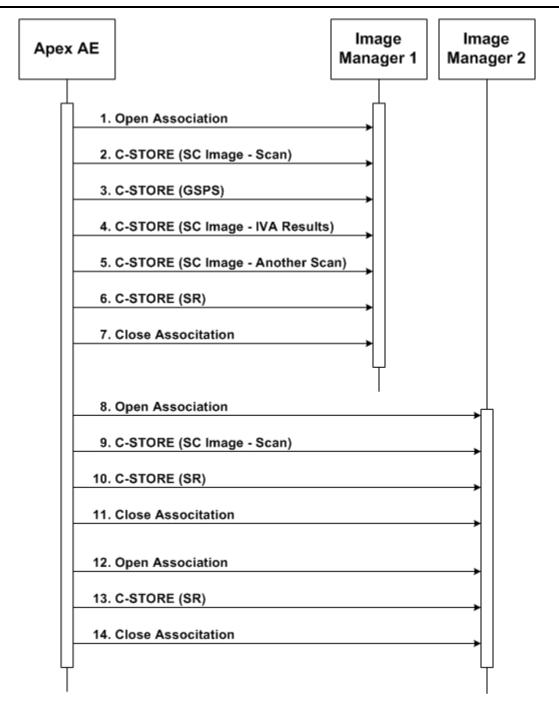


Figure 4.2-1. Sequencing of Activity – Send Images

A possible sequence of interactions between the Apex AE and an Image Manager (e.g. a storage or archive device supporting the Storage SOP Classes as an SCP) is illustrated in Figure 4.2-1:

1. The Apex AE opens an association with the Image Manager.

Hologic, Inc. Page 19 of 115

- 2. An SC image for acquired scan is transmitted to the Image Manager using a C-STORE request and the Image Manager replies with a C-STORE response (status success).
- 3. A GSPS instance is transmitted to the Image Manager using a C-STORE request and the Image Manager replies with a C-STORE response (status success).
- 4. An SC image for IVA Results is transmitted to the Image Manager using a C-STORE request and the Image Manager replies with a C-STORE response (status success).
- 5. An SC image for another acquired scan is transmitted to the Image Manager using a C-STORE request and the Image Manager replies with a C-STORE response (status success).
- 6. A matching SR instance is transmitted to the Image Manager using a C-STORE request and the Image Manager replies with a C-STORE response (status success).
- 7. The Apex AE closes the association with the Image Manager.
- 8. The Apex AE opens an association with another Image Manager.
- 9. An SC image for acquired scan is transmitted to the Image Manager using a C-STORE request and the Image Manager replies with a C-STORE response (status success).
- 10. A matching SR instance is transmitted to the Image Manager using a C-STORE request and the Image Manager replies with a C-STORE response (status success).
- 11. The Apex AE closes the association with the Image Manager.
- 12. The Apex AE opens an association with Image Manager.
- 13. An SR instance (without a matching SC image) is transmitted to the Image Manager using a C-STORE request and the Image Manager replies with a C-STORE response (status success).
- 14. The Apex AE closes the association with the Image Manager.

NOTE: Many other message sequences are possible depending on the number of scans to be stored, scan types, number of destinations, and configuration settings.

4.2.1.3.1.2. Proposed Presentation Contexts

Table 4.2-6.

Proposed Presentation Contexts for Activity – Send Images					
Abstract Syntax	Transfer Syntax	Role	Extended		

Hologic, Inc. Page 20 of 115

Name	UID	Name List	UID List		Negotiation
Secondary Capture Image Storage	1.2.840.10008.5.1.4.1. 1.7	Implicit VR Little Endian	1.2.840.10008.1.	SCU	None
		Explicit VR Little Endian	1.2.840.10008.1. 2.1		
		Explicit VR Big Endian	1.2.840.10008.1. 2.2		
Grayscale Softcopy Presentation State	1.2.840.10008.5.1.4.1. 1.11.1	Implicit VR Little Endian	1.2.840.10008.1.	SCU	None
Storage		Explicit VR Little Endian	1.2.840.10008.1. 2.1		
		Explicit VR Big Endian	1.2.840.10008.1. 2.2		
Enhanced SR Storage	1.2.840.10008.5.1.4.1. 1.88.22	Implicit VR Little Endian	1.2.840.10008.1.	SCU	None
		Explicit VR Little Endian	1.2.840.10008.1. 2.1		
		Explicit VR Big Endian	1.2.840.10008.1. 2.2		

4.2.1.3.1.3. SOP Specific Conformance

The behavior of Apex AE when encountering status codes in a C-STORE response is summarized in the table below:

Hologic, Inc. Page 21 of 115

Table 4.2-7.
C-STORE Response Status Handling Behavior

Service Status	Further Meaning	Error Code	Behavior
Success	Success	0000	Job is marked as successful
Warning	Coercion of data elements	B000	Job is marked as successful
Warning	Data set does not match SOP class	B007	Job is marked as successful
Warning	Elements discarded	B006	Job is marked as successful
Any other	status codes		Job is marked as pending. Status code and contents of the Error Comment attribute (0000,0902) (if present) is logged and accessible via the UI. Further retry attempts will be made until maximum retry number is reached, after which the job is marked as failed.

The behavior of Apex AE during communication failure is summarized in the table below:

Table 4.2-8.

Communication Failure Behavior

Exception	Behavior
Association cannot be established	Job is marked as pending. Failure reason is
Timeout	logged. Further retry attempts will be made
Association aborted by the SCP or network layers	until maximum retry number is reached, after which the job is marked as failed.

4.2.1.3.2. Activity – Send Storage Commitment Request

4.2.1.3.2.1. Description and Sequencing of Activities

After a scan image and/or SR (and a GSPS instance and an IVA Results image for IVA scans - if configured) are successfully sent to a destination, and the Apex AE is configured to treat this destination as Storage Commitment SCP, the Apex AE creates corresponding entries in the Storage Commitment queue. A separate queue entry is

Hologic, Inc. Page 22 of 115

created for each sent DICOM file. (I.e. if files sent for a scan are image, GSPS, and IVA Results, then 3 independent queue entries will be created).

The Storage Commitment queue processing starts recurrently according to the configured time interval. All new entries (created between two queue runs) and existing pending entries are processed at that time. Queue entries are processed in the same order as they were initially entered.

The Apex AE issues Storage Commitment Requests using N-ACTION command. Each request is issued in a separate association. The Apex AE does not process N-EVENT-REPORT messages within the same association as N-ACTION Requests. N-EVENT-REPORT messages are processed in separate associations initiated by the SCP.

If an association cannot be established with the Storage Commitment SCP, the related queue entry is marked as pending. The Apex AE will retry sending Storage Commitment Requests for pending queue entries according to the configured settings. After exercising maximum number of retry attempt, the entry is marked as failed, and no further attempts will be performed.

Upon receiving the N-ACTION Response containing status Success, the entry is marked to wait for corresponding N-EVENT-REPORT results. If N-ACTION Response containing status other than Success, the entry is marked as failed and no further retry attempts will be performed.

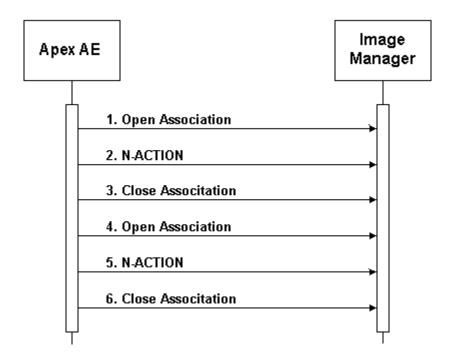


Figure 4.2-2. Sequencing of Activity – Storage Commitment

Hologic, Inc. Page 23 of 115

A possible sequence of interactions between the Apex AE and an Image Manager (e.g. a storage or archive device supporting the Storage Commitment SOP Classes as an SCP) is illustrated in Figure 4.2-1:

- 1. The Apex AE opens an association with the Image Manager.
- 2. An N-ACTION request is transmitted to the Image Manager to obtain storage commitment of previously transmitted SC images and GSPS instances. The Image Manager replies with a N-ACTION response indicating the request has been received and is being processed.
- 3. The Apex AE closes the association with the Image Manager.
- 4. The Apex AE opens another association with the Image Manager.
- 5. An N-ACTION request is transmitted to the Image Manager to obtain storage commitment of previously transmitted SC images and GSPS instances. The Image Manager replies with a N-ACTION response indicating the request has been received and is being processed.
- 6. The Apex AE closes the association with the Image Manager.

NOTE: Many other message sequences are possible depending on the number of SC images and GSPS instances to commit and configuration settings.

4.2.1.3.2.2. Proposed Presentation Contexts

Table 4.2-9.

Proposed Presentation Contexts for Activity – Send Storage Commitment Request

Troposcu Tresentation Contexts for Metrity			bena biorage com		request
Abs	ostract Syntax Transfer Syntax		Role	Extended	
Name	UID	Name List	UID List		Negotiatio n
Storage Commitment Push Model	1.2.840.10008.1.20.1	Implicit VR Little Endian Explicit VR Little Endian	1.2.840.10008.1.2 1.2.840.10008.1.2.1	SCU	None
		Explicit VR Big Endian	1.2.840.10008.1.2.2		

Hologic, Inc. Page 24 of 115

4.2.1.3.2.3. SOP Specific Conformance

The behavior of Apex AE when encountering status codes in a C-STORE response is summarized in the table below:

Table 4.2-10.

C-STORE Response Status Handling Behavior

Service Status	Further Meaning	Error Code	Behavior
Success	Success	0000	Start waiting for incoming N-EVENT-REPORT message
Any other	status codes		Job is marked as failed. Status code and contents of the Error Comment attribute (0000,0902) (if present) is logged and accessible via the UI. No further retry attempts will be performed.

The behavior of Apex AE during communication failure is summarized in the table below:

Table 4.2-11.

Communication Failure Behavior

Exception	Behavior
Association cannot be established	Job is marked as pending. Failure reason is
Timeout	logged. Further retry attempts will be made
Association aborted by the SCP or network layers	until maximum retry number is reached, after which the job is marked as failed.

The Apex AE may issue N-ACTION Requests using Image-By-Image or Batch mode, according to the configuration settings. In Image-By-Image mode, a separate N-ACTION Request is issued for each SC image or GSPS instance. In Batch mode, an N-ACTION request is issued for a group of SC images and GSPS instances. If Batch mode is selected, then all images and GSPS instances sent for a group of scans selected by the user during a single DICOM Send operation, have the same Transaction UID (0008,1195) and are included into one N-ACTION Request.

4.2.1.3.3. Activity – Worklist Update

Hologic, Inc. Page 25 of 115

4.2.1.3.3.1. Description and Sequencing of Activities

The request for a Worklist Update is initiated by user interaction, i.e. pressing the buttons "Query" or "Detailed Query", or automatically according to the schedule, configurable by the user. With "Query" the automated query mechanism is performed immediately on request, while with "Detailed Query" a dialog to enter search criteria is opened and an interactive query can be performed.

The interactive Worklist Query will display a dialog for entering data as search criteria: Accession Number, Requested Procedure ID, Patient ID, and Patient Name. When the query is started on user request, only the data from the dialog will be inserted as matching keys into the query.

With automated worklist queries (including initiated by pressing the "Query" button) the Apex AE always requests all items for a procedure date range, Modality, and Scheduled Station AE Title. Each of these parameters is configurable by the user.

Upon initiation of the request, the Apex AE will build an identifier for the C-FIND request, will initiate an association to send the request and will wait for Worklist responses. After retrieval of each response, the Apex AE will access the local database to add or update patient demographic and procedure data. To protect the system from overflow, the Apex AE will limit the number of processed worklist responses to a configurable maximum. During receiving the worklist response items are counted and the query processing is stopped, by closing the association if the configurable limit of items is reached.

The Worklist results older than configured number of days will be cleared with the next Worklist update.

The Apex AE will initiate an association in order to issue a C-FIND request according to the Modality Worklist Information Model.

Hologic, Inc. Page 26 of 115

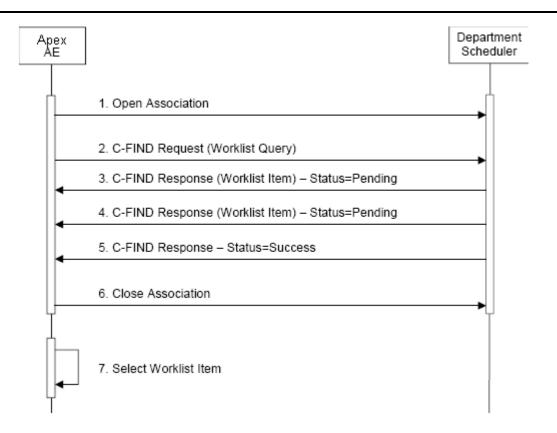


Figure 4.2-3. Sequencing of Activity – Worklist Update

A possible sequence of interactions between the Apex AE and a Departmental Scheduler (e.g. a device such as a RIS or HIS which supports the Modality Worklist SOP Class as an SCP) is illustrated in the Figure above:

- 1. The Apex AE opens an association with the Departmental Scheduler.
- 2. The Apex AE sends a C-FIND request to the Departmental Scheduler containing the Worklist Query attributes.
- 3. The Departmental Scheduler returns a C-FIND response containing the requested attributes of the first matching Worklist Item.
- 4. The Departmental Scheduler returns another C-FIND response containing the requested attributes of the second matching Worklist Item.
- 5. The Departmental Scheduler returns another C-FIND response with status Success indicating that no further matching Worklist Items exist. This example assumes that only 2 Worklist items match the Worklist Query.
- 6. The Apex AE closes the association with the Departmental Scheduler.
- 7. The user selects a Worklist Item from the Worklist and prepares to acquire new images.

Hologic, Inc. Page 27 of 115

4.2.1.3.3.2. Proposed Presentation Contexts

Table 4.2-12.

Proposed Presentation Contexts for Activity – Worklist Update

A	Abstract Syntax		Transfer Syntax		Extended
Name	UID	Name List	UID List		Negotiation
Modality Worklist Find	1.2.840.10008.5.1.4.31	Implicit VR Little Endian Explicit VR	1.2.840.10008.1.2	SCU	None
		Explicit VR Big Endian	1.2.840.10008.1.2.2		

4.2.1.3.3.3. SOP Specific Conformance

The following table describes the Apex AE behavior depending on Status Codes of messages received from the Worklist SCP.

Table 4.2-13.
C-FIND Response Status Handling Behavior

Status	Status Code	Meaning	Apex Behavior
Success	0000	Matching is complete – No final Identifier is supplied	Completes retrieving of matches
Pending	FF00	Matches are continuing – Current Match is supplied and any Optional Keys were supported in the same manner as Required Keys	Receiving of matches continues
Pending (No Optional Key	FF01	Matches are continuing – Warning that one or more Optional Keys	Receiving of matches continues without any

Hologic, Inc. Page 28 of 115

Support)		were not supported for existence for this Identifier	warnings or errors
Other	Other	All other Status Codes	Terminates receiving of matches. Status code and contents of the Error Comment attribute (0000,0902) (if present) is logged.
			If the query was initiated by the user, a failure message will be displayed.
			Matches received prior to this code are handled normally.

The behavior of Apex AE during communication failure is summarized in the table below:

Table 2-14.

Communication Failure Behavior

Exception	Behavior
Association cannot be established	Failure reason is logged.
	If query was initiated by the user, a failure message is displayed and no further retries will be made.
	If automatic query, no message displayed, and further retries will be made according to the configuration settings.
Timeout	Failure reason is logged.
Association aborted by the SCP or network layers	If query was initiated by the user, a failure message is displayed and no further retries will be made.
	If automatic query, no message displayed, and further retries will be made according to the configuration settings.
	Matches received prior to the failure are handled normally.
Receiving an invalid response or could not read the response	Error is logged, processing of bad response message is skipped, and the Apex proceeds to the next message.

Hologic, Inc. Page 29 of 115

Acquired images will always use the Study Instance UID specified for the Scheduled Procedure Step (if available). If an acquisition is unscheduled, a Study Instance UID will be generated locally.

The Table below provides a description of the Apex AE Worklist Request Identifier and specifies the attributes that are copied into the images. Unexpected attributes returned in a C-FIND response are ignored. Requested return attributes not supported by the SCP are set to have no value.

Table 4.2-15.

Worklist Request Identifier

Attribute Name	Tag	VR	M	Q	D	IOD		
Scheduled Procedure Step Module								
Scheduled Procedure Step Sequence	(0040,0100)	SQ						
>Scheduled Station AE Title	(0040,0001)	AE	S		X			
>Scheduled Station Name	(0040,0010)	SH						
>Scheduled Procedure Step Location	(0040,0011)	SH			X			
>Scheduled Procedure Step Start Date	(0040,0002)	DA	R		X			
>Scheduled Procedure Step Start Time	(0040,0003)	TM						
>Scheduled Procedure Step End Date	(0040,0004)	DA						
>Scheduled Procedure Step End Time	(0040,0005)	TM						
>Scheduled Performing Physician's Name	(0040,0006)	PN			X			
>Scheduled Procedure Step Description	(0040,0007)	LO			X	X		
>Scheduled Protocol Code Sequence	(0040,0008)	SQ			X			
>Scheduled Procedure Step ID	(0040,0009)	SH				X		
>Scheduled Procedure Step Status	(0040,0020)	CS						
>Comments on the Scheduled Procedure Step	(0040,0400)	LT						
>Modality	(0008,0060)	CS	S			X		
>Requested Contrast Agent	(0032,1070)	LO						
>Pre-Medication	(0040,0012)	LO						
Requested Procedure Module								
Requested Procedure ID	(0040,1001)	SH	*	X		X		
Reason for the Requested Procedure	(0040,1002)	LO						

Hologic, Inc. Page 30 of 115

			1					
Requested Procedure Comments	(0040,1400)	LT			X			
Requested Procedure Code Sequence	(0032,1064)	SQ			X			
Study Instance UID	(0020,000D)	UI				X		
Referenced Study Sequence	(0008,1110)	SQ						
Requested Procedure Description	(0032,1060)	LO			X			
Requested Procedure Priority	(0040,1003)	SH						
Patient Transport Arrangements	(0040,1004)	LO						
Requested Procedure Location	(0040,1005)	LO						
Confidentiality Code	(0040,1008)	LO						
Reporting Priority	(0040,1009)	SH						
Names of Intended Recipients of Results	(0040,1010)	PN			X			
Imaging Service Request Module								
Imaging Service Request Comments	(0040,2400)	LT			X			
Requesting Physician	(0032,1032)	PN			X			
Referring Physician's Name	(0008,0090)	PN						
Requesting Service	(0032,1033)	LO			X			
Accession Number	(0008,0050)	SH	*	X	X	X		
Issue Date of Imaging Service Request	(0040,2004)	DA						
Issue Time of Imaging Service Request	(0040,2005)	TM						
Placer Order Number	(0040,2016)	LO						
Filler Order Number	(0040,2017)	LO						
Order entered by	(0040,2008)	PN						
Order Enterer's Location	(0040,2009)	SH						
Order Callback Phone Number	(0040,2010)	SH						
Visit Identification Module								
Institution Name	(0008,0080)	LO						
Institution Address	(0008,0081)	ST						
Institution Code Sequence	(0008,0082)	SQ						
Admission ID	(0038,0010)	LO						
Issuer of Admission ID	(0038,0011)	LO						
Visit Status Module								

Hologic, Inc. Page 31 of 115

Visit Status ID	(0038,0008)	CS						
Current Patient Location	(0038,0300)	LO			X			
Patient's Institution Residence	(0038,0400)	LO						
Visit Comments	(0038,4000)	LT						
Visit Admission Module								
Referring Physician's Name	(0008,0090)	PN						
Referring Physician's Address	(0008,0092)	ST						
Referring Physician's Telephone Numbers	(0008,0094)	SH						
Admitting Diagnoses Description	(0008,1080)	LO						
Admitting Diagnoses Code Sequence	(0008,1084)	SQ						
Route of Admissions	(0038,0016)	LO						
Admitting Date	(0038,0020)	DA						
Admitting Time	(0038,0021)	TM						
Visit Relations	ship Module							
Referenced Patient Sequence	(0008,1120)	SQ						
Patient Identific	ation Module							
Patient's Name	(0010,0010)	PN	*	X				
Patient ID	(0010,0020)	LO	*	X				
Issuer of Patient ID	(0010,0021)	LO						
Other Patient IDs	(0010,1000)	LO		X		X		
Other Patient Names	(0010,1001)	PN						
Patient's Birth Name	(0010,1005)	PN						
Patient's Mother's Birth Name	(0010,1060)	PN						
Medical Record Locator	(0010,1090)	LO						
Patient Demographic Module								
Patient's Age	(0010,1010)	AS						
Occupation	(0010,2180)	SH						
Confidentiality Constraint on Patient Data Description	(0040,3001)	LO						
Patient's Birth Date	(0010,0030)	DA			X			
Patient's Birth Time	(0010,0032)	TM						
Patient's Sex	(0010,0040)	CS			X			

Hologic, Inc. Page 32 of 115

Patient's Insurance Plan Code Sequence	(0010,0050)	SQ					
Patient's Size	(0010,1020)	DS					
Patient's Weight	(0010,1030)	DS					
Patient's Address	(0010,1040)	LO					
Military Rank	(0010,1080)	LO					
Branch of Service	(0010,1081)	LO					
Country of Residence	(0010,2150)	LO					
Region of Residence	(0010,2152)	LO					
Patient's Telephone Numbers	(0010,2154)	SH					
Ethnic Group	(0010,2160)	SH			X		
Patient's Religious Preference	(0010,21F0)	LO					
Patient Comments	(0010,4000)	LT			X		
Patient Medical Module							
Medical Alerts	(0010,2000)	LO			X		
Contrast Allergies	(0010,2110)	LO					
Smoking Status	(0010,21A0)	CS					
Pregnancy Status	(0010,21C0)	US			X		
Last Menstrual Date	(0010,21D0)	DA					
Special Needs	(0038,0050)	LO					
Patient State	(0038,0500)	LO					
Patient Relationship Module							
Referenced Visit Sequence	(0008,1125)	SQ					
Referenced Patient Alias Sequence	(0038,0004)	SQ					

The above table should be read as follows:

- Attribute Name: Attributes supported to build an Apex Modality Worklist Request Identifier.
- **Tag**: DICOM tag for this attribute.
- **VR**: DICOM VR for this attribute.
- M: Matching keys for Worklist Update. A "S" will indicate that Apex will supply an attribute value for Single Value Matching, a "R" will indicate Range Matching and a "*" will denote wildcard matching..

Hologic, Inc. Page 33 of 115

- **Q**: Interactive Query Key. An "x" " will indicate that Apex will supply this attribute as matching key, if entered in the Detailed Worklist Query dialog.
- **D**: Displayed keys. An "x" indicates that this worklist attribute is displayed to the user. (Also see note 1 below.)
- **IOD**: An "x" indicates that this Worklist attribute is included into all Object Instances created during performance of the related Procedure Step. (Also see note 2 below.)

Note 1. There are fields displayed by Apex, that can be mapped to any of the Worklist Return Keys:

- Patient Name
- Patient ID
- Patient ID2
- Ethnicity
- Patient Date of Birth
- Sex
- Patient Weight
- Patient Height
- Referring Physician
- Procedure Code
- Study Name
- Start Date
- 3 HL7 fields

The Patient ID filed serves for Apex as a primary key to identify a patient, so it should be mapped to an attribute containing unique value for each patient, typically Patient ID attribute (0010,0020).

Note 2. There are fields included by Apex into Object Instances that can be mapped to any of the Worklist Return Keys:

- Patient Name
- Patient ID
- Ethnicity
- Patient Date of Birth
- Patient Sex
- Referring Physician

Hologic, Inc. Page 34 of 115

Note 3. All attributes other than Matching Keys serve as Return Keys. In addition, all Matching Keys without assigned values also serve as Return Keys.

Note 4. There is a field used by Apex as a primary key to identify a procedure. It is configurable to use Accession Number (0008,0050) or Study Instance UID (0008,1110) attribute.

4.2.1.3.4. Activity – Acquire Images

4.2.1.3.4.1. Description and Sequencing of Activities

An MPPS SOP Instance is created when the user starts acquiring images for a study selected from Worklist. (See section 4.1.2.1.4 for description of the conditions). The Apex AE initiates an association with MPPS SCP, issues N-CREATE Request with status "IN PROGRESS", and closes the association.

An MPPS SOP Instance is updated when the user acquires all images for a study ("COMPLETED") or aborts the study ("DISCONTINUED"). The Apex AE initiates an association with MPPS SCP, issues N-SET Request with status "IN PROGRESS", and closes the association.

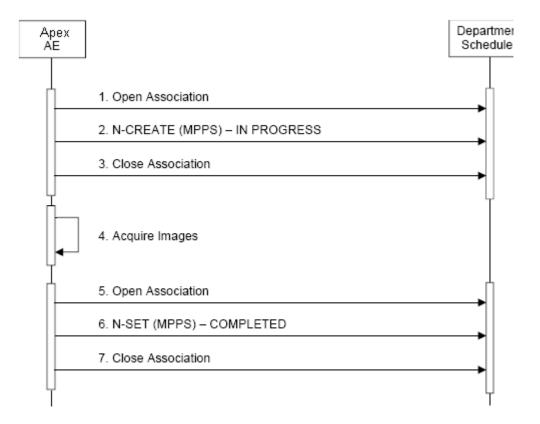


Figure 4.2-4. Sequencing of Activity – Acquire Images

Hologic, Inc. Page 35 of 115

A possible sequence of interactions between the Apex AE and a Departmental Scheduler (e.g. a device such as a RIS or HIS which supports the MPPS SOP Class as an SCP) is illustrated in Figure 4.2-4:

- 1. The Apex AE opens an association with the Departmental Scheduler.
- 2. The Apex AE sends an N-CREATE request to the Departmental Scheduler to create an MPPS instance with status of "IN PROGRESS" and create all necessary attributes. The Departmental Scheduler acknowledges the MPPS creation with an N-CREATE response (status success).
- 3. The Apex AE closes the association with the Departmental Scheduler.
- 4. All images are acquired and stored in the local database.
- 5. The Apex AE opens an association with the Departmental Scheduler.
- 6. The Apex AE sends an N-SET request to the Departmental Scheduler to update the MPPS instance with status of "COMPLETED" and set all necessary attributes. The Departmental Scheduler acknowledges the MPPS update with an N-SET response (status success).
- 7. The Apex AE closes the association with the Departmental Scheduler.

4.2.1.3.4.2. Proposed Presentation Contexts

Table 4.2-16.

Proposed Presentation Contexts for Activity – Acquire Images

Ab	Abstract Syntax		Transfer Syntax		Extended	
Name	UID	Name List	UID List		Negotiation	
Modality Performed Procedure Step	1.2.840.10008.3.1.2. 3.3	Implicit VR Little Endian Explicit VR Little Endian	1.2.840.10008.1.2	SCU	J None	
		Explicit VR Big Endian	1.2.840.10008.1.2.2			

Hologic, Inc. Page 36 of 115

4.2.1.3.4.3. SOP Specific Conformance

The following table describes the Apex AE behavior depending on Status Codes of messages received from the MPPS SCP.

Table 4.2-17.

N-CREATE / N-SET Response Status Handling Behavior

Service Command	Status	Error Code	Behavior
N-CREATE	Success	0000	No action. Ready to send N-SET
	Any other status codes		Job is marked as failed. Status code and contents of the Error Comment attribute (0000,0902) (if present) is logged. No subsequent N-SET command will be issued. No message displayed to the user.
N-SET	Success	0000	No action
	Any other status codes		Job is marked as failed. Status code and contents of the Error Comment attribute (0000,0902) (if present) is logged.
			No message displayed to the user.

The behavior of Apex AE during communication failure is summarized in the table below:

Table 4.2-18.

Communication Failure Behavior

Exception	Behavior
Association can not be established	Job is marked as failed. Failure reason is
Timeout	logged. No message displayed to the user.
Association aborted by the SCP or network layers	

Table below provides a description of the MPPS N-CREATE and N-SET request identifiers sent by Apex modality. Empty cells in the N-CREATE and N-SET columns indicate that the attribute is not sent. A "Zero Length" attribute will be sent with zero length. A "WL" indicates that a value will be populated from a corresponding attribute of Modality Worklist.

Table 4.2-19.

Hologic, Inc. Page 37 of 115

N-CREATE / N-SET Request Identifier

Attribute Name	Tag	VR	N-CREATE	N-SET	
Performed Procedure Step Relationship Module					
Patient's Name	(0010,0010)	PN	WL		
Patient ID	(0010,0020)	LO	WL		
Patient's Birth Date	(0010,0030)	DA	WL		
Patient's Sex	(0010,0040)	CS	WL		
Referenced Patient Sequence	(0008,1120)	SQ	WL		
Scheduled Step Attributes	(0040,0270)	SQ	WL		
Sequence					
>Study Instance UID	(0020,000D)	UI	WL		
>Referenced Study Sequence	(0008,1110)	SQ	WL		
>Accession Number	(0008,0050)	SH	WL		
>Placer Order Number	(0040,2016)	LO	WL		
>Filler Order Number	(0040,2017)	LO	WL		
>Requested Procedure ID	(0040,1001)	SH	WL		
>Requested Procedure	(0032,1060)	LO	WL		
Description					
>Scheduled Procedure Step ID	(0040,0009)	SH	WL		
>Scheduled Procedure Step	(0040,0007)	LO	WL		
Description					
>Scheduled Protocol Code	(0040,0008)	SQ	WL		
Sequence					
Performe	d Procedure Ste	p Infor	mation Module		
Performed Station AE Title	(0040,0241)	AE	From Configuration		
Performed Station Name	(0040,0242)	SH	Zero Length		
Performed Location	(0040,0243)	SH	Zero Length		
Performed Procedure Step	(0040,0244)	DA	Actual Start		
Start Date			Date		
Performed Procedure Step	(0040,0245)	TM	Actual Start		
Start Time			Time		

Hologic, Inc. Page 38 of 115

Performed Procedure Step ID	(0040,0253)	SH	See Note 1				
Performed Procedure Step	(0040,0250)	DA	Zero Length	Actual End Date			
End Date							
Performed Procedure Step	(0040,0251)	TM	Zero Length	Actual End Time			
End Time							
Performed Procedure Step	(0040,0252)	CS	IN	COMPLETED or			
Status			PROGRESS	DISCONTINUE			
Danformad Duo anduma Stan	(0040 0254)	1.0	Zana Lanath	D			
Performed Procedure Step	(0040,0254)	LO	Zero Length				
Description	(0040 0255)	1.0	7 1 4				
Performed Procedure Type	(0040,0255)	LO	Zero Length				
Description	(0000 1020)	0.0	7 1 1				
Procedure Code Sequence	(0008,1032)	SQ	Zero Length				
	age Acquisition			1			
Modality	(0008,0060)	CS	WL				
Study ID	(0020,0010)	SH	Zero Length				
Performed Protocol Code	(0040,0260)	SQ	Zero Length				
Sequence							
Performed Series Sequence	(0040,0340)	SQ	Zero Length				
>Performing Physician's Name	(0008,1050)	PN		Zero Length			
>Protocol Name	(0018,1030)	LO		"NA"			
>Operators' Name	(0008,1070)	PN		Zero Length			
>Series Instance UID	(0020,000E)	UI		Generated by Apex			
>Series Description	(0008,103E)	LO		Zero Length			
>Retrieve AE Title	(0008,0054)	AE		Zero Length			
>Referenced Image	(0008,1140)	SQ		Zero Length			
Sequence							
>Referenced Non-	(0040,0220)	SQ		Zero Length			
Image Composite SOP							
Instance Sequence							
	Radiation Module						

Hologic, Inc. Page 39 of 115

Image Area Dose Product	(0018,115E)	DS	Zero Length	Actual Value
Exposure Dose Sequence	(0040,030E)		Zero Length	
>KVP	(0018,0060)		N/A	Actual Value
>Xray Tube Current in uA	(0018,8151)		N/A	Actual Value
>Exposure Time	(0018,1150)		N/A	Actual Value
Number of Exposures	(0040,0301)		Zero Length	Actual Value
Distance Source to Detector	(0018,1110)		Zero Length	Actual Value
Exposure	(0018,1152)		Zero Length	Actual Value
Entrance Dose in mGy	(0040,8302)		Zero Length	Actual Value

Note 1. Performed Procedure Step ID attribute is populated from the Worklist attribute mapped to the Apex field "Procedure Code".

Each Modality Performed Procedure Step is uniquely identified by Affected SOP Instance UID attribute (0000,1000). It is generated by Apex when MPPS Instance is created.

4.2.1.3.5. Activity - Query Remote AE

4.2.1.3.5.1. Description and Sequencing of Activities

The user initiates Query from the Query Retrieve screen. The user may select a single Remote AE from the list of configured multiple Query SCPs.

The Apex AE initiates an association with the Query Retrieve SCP. Once the association has been established, the Apex sends a C-FIND request according to the user-configured parameters and waits for transmission of conformant Query service messages. The association is closed after retrieving the last message or in case of error. Received study information is displayed to the user.

Query is performed on Study level only.

Only a single attempt is be made to query the remote AE. If the query fails, for whatever reason, no retry will be performed.

Hologic, Inc. Page 40 of 115

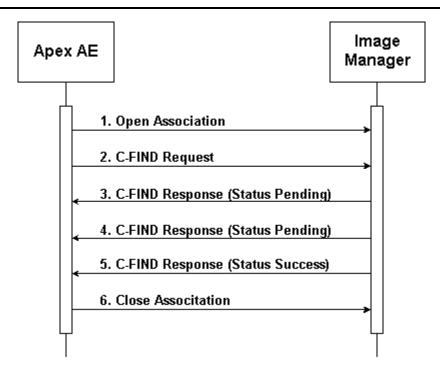


Figure 4.2-5. Sequencing of Activity – Query Remote AE

A possible sequence of interactions between the Apex AE and an Image Manager (e.g. a storage or archive device supporting the Query Retrieve SOP Classes as an SCP) is illustrated in the Figure above:

- 1. The Apex AE opens an association with the Image Manager.
- 2. The Apex AE sends a C-FIND request to the Image Manager containing the Query attributes.
- 3. The Image Manager returns a C-FIND response containing the requested attributes of the first matching study.
- 4. The Image Manager returns another C-FIND response containing the requested attributes of the second matching study.
- 5. The Image Manager returns another C-FIND response with status Success, indicating that no further matching studies exist. This example assumes that only 2 studies match the Query criteria.
- 6. The Apex AE closes the association with the Image Manager.

Hologic, Inc. Page 41 of 115

4.2.1.3.5.2. Proposed Presentation Contexts

Table 4.2-20.

Proposed Presentation Contexts for Activity – Query Remote AE

Abstract Syntax		Transi	fer Syntax	Role	Extended
Name	UID	Name List	UID List		Negotiation
Study Root Query/Retrieve Model – FIND	1.2.840.10008.5 .1.4.1.2.2.1	Implicit VR Little Endian Explicit VR Little Endian	1.2.840.10008. 1.2 1.2.840.10008. 1.2.1	SCU	None
		Explicit VR Big Endian	1.2.840.10008. 1.2.2		

4.2.1.3.5.3. SOP Specific Conformance

The following attributes may be entered by the user and used in Study Root Query request. (Only Study Level keys are supported.)

Table 4.2-21.

Study Root Request Identifier

Study Noot Request Identifier					
Attribute Name	Tag	Types of Matching			
Patient ID	0010, 0020	S, *, U			
Patient's Name	0010, 0010	S, *, U			
Patient's Birth Date	0010, 0030	S			
Study Date	0008, 0020	R			
Study Time	0008, 0030	S			
Accession Number	0008, 0050	S, *, U			
Study ID	0020, 0010	S, *, U			
Study Instance UID	0020, 000D	S			
Referring Physician's Name	0008, 0090	S, *, U			
Modalities In Study	0008, 0061	S			

Hologic, Inc. Page 42 of 115

Types of Matching: An "S" indicates the identifier attribute uses Single Value Matching, an "R" indicates Range Matching, an "*" indicates wildcard matching, and a 'U' indicates Universal Matching.

The following table describes Apex behavior depending on Status Codes of messages received from the SCP.

Table 4.2-22.
C-FIND Response Status Handling Behavior

Status	Status Code	Meaning	Apex Behavior
Success	0000	Matching is complete – No final Identifier is supplied	Completes retrieving of matches
Pending	FF00	Matches are continuing – Current Match is supplied and any Optional Keys were supported in the same manner as Required Keys	Receiving of matches continues
Pending (No Optional Key Support)	FF01	Matches are continuing – Warning that one or more Optional Keys were not supported for existence for this Identifier	Receiving of matches continues without any warnings or errors
Other	Other	All other Status Codes	Terminates receiving of matches. Status code and contents of the Error Comment attribute (0000,0902) (if present) is logged. Error message is displayed.
			Matches received prior to this code are handled normally.

The behavior of Apex AE during communication failure is summarized in the table below:

Table 4.2-23.

Communication Failure Behavior

Exception	Behavior
Association can not be established	Error is logged. Error message is displayed.
Timeout	Error is logged. Error message is displayed.

Hologic, Inc. Page 43 of 115

Association aborted by the SCP or network	Matches received prior to this code are
layers	handled normally.

4.2.1.3.6. Activity – Retrieve from Remote AE

4.2.1.3.6.1. Description and Sequencing of Activities

The user initiates Retrieve requests via the User Interface in two ways.

1. The user makes a selection from the entries displayed on the Query Retrieve screen as result of last Query Request, and presses the Retrieve button. Retrieve Request is performed on Study level. Study Instance UIDs obtained during the Query Request are used as Request Identifiers.

The Apex AE opens an association with the same Remote AE that was used for Query Request. A separate C-MOVE Request is issued for each study. Upon processing C-MOVE Requests for all selected studies, the Apex AE closes the association.

The Apex displays number of retrieved studies on the Query Retrieve screen and is updates it each time when new study is retrieved.

2. The user makes a selection from the entries displayed on the Locate screen and presses the Restore button. Retrieve Request is performed on Series level using the information stored in the local database.

The Apex may be configured to use a Storage SCP as an archive location. In this case, a separate Retrieve SCP may be associated with this Storage SCP, and subsequent Retrieve Requests will be issued to that Retrieve SCP. If no Retrieve SCP is associated with a Storage SCP, then the Storage SCP is used also as a Retrieve SCP.

Upon successful completion of a Storage Request to an archive location, the network parameters of the Retrieve SCP, Study Instance UID, and Series Instance UID of the sent image are stored in the local database.

Hologic, Inc. Page 44 of 115

When the user initiates the Retrieve request, the Apex AE tries to establish an association with Remote AE using network parameters stored in the local database for images being retrieved. If the association cannot be established, the Apex AE searches for the network parameters for this Remote AE in the currently configured list of Retrieve SCPs, and tries to open an association using this data. If the association cannot be established, the Apex AE searches for the network parameters for this Remote AE in the currently configured list of Storage SCPs, and tries to open an association using this data.

Upon establishing the association, the Apex AE issues a separate C-MOVE Request for each Series. Upon processing C-MOVE Requests for all selected images, the Apex AE closes the association.

Study Instance UID and Series Instance UID stored in the local database are used as Request Identifier.

The Retrieve Requests are issued at the background, without further interaction with the user.

In both cases, if Retrieve Request fails for any reason, it is placed in the queue for subsequent retries according to the configuration settings. The user may monitor status of Retrieve Requests and delete them from the queue via the View Queue screen.

The Apex AE Title is used as Move Destination. The Apex AE accepts associations from Retrieve SCP and processes received C-STORE Requests.

Hologic, Inc. Page 45 of 115

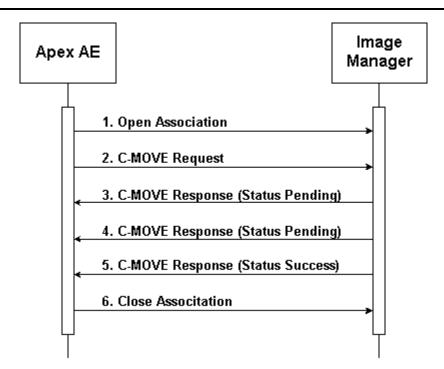


Figure 4.2-6. Sequencing of Activity – Retrieve from Remote AE

A possible sequence of interactions between the Apex AE and an Image Manager (e.g. a storage or archive device supporting the Query Retrieve SOP Classes as an SCP) is illustrated in the Figure above:

- 1. The Apex AE opens an association with the Image Manager.
- 2. The Apex AE sends a C-MOVE request to the Image Manager containing the Request Identifier.
- 3. The Image Manager returns a C-MOVE response containing the status of moving images for a specified study or series.
- 4. The Image Manager returns another C-MOVE response containing the updated status of moving images for a specified study or series.
- 5. The Image Manager returns another C-MOVE response with status Success, indicating that moving is completed.
- 6. The Apex AE closes the association with the Image Manager.

4.2.1.3.6.2. Proposed Presentation Contexts

Table 4.2-24.

Proposed Presentation Contexts for Activity – Retrieve from Remote AE					
Abstract Syntax	Transfer Syntax	Role	Extended		

Hologic, Inc. Page 46 of 115

Name	UID	Name List	UID List		Negotiation
Study Root Query/Retrieve Model -	1.2.840.10008.5 .1.4.1.2.2.2	Implicit VR Little Endian	1.2.840.10008. 1.2	SCU	None
MOVE		Explicit VR Little Endian	1.2.840.10008. 1.2.1		
		Explicit VR Big Endian	1.2.840.10008. 1.2.2		

4.2.1.3.6.3. SOP Specific Conformance

The table below describes Study Root Request Identifier:

Table 4.2-25.

C-MOVE Request Identifier

Attribute Name	Tag	Unique, Matching, or Return Key
	Study Level	
Study Instance UID	(0020,000D)	U
	Series Level	
Study Instance UID	(0020,000D)	M
Series Instance UID	(0020,000E)	U

The following table describes Apex behavior depending on Status Codes of messages received from the SCP.

Table 4.2-26.

C-MOVE Response Status Handling Behavior

Status	Status Code	Meaning	Apex Behavior
Success	0000	All instances are retrieved successfully	Updates retrieve status if running on the foreground, otherwise no

Hologic, Inc. Page 47 of 115

			action.
Pending	FF00	Continuing retrieving instances.	Updates retrieve status if running on foreground, otherwise no action.
Other	Other	All other Status Codes	A list of ailed SOP Instance UIDs, status code, and contents of the Error Comment attribute (0000,0902) (if present) is logged.
			Studies retrieved prior to this code are handled normally.

The behavior of Apex AE during communication failure is summarized in the table below:

Table 4.2-27.

Communication Failure Behavior

Exception	Behavior
Association cannot be established	Error is logged. Error message is displayed if running on the foreground.
Association aborted by the SCP or network	Error is logged. Matches received prior to this code are handled normally. Error message is displayed if running on the
layers	foreground.

4.2.1.3.7. Activity – Send Verification Request

4.2.1.3.7.1. Description and Sequencing of Activities

The Apex AE initiates an association with the Verification SCP by the user request and issues the C-ECHO command.

Hologic, Inc. Page 48 of 115

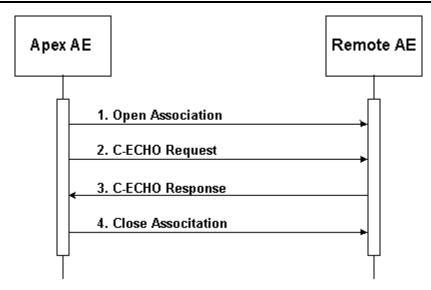


Figure 4.2-7. Sequencing of Activity – Retrieve from Remote AE

A possible sequence of interactions between the Apex AE and a Remote AE is illustrated in the Figure above:

- 1. The Apex AE opens an association with the Remote AE.
- 2. The Apex AE sends a C-ECHO request to the Remote AE
- 3. The Remote AE returns a C-ECHO response.
- 4. The Apex AE closes the association with Remote AE.

4.2.1.3.7.2. Proposed Presentation Contexts

Table 4.2-28.

Proposed Presentation Contexts for Activity – Send Verification Request

Abst	tract Syntax		Transfer Syntax		Extended
Name	UID	Name List	UID List		Negotiation
Verification	1.2.840.10008.1.1	Implicit VR Little Endian	1.2.840.10008.1.2	SCU	None
		Explicit VR Little Endian	1.2.840.10008.1.2.1		

Hologic, Inc. Page 49 of 115

_				
		Explicit VR Big	1.2.840.10008.1.2.2	
		Endian		

4.2.1.4. Association Acceptance Policy

The Apex AE accepts associations for the Real-World Activities:

- Storage
- Storage Commitment
- Verification

The Apex AE may reject associations as shown in the table below:

Table 4.2-29.
Association Rejection Reasons

	y						
Result	Reason/Diag	Explanation					
2 – rejected- transient	2 – local-limit- exceeded	The (configurable) maximum number of simultaneous associations has been reached. An association request with the same parameters may succeed at a later time.					
1 – rejected- permanent	1 – no-reason-given	The association request could not be parsed. An association request with the same format will not succeed at a later time.					

4.2.1.4.1. Activity – Receive Storage Commitment Response

4.2.1.4.1.1. Description and Sequencing of Activities

The Apex AE will accept associations in order to receive responses to a Storage Commitment Request.

All Storage Commitment queue entries corresponding to SOP Instance UIDs contained in the Referenced SOP Sequence (0008, 1199) will be marked as successfully committed.

Hologic, Inc. Page 50 of 115

All Storage Commitment queue entries corresponding to SOP Instance UIDs contained in the Failed SOP Sequence (0008, 1198) will be marked as failed.

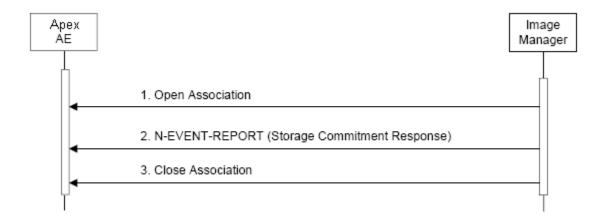


Figure 4.2-8. Sequencing of Activity – Receive Storage Commitment Response

A possible sequence of interactions between the Apex AE and an Image Manager (e.g. a storage or archive device supporting Storage Commitment SOP Classes as an SCP) is illustrated in the Figure above:

- 1. The Image Manager opens a new association with the Apex AE.
- The Image Manager sends an N-EVENT-REPORT request notifying the Apex AE of the status of a previous Storage Commitment Request. The Apex AE replies with a N-EVENT-REPORT response confirming receipt.
- 3. The Image Manager closes the association with the Apex AE.

4.2.1.4.1.2. Proposed Presentation Contexts

Table 4.2-30.

Acceptable Presentation Contexts for Activity – Receive Storage Commitment Response

Abstract Syntax		Transfer Syntax		Role	Extended
Name	UID	Name List	UID List		Negotiation
Storage Commitment Push Model	1.2.840.10008.1.20.1	Implicit VR Little Endian	1.2.840.10008.1.2	SCU	None

Hologic, Inc. Page 51 of 115

Explicit VR Little Endian	1.2.840.10008.1.2 .1	
Explicit VR Big Endian	1.2.840.10008.1.2 .2	

4.2.1.4.1.3. SOP Specific Conformance

The Apex AE supports following attributes used in N-EVENT-REPORT message received from the SCP:

Table 4.2-31.

Supported Attributes for N-EVENT-REPORT Request

Attribute Name	Attribute Tag
Transaction UID	0008,1195
Retrieve AE Title	0008,0054
Referenced SOP Sequence	0008, 1199
>Referenced SOP Class UID	0008,1150
>Referenced SOP Instance UID	0008,1155
Failed SOP Sequence	0008,1198
>Referenced SOP Class UID	0008,1150
>Referenced SOP Instance UID	0008,1155

The following table describes Status Codes that Apex sends back to the SCP:

Table 4.2-32.
N-EVENT_REPORT Response Status Reasons

Status	Status Code	Meaning			
Success	0000	N-EVENT-REPORT processed successfully			
Failure	C000	All types of failure. Error Comment attribute (0000,0902) is populated with error description. Error is logged.			

Hologic, Inc. Page 52 of 115

4.2.1.4.2. Activity – Retrieve Images

4.2.1.4.2.1. Description and Sequencing of Activities

Upon sending a C-MOVE request to the Query/Retrieve SCP, the Apex AE waits for associations with C-STORE request messages from the SCP. It accepts the associations and sends back C-STORE response messages.

Upon receiving and accepting a C-STORE request, the Apex AE parses received DICOM message. If the message contains private Apex scan data, the application extracts it and restores the Apex scan into the system. The rest of the DICOM message content is discarded.




Figure 4.2-9 Sequencing of Activity – Retrieve Images

A possible sequence of interactions between the Apex AE and an Image Manager is illustrated in the Figure above:

- 1. The Image Manager opens a new association with the Apex AE.
- 2. The Image Manager transmits an SC Image using C-STORE Request and receives from Apex a C-STORE Response with status Success.
- 3. The Image Manager transmits another SC Image using C-STORE Request and receives from Apex a C-STORE Response with status Success.
- 4. The Image Manager closes the association with the Apex AE.

Hologic, Inc. Page 53 of 115

4.2.1.4.2.2. Proposed Presentation Contexts

Table 4.2-33.

Acceptable Presentation Contexts for Activity – Retrieve Images

Abstract Syntax		Transfer Syntax		Role	Extended
Name	UID	Name List	UID List		Negotiation
Secondary Capture Image Storage	1.2.840.10008.5.1.4.1. 1.7	Implicit VR Little Endian	1.2.840.10008.1.2	SCU	None
		Explicit VR Little Endian	1.2.840.10008.1.2		
		Explicit VR Big Endian	1.2.840.10008.1.2		

4.2.1.4.2.3. SOP Specific Conformance

Apex application uses following attributes of the C-STORE request message. (The rest of the attributes are ignored.)

Table 4.2-34.
Supported Attributes for C-STORE Request

Attribute Name	Tag	Notes
Manufacturer	0008, 0070	Note 1
Study Instance UID	0020, 000D	
Series Instance UID	0020, 000E	
Date of Secondary Capture	0018, 0012	
Time of Secondary Capture	0018, 0014	
Image Comments	0020, 4000	
Private Creator Data Element	0023, 0010	Note 1
Encoding Scheme Version	0023, 1000	

Hologic, Inc. Page 54 of 115

P File Name	0023, 1001
P File Data	0023, 1002
P File Length	0023, 1003
R File Data	0023, 1004
R File Length	0023, 1005

Note 1. The expected value is "HOLOGIC". In case of any other value the file is ignored.

The following table describes Status Codes that Apex sends back to SCP:

Table 4.2-35.
S-STORE Response Status Reasons

Status	Status Code	Meaning
Success	0000	C-STORE processed successfully
Failure	C000	All types of failure. Error Comment attribute (0000,0902) is populated with error description. The error is logged.

4.2.1.4.3. Activity – Receive Verification Request

4.2.1.4.3.1. Description and Sequencing of Activities

The Apex AE accepts an association from the Verification SCU, receives the C-ECHO Request and issues the C-ECHO Response.

Hologic, Inc. Page 55 of 115

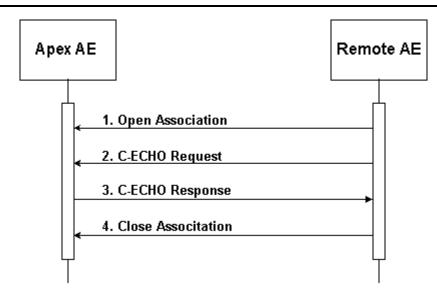


Figure 4.2-10 Sequencing of Activity – Receive Verification Request

A possible sequence of interactions between the Apex AE and a Remote AE is illustrated in the Figure above:

- 1. The Remote AE opens a new association with the Apex AE.
- 2. The Remote AE sends a C-ECHO Request.
- 3. The Apex AE sends a C-ECHO Response.
- 4. The Remote AE closes the association with the Apex AE.

4.2.1.4.3.2. Proposed Presentation Contexts

Table 4.2-36.

Acceptable Presentation Contexts for Activity – Receive Verification Request

Abst	Abstract Syntax Tra		ansfer Syntax	Role	Extended
Name	UID	Name List	UID List		Negotiation
Verification	1.2.840.10008.1.1	Implicit VR Little Endian	1.2.840.10008.1.2	SCU	None

Hologic, Inc. Page 56 of 115

	Explicit VR Little Endian	1.2.840.10008.1.2.1	
	Explicit VR Big Endian	1.2.840.10008.1.2.2	

4.3. Network Interfaces

4.3.1. Supported Communication Stacks

DICOM Upper Layer (PS 3.8.) is supported using TCP/IP.

4.3.2. TCP/IP Stack

The TCP/IP stack is inherited from the operating system on which it is running.

4.3.3. Physical Media Support

The physical medium is inherited from the computer on which it is running.

4.4. Configuration

4.4.1. AE Title / Presentation Address Mapping

4.4.1.1. Local AE Title / Presentation Address Mapping

The local application AE Title and listening TCP/IP port is user configurable via the Apex System Configuration screen.

4.4.1.2. Remote AE Title / Presentation Address Mapping

The remote applications AE Titles and listening TCP/IP ports are user configurable via the Apex System Configuration screen.

Hologic, Inc. Page 57 of 115

4.4.1.2.1. Storage

The user may configure Storage SCP AE Title, IP Address/Host Name, Port Number, and Destination Name. Multiple Storage SCPs can be defined. The Destination Name should be unique for each defined Storage SCP.

A Storage SCP can be configured to use Storage Commitment, causing storage commitment to be requested for images or presentation states transmitted to the device. Existing (already defined) Storage Commitment SCP can be associated with the Storage SCP, or a new one may be added. Storage Commitment Requests will be issued to the Storage Commitment SCP associated with the Storage SCP. Storage Commitment SCP is configured separately and can have the same AE Title / Presentation Address as the Storage SCP, or different AE Title / Presentation Address.

A Storage SCP can be configured to be an "archive location". In this case, Apex scans can be retrieved from the archive location using Query Retrieve. Existing (already defined) Query Retrieve SCP can be associated with the Storage SCP, or a new one may be added. Subsequent Retrieve Requests will be issued to the Query Retrieve SCP associated with the Storage SCP. Query Retrieve SCP is configured separately and can have the same AE Title / Presentation Address as the Storage SCP, or different AE Title / Presentation Address. If a Storage SCP is configured as "archive location" and no Query Retrieve SCP is associated with it, then subsequent Retrieve Requests will be issued to the Storage SCP.

4.4.1.2.2. Storage Commitment

The user may configure Storage Commitment SCP AE Title, IP Address/Host Name, Port Number, and Destination Name. Multiple Storage Commitment SCPs can be defined. The Destination Name should be unique for each defined Storage Commitment SCP.

4.4.1.2.3. Query Retrieve

The user may configure Query Retrieve SCP AE Title, IP Address/Host Name, and Port Number. Multiple Query Retrieve SCPs can be defined. The AE Title should be unique for each defined Query Retrieve SCP.

4.4.1.2.4. Modality Worklist

The user may configure Worklist SCP AE Title, IP Address/Host Name, and Port Number. Only one Worklist SCP can be defined.

A Worklist SCP can be configured to enable Modality Performed Procedure Step. MPPS SCP is configured separately and can have the same AE Title / Presentation Address as the Worklist SCP, or different AE Title / Presentation Address.

Hologic, Inc. Page 58 of 115

4.4.1.2.5. Modality Performed Procedure Step

The user may configure MPPS SCP AE Title, IP Address/Host Name, and Port Number. Only one MPPS SCP can be defined.

4.4.2. Parameters

The table below describes parameters that can be configured by the user for Storage, Storage Commitment, and Query Retrieve activities.

Table 4.4-1.
User Configurable Parameters for Storage, Storage Commitment, and Query Retrieve

Category	For all Remote AEs or separat efor each Remote AE	Parameters	Default Value	Comments
		Storage		
System Parameters	All AEs	Institution Name	None	Populates the "Institution Name" attribute (0008,0080)
		Station Name	None	Populates the "Station Name" attribute (0008,1010)
Send Parameters	For each AE	Interpreting Physician	None	Populates the "Physician Reading Study" attribute (0008,1060) in all DICOM files
		Grayscale Only	No	Send images in color or grayscale
		Presentation Files	No	Send GSPS files (for IVA scans only)
		IVA Results Files	No	Send IVA Results files (for IVA scans only)
		Unicode	Yes	Encode strings using extended character set ISO_IR 192

Hologic, Inc. Page 59 of 115

		T		1
Storage For each Commitment AE Provider		Use Storage Commitment	No	Request Storage Commitment for all sent DICOM files
		Select a Provider	None	Storage Commitment SCP
Enterprise Data	For each AE	Scan Archive Location	No	Include Apex scan data for subsequent Query Retrieve
Management		Select a Provider	None	Query Retrieve SCP
Automatic Retry	All AEs	Retry Number (times)	600	Number of times a failed job may be retried
Parameters		Retry Interval (Min)	20	Delay between retrying failed jobs
Log Management	All AEs	Purge Log Entries After N Days	10	Purge old entries from the log
Display	For each AE	Active	Yes	Display this SCP to the user among available SCPs
Data Fields	All AEs	Worklist Sets Modality	Yes	Use modality obtained from MWL or specified by the user
		Modality	ОТ	Modality to put into DICOM file (if modality from MWL is not used)
		Study Description	Blank	Study description to put into DICOM file (if study description from MWL is not used)
		Storage Commi	tment	
Automatic Retry	All AEs	Retry Number (times)	3	Number of times a failed job may be retried
Parameters		Retry Interval (Min)	20	Delay between retrying failed jobs
Log Management	All AEs	Purge Log Entries After N Days	10	Purge old entries from the log
Mode	All AEs	Image-by-image or Batch	Batch	A separate Commit Request for each sent file or one Request for all files
Display	For each AE	Active	Yes	Display this SCP to the user among available SCPs

Hologic, Inc. Page 60 of 115

		Query Retrie	eve	
Display	For each AE	Active	Yes	Display this SCP to the user among available SCPs

The table below describes parameters that can be configured by the user for Modality Worklist and Modality Performed Procedure Step activities. The user account has to have Windows Administrator rights to configure these parameters.

Hologic, Inc. Page 61 of 115

Table 4.4-2.
User Configurable Parameters for Modality Worklist

G .	User Configurable Parameters for Modality Worklist				
Category	Parameters	Default Value	Comments		
Modality Worklist					
Query	Default query				
Parameters	Scheduled Station AE Title	None	Accessible via the System Configuration screen, used for		
	Modality	None	automatic and default queries.		
	Days Back	60			
	Days Forward	2			
	Maximum Hits Per Query	60			
		Deta	iled query		
	Patient ID	None	Accessible via the Worklist screen,		
	Patient Name	None	used for user-interactive queries		
	Accession Number	None			
	Requested Procedure ID	None			
Detailed Query	Enable	Yes	Shows or hides the "Detailed Query" button on the Worklist screen		
Automatic Query	Every day at specified time	No			
Interval	Every N hours	No			
	Never	Yes			
Automatic	Query Timeout (min)	20			
Retry Parameters	Retry Number	3	Number of times a failed job may be retried		
	Retry Interval (min)	20	Delay between retrying failed jobs		
Patient	Patient Name	No	Selected parameters are used for		
Matching	Patient ID	Yes	matching a selected Worklist entry with an Apex patient existing in local		
Parameters	Patient ID2	No	patient database		
	Patient Ethnicity	No			

Hologic, Inc. Page 62 of 115

	Patient DOB	Yes	
	Patient Sex	Yes	
Purge Interval	Used Entries (days)	100	Clean up entries, procedures for which have been performed
	Unused Entries (days)	100	Clean up entries, procedures for which have never been performed
Input from	Enable	No	For EMR (Electronic Medical record)
File	Input File	None	mode
MPPS	Enable	No	Enable creating MPPS Instances

The table below describes Apex fields that can be mapped to the Modality Worklist attributes. The user account has to have Windows Administrator rights to configure these parameters.

Table 4.4-3.
Attribute Mapping for Modality Worklist

Apex Field	Worklist Attributes Available for Mapping	Default Selection	
Patient Name	Patient Name (0010,0010)	Patient Name	
	Other Patient Names (0010,1001)	(0010,0010)	
	Patient Birth Name (0010,1005)		
	Patient Mother Birth Name (0010,1060)		
Patient ID	Patient ID (0010,0020)	Patient ID (0010,0020)	
Patient ID2	Patient Name (0010,0010)	None	
	Patient ID (0010,0020)		
	Other Patient IDs (0010,1000)		
Patient	Ethnic Group (0010,2160)	None	
Ethnicity	Religious Preference (0010,21F0)		
Patient DOB	Patient Age (0010,1010)	Patient Birth Date	
	Patient Birth Date (0010,0030)	(0010,0030)	
Patient Sex	Patient Sex (0010,0040)	Patient Sex (0010,0040)	
Patient Weight	Patient Size (0010,1020)	Patient Weight	
	Patient Weight (0010,1030)	(0010,1030)	
Patient Height	Patient Size (0010,1020)	None	

Hologic, Inc. Page 63 of 115

	I	1	
Referring	Requesting Physician (0032,1032)	Referring Physician	
Physician	Referring Physician (0008,0090)	(0008,0090)	
Procedure Code	Scheduled Procedure Step ID (0040,0009)	Scheduled Procedure	
	Requested Procedure ID (0040,1001)	Step ID (0040,0009)	
	Accession Number (0008,0050)		
	Admission ID (0038,0010)		
Study Name	Scheduled Procedure Step Description (0040,0007)	Scheduled Procedure Step Description	
	Scheduled Procedure Step ID (0040,0009)	(0040,0007)	
	Scheduled Action Item Code Sequence (0040,0008) / Code Value (0008,0100)		
	Requested Procedure Code Sequence (0032,1064) / Code Value (0008,0100)		
	Requested Procedure ID (0040,1001)		
	Accession Number (0008,0050)		
	Admission ID (0038,0010)		
Procedure Start Date	Scheduled Procedure Step Start Date (0040,0002)	Scheduled Procedure Step Start Date	
	Admitting Date (0038,0020)	(0040,0002)	
HL7 Field 1	All attributes	None	
HL7 Field 2	All attributes	None	
HL7 Field 3	All attributes	None	
Unique	Accession Number (0008,0050)	Accession Number	
Procedure Key	Study Instance UID (0020,000D)	(0008,0050)	
Study Description	Scheduled Procedure Step Description (0040,0007)	None	

The table below describes parameters that can be configured only by the Hologic Service Engineer.

Table 4.4-2.
Service Engineer Configurable Parameters

Parameter	Were Used
	Query Retrieve, Storage Commitment, Verification

Hologic, Inc. Page 64 of 115

Attributes used as Worklist Query Return Keys	Worklist
Attributes used for creating MPPS Instances	MPPS
Attributes available for mapping to Apex data fields	Worklist

5. Media Interchange

5.1. Implementation Model

5.1.1. Application Data Flow

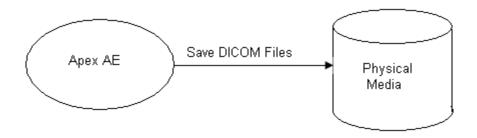


Figure 5.1-1. Application data Flow Diagram for Media Storage

The Apex AE saves DICOM files for selected scans to Physical Media.

5.1.2. Functional Definition of AEs

The user saves Apex scans by selecting a scan and pressing "Save as..." button on the Apex DICOM Reports screen. The files are saved into a directory selected by the user.

5.1.3. Sequencing of Real-World Activities

Only one Apex scan may be saved at a time.

5.1.4. File Meta Information

The implementation information written to the File Meta Header in each file is:

Hologic, Inc. Page 65 of 115

Table 5.1-1.

DICOM Implementation Information

Implementation Class UID	1.2.840.113850
--------------------------	----------------

5.2. AE Specifications

The Apex Application Entity supports the SOP Classes and Transfer Syntaxes listed in the table below:

Table 5.2-1.

IODs, SOP Classes, and Transfer Syntaxes

Secondary	1.2.840.10008.5.1.4.1.1.7	Implicit VR Little	1.2.840.10008.1.2
Capture Image		Endian	
Storage			

6. Support of Character Sets

6.1. Reading Messages

When processing DICOM messages (received over the network or read from DICOM files), the Apex supports character sets as described below.

6.1.1. Single Byte Character Sets without Code Extensions

Character Set Description	Defined Term
Default repertoire	None
Latin alphabet No 1	ISO_IR 100
Latin alphabet No 2	ISO_IR 101
Latin alphabet No 3	ISO_IR 109
Latin alphabet No 4	ISO_IR 110
Cyrillic	ISO_IR 144
Arabic	ISO_IR 127
Greek	ISO_IR 126
Hebrew	ISO_IR 138
Latin alphabet No 5	ISO_IR 148
Japanese	ISO_IR 13
Thai	ISO_IR 166

Hologic, Inc. Page 66 of 115

6.1.2. Multi-Byte Character Sets without Code Extensions

Character Set Description	Defined Term
Unicode in UTF-8	ISO_IR 192
GB18030	GB18030

6.1.3. Single Byte Character Sets with Code Extensions

Character Set Description	Defined Term
Default repertoire	ISO 2022 IR 6
Latin alphabet No 1	ISO 2022 IR 100
Latin alphabet No 2	ISO 2022 IR 101
Latin alphabet No 3	ISO 2022 IR 109
Latin alphabet No 4	ISO 2022 IR 110
Cyrillic	ISO 2022 IR 144
Arabic	ISO 2022 IR 127
Greek	ISO 2022 IR 126
Hebrew	ISO 2022 IR 138
Latin alphabet No 5	ISO 2022 IR 148
Japanese	ISO 2022 IR 13
Thai	ISO 2022 IR 166

6.1.4. Multi-Byte Character Sets with Code Extensions

Character Set Description	Defined Term
Japanese (JIS X 0208: Kanji)	ISO 2022 IR 87
Japanese (JIS X 0212: Supplementary Kanji set)	ISO 2022 IR 159
Korean (KS X 1001: Hangul and Hanja)	ISO 2022 IR 149

6.2. Creating Messages

When creating DICOM messages, the Apex supports following character sets:

Character Set Description	Defined Term

Hologic, Inc. Page 67 of 115

Default repertoire	None
Unicode in UTF-8	ISO_IR 192

7. Security

Apex Modality does not support any specific security measures.

It is assumed that Apex Modality is used within a secured environment.

8. Annexes

8.1. IOD Contents

8.1.1. Created SOP Instances

Tables below specify the attributes of Secondary Capture Image, Grayscale Softcopy Presentation State, and Enhanced SR instances transmitted by the Apex application.

The tables use a number of abbreviations.

The abbreviations used in the "Presence of ..." column are:

VNAP Value Not Always Present (attribute sent zero length if no value is

present)

ANAP Attribute Not Always Present

ALWAYS Always Present

EMPTY Attribute is sent without a value

The abbreviations used in the "Source" column:

MWL The attribute value source is from Modality Worklist

USER The attribute value source is from User input

AUTO The attribute value is generated automatically

MPPS The attribute value is the same as that use for Modality Performed

Procedure Step

CONFIG The attribute value source is a configurable parameter

Note: All dates and times are encoded in the local configured calendar and time.

Hologic, Inc. Page 68 of 115

8.1.1.1. Secondary Capture Image

Table 8.1-1.

IOD of Created SC SOP Instances for Apex Scan Images

10D of Created SC SOP Instances for Apex Scan Images						
Attribute Name	Tag	VR	Value	Presence of Value	Source	
	Patient Module					
Patient's Name	(0010,0010)	PN	Note 1	VNAP	MWL/USER	
Patient ID	(0010,0020)	LO	Note 2	VNAP	MWL/USER	
Patient's Birth Date	(0010,0030)	DA	Note 3	VNAP	MWL/USER	
Patient's Sex	(0010,0040)	CS	Note 4	VNAP	MWL/USER	
Other Patient IDs	(0010,1000)	LO	From Worklist	VNAP	MWL	
		G	eneral Study Module			
Study Instance UID	(0020,000D)	UI	Note 5	ALWAYS	MWL/AUTO/ USER	
Study Date	(0008,0020)	DA	<yyyymmdd></yyyymmdd>	ALWAYS	AUTO	
Study Time	(0008,0030)	TM	<hhmmss></hhmmss>	ALWAYS	AUTO	
Referring Physician's Name	(0008,0090)	PN	Note 6	VNAP	MWL/USER	
Study ID	(0020,0010)	SH	Same as Accession Number	VNAP	AUTO	
Accession Number	(0008,0050)	SH	Note 7	VNAP	MWL/AUTO/USER	
Study Description	(0008,1030)	LO	Note 15	ANAP	MWL/CONFIG	
Physician Reading Study	(0008,1060)	PN	Note 8	VNAP	USER	
General Series Module						
Modality	(0008,0060)	CS	Note 9	ALWAYS	MWL/CONFIG	
Series Instance UID	(0020,000E)	UI	Generated by Apex	ALWAYS	AUTO	
Series Number	(0020,0011)	IS	Generated by Apex	ALWAYS	AUTO	
Laterality	(0020,0060)	CS	Note 10	ANAP	AUTO	

Hologic, Inc. Page 69 of 115

	T	1	T	T	1
Body Part Examined	(0018,0015)	CS	Note 11	VNAP	AUTO
Request Attribute Sequence	(0040,0275)	SQ	Note 12	ANAP	MWL
>Requested Procedure ID	(0040,1001)	SH	Note 12	ANAP	MWL
>Scheduled Procedure Step Description	(0040,0007)	LO	Note 12	ANAP	MWL
>Scheduled Procedure Step ID	(0040,0009)	SH	Note 12	ANAP	MWL
Referenced Study Component Sequence	(0008,1111)	SQ	Included if MPPS SOP Instance was created for this scan	ANAP	MPPS
>Referenced SOP Class UID	(0008,1150)	UI	MPPS SOP Class UID	ANAP	MPPS
>Referenced SOP Instance UID	(0008,1155)	UI	Generated by Apex	ANAP	MPPS
Protocol Name	(0018,1030)	LO	Zero length	EMPTY	AUTO
PPS Start Date	(0040,0244)	DA	Same as Study Date	VNAP	MPPS
PPS Start Time	(0040,0245)	TM	Same as Study Time	VNAP	MPPS
PPS ID	(0040,0253)	SH	Generated by Apex	VNAP	MPPS
PPS Description	(0040,0254)	LO	Zero length	VNAP/ EMPTY	MPPS
General Equipment Module					
Manufacturer	(0008,0070)	LO	HOLOGIC	ALWAYS	AUTO
Institution Name	(0008,0080)	LO	From Configuration	ALWAYS	CONFIG
Station Name	(0008,1010)	SH	From	ALWAYS	CONFIG

Hologic, Inc. Page 70 of 115

			Configuration					
Manfr's Model Name	(0008,1090)	LO	From Configuration	ALWAYS	CONFIG			
Device S/N	(0018,1000)	LO	From Configuration	ALWAYS	CONFIG			
S/W Versions	(0018,1020)	LO	From Configuration	ALWAYS	CONFIG			
SC Equipment Module								
Conversion Type	(0008,0064)	CS	DV	ALWAYS	AUTO			
SC Device Software Version	(0018,1019)	LO	From Configuration	ALWAYS	CONFIG			
General Image Module								
Image Number	(0020,0013)	IS	Generated by Apex	ALWAYS	AUTO			
Patient Orientation	(0020,0020)	CS	L\F	ALWAYS	AUTO			
Image Comments	(0020,4000)	LT	Note 13	EMPTY	AUTO			
Image Pixel Module								
Samples per pixel	(0028,0002)	US	1 for grayscale, 3 for color images	ALWAYS	AUTO			
Photometric Interpretation	(0028,0004)	CS	MONOCHROME2 for grayscale, RGB for color images	ALWAYS	AUTO			
Planar Configuration	(0028,0006)	US	Not included for grayscale, 0 for color images	ANAP	AUTO			
Rows	(0028,0010)	US	Generated by Apex	ALWAYS	AUTO			
Columns	(0028,0011)	US	Generated by Apex	ALWAYS	AUTO			
Pixel Spacing	(0028,0030)	US	Generated by Apex, used only for IVA scans	VNAP	AUTO			
Bits Allocated	(0028,0100)	US	Note 14	ALWAYS	AUTO			
Bits Stored	(0028,0101)	US	Note 14	ALWAYS	AUTO			
High Bit	(0028,0102)	US	Note 14	ALWAYS	AUTO			

Hologic, Inc. Page 71 of 115

Pixel Representation	(0028,0103)	US	0	ALWAYS	AUTO				
SC Image Module									
Date of Secondary Capture	(0018,1012)	DA	<yyyymmdd>, date of this DICOM file creation</yyyymmdd>	ALWAYS	AUTO				
Time of Secondary Capture	(0018,1014)	TM	 , time of this DICOM file creation	ALWAYS	AUTO				
VOI LUT Module									
Window Center	(0028,1050)	DS	Generated by Apex	ALWAYS	AUTO				
Window Width	(0028,1051)	DS	Generated by Apex	ALWAYS	AUTO				
SOP Common Module									
Specific Character Set	(0008,0005)	CS	ISO_IR 192, included only if configured to use Unicode	ANAP	CONFIG				
SOP Class UID	(0008,0016)	UI	Secondary Capture Image Storage SOP Class UID	ALWAYS	AUTO				
SOP Instance UID	(0008,0018)	UI	Generated by Apex	ALWAYS	AUTO				
X-Ray Acquisition Module									
Image Dose Area Product	(0018,115E)	DS	Note 16	ANAP	AUTO				
Image Pixel Module									
Pixel Data	(7FE0,0010)	OW	Generated by Apex	ALWAYS	AUTO				
Private Patient Questionnaire Module									
(Included only in DICOM files containing questionnaire reports)									
Private Creator	(0011,0010)	LO	HOLOGIC	ANAP	AUTO				
Questionnaire Data	(0011,1000)	ОВ	Generated by Apex	ANAP	AUTO				

Hologic, Inc. Page 72 of 115

Private Report Data Module										
(Included only in DICOM files containing scans)										
Private Creator	(0019,0010)	LO	HOLOGIC	VNAP	AUTO					
Report Data	(0019,1000)	UT	Generated by Apex	VNAP	AUTO					
]	Privato	e Scan Files Data Mo	dule						
	(Includ	ded onl	ly when sent to archive	e locations)						
Private Creator	(0023,0010)	LO	HOLOGIC	VNAP	AUTO					
Encoding Scheme	(0023,1000)	LO	1.0	VNAP	AUTO					
P File Name	(0023,1001)	LO	Generated by Apex	VNAP	AUTO					
P File Data	(0023,1002)	ОВ	Generated by Apex	VNAP	AUTO					
P File Length	(0023,1003)	UL	Generated by Apex	VNAP	AUTO					
R File Data	(0023,1004)	OB	Generated by Apex	VNAP	AUTO					
R File Length	(0023,1005)	UL	Generated by Apex	VNAP	AUTO					
		Priva	nte Graph Data Mod	ule						
	(Inclu	ded on	ly for reports containi	ng graphs)						
Private Creator	(0029,0010)	LO	HOLOGIC	ANAP	AUTO					
Graph Bitmap Data	(0029,1000)	ОВ	Generated by Apex	ANAP	AUTO					
Graph Bitmap Size	(0029,1001)	UL	Generated by Apex	ANAP	AUTO					

Notes:

- 1. Values supplied via Modality Worklist will be entered as received. Values supplied via user input will contain 3 components (some possibly empty): last name (maximum 64 characters), first name (maximum 25 characters), and middle name (maximum 8 characters).
- 2. Value supplied via Modality Worklist will be entered as received. Value supplied via user input is maximum 64 characters and may be blank.
- 3. Value supplied via Modality Worklist will be entered as received. Value supplied via user input may be blank.

Hologic, Inc. Page 73 of 115

- 4. Value supplied via Modality Worklist will be entered as received. Value supplied via user input will always be M or F.
- 5. Value supplied via Modality Worklist will be entered as received. Otherwise the value will be generated by Apex. The administrative user can modify the value via Scan Details screen.
- 6. Value supplied via Modality Worklist will be entered as received. Value supplied via user input is a single value not divided by components, is maximum 25 characters, and may be blank.
- 7. Value supplied via Modality Worklist will be entered as received. For non-Worklist studies, the system may be configured to generate the value automatically, using format SSSSSYYMMDDNNN, where SSSSSS is the Apex serial number, YYMMDD is the current date, and NNN is the exam index. In either case, the value is editable by the user, accepts maximum 16 characters, and may be blank.
- 8. Value is supplied via user input, is a single value not divided by components, is maximum 120 characters, and may be blank.
- 9. Based on the configuration, uses value obtained from MWL or configured by the user.
- 10. Populated only for paired structures. Values are: R = right, L = left.
- 11. Body Part Values: LSPINE, HIP, ARM. For scan types not described by these values, the attribute is zero length.
- 12. Included only if supplied by Modality Worklist and if Requested Procedure ID attribute (0040,1001) is not blank.
- 13. Formerly contained text incorporating analysis results. Starting from Apex 2.0, private group 0019 is used for this data, and this attribute always has zero length.
- 14. For Single Energy IVA Images: Bits Allocated = 16, Bits Stored = 12, High Bit = 11; for all other images: Bits Allocated = 8, Bits Stored = 8, High Bit = 7.
- 15. If mapped to a MWL attribute, the field is always included, with value of the mapped attribute. If not mapped or for non-MWL studies, the field uses value configured by the user, or not included if the user specified blank value.
- 16. The attribute is present only if all conditions below are met:
 - a. The DAP Meter option is installed
 - b. The system is configured to report DAP
 - c. The scan has a stored DAP value.

Table 8.1-2. IOD of Created SC SOP Instances for Apex IVA Results Images

Attribute	Tag	VR	Value	Presence	Source
Name				of Value	

Hologic, Inc. Page 74 of 115

		Pa	ntient Module		
Patient's Name	(0010,0010)	PN	From source scan image	VNAP	MWL/USER
Patient ID	(0010,0020)	LO	From source scan image	VNAP	MWL/USER
Patient's Birth Date	(0010,0030)	DA	From source scan image	VNAP	MWL/USER
Patient's Sex	(0010,0040)	CS	From source scan image	VNAP	MWL/USER
		Gener	al Study Module		
Study Instance UID	(0020,000D)	UI	From source scan image	ALWAYS	MWL/AUTO/ USER
Study Date	(0008,0020)	DA	From source scan image	ALWAYS	AUTO
Study Time	(0008,0030)	TM	From source scan image	ALWAYS	AUTO
Referring Physician's Name	(0008,0090)	PN	From source scan image	VNAP	MWL/USER
Study ID	(0020,0010)	SH	From source scan image	VNAP	AUTO
Accession Number	(0008,0050)	SH	From source scan image	VNAP	MWL/USER
		Gener	al Series Module		
Modality	(0008,0060)	CS	From source scan image	ALWAYS	CONFIG
Series Instance UID	(0020,000E)	UI	From source scan image	ALWAYS	AUTO
Series Number	(0020,0011)	IS	Generated by Apex	ALWAYS	AUTO
	Ge	neral	Equipment Module		
Manufacturer	(0008,0070)	LO	HOLOGIC	ALWAYS	AUTO
Institution Name	(0008,0080)	LO	From Configuration	ALWAYS	CONFIG
Manfr's Model Name	(0008,1090)	LO	From Configuration	ALWAYS	CONFIG
Device S/N	(0018,1000)	LO	From Configuration	ALWAYS	CONFIG

Hologic, Inc. Page 75 of 115

S/W Versions	(0018,1020)	LO	From Configuration	ALWAYS	CONFIG						
	SC Equipment Module										
Conversion Type	(0008,0064)	CS	DV	ALWAYS	AUTO						
SC Device Software Version	(0018,1019)	LO	From Configuration	ALWAYS	CONFIG						
General Image Module											
Image Number	(0020,0013)	IS	Generated by Apex	ALWAYS	AUTO						
		Imag	ge Pixel Module								
Samples per pixel	(0028,0002)	US	1	ALWAYS	AUTO						
Photometric Interpretation	(0028,0004)	CS	MONOCHROME2	ALWAYS	AUTO						
Rows	(0028,0010)	US	Generated by Apex	ALWAYS	AUTO						
Columns	(0028,0011)	US	Generated by Apex	ALWAYS	AUTO						
Bits Allocated	(0028,0100)	US	8	ALWAYS	AUTO						
Bits Stored	(0028,0101)	US	8	ALWAYS	AUTO						
High Bit	(0028,0102)	US	7	ALWAYS	AUTO						
Pixel Representation	(0028,0103)	US	0	ALWAYS	AUTO						
		SC	Image Module								
Date of Secondary Capture	(0018,1012)	DA	<pre><yyyymmdd>, date of this DICOM file creation</yyyymmdd></pre>	ALWAYS	AUTO						
Time of Secondary Capture	(0018,1014)	TM	<hhmmss>, time of this DICOM file creation</hhmmss>	ALWAYS	AUTO						
		SOP (Common Module								
Specific Character Set	(0008,0005)	CS	ISO_IR 192, included only if configured to use Unicode	ANAP	CONFIG						
SOP Class UID	(0008,0016)	UI	Secondary Capture Image Storage	ALWAYS	AUTO						

Hologic, Inc. Page 76 of 115

	1	1	COD CI LUD							
			SOP Class UID							
SOP Instance UID	(0008,0018)	UI	Generated by Apex	ALWAYS	AUTO					
Image Pixel Module										
Pixel Data	(7FE0,0010)	ow	Generated by Apex	ALWAYS	AUTO					
	Private Flags Module									
Private Creator	(0013,0010)	LO	HOLOGIC	ALWAYS	AUTO					
IVA Results Flag	(0013,1000)	LO	IVA Results	ALWAYS	AUTO					

8.1.1.2. Grayscale Softcopy Presentation State

Table 8.1-3.

IOD of Created GSPS SOP Instances for Apex IVA Analysis Results

	10D of Created 0515 501 Histances for Apex IVA Analysis Results										
Attribute Name	Tag	VR	Value	Presence of Value	Source						
	Patient Module										
Patient's Name	(0010,0010)	PN	From referenced image	VNAP	MWL/USER						
Patient ID	(0010,0020)	LO	From referenced image	VNAP	MWL/USER						
Patient's Birth Date	(0010,0030)	DA	From referenced image	VNAP	MWL/USER						
Patient's Sex	(0010,0040)	CS	From referenced image	VNAP	MWL/USER						
		Gener	al Study Module								
Study Instance UID	(0020,000D)	UI	From referenced image	ALWAYS	MWL/AUTO/ USER						
Study Date	(0008,0020)	DA	From referenced image	ALWAYS	AUTO						
Study Time	(0008,0030)	TM	From referenced image	ALWAYS	AUTO						
Referring Physician's Name	(0008,0090)	PN	From referenced image	VNAP	MWL/USER						
Study ID	(0020,0010)	SH	From referenced	VNAP	AUTO						

Hologic, Inc. Page 77 of 115

			image							
Accession Number	(0008,0050)	SH	From referenced image	VNAP	MWL/USER					
		Gener	al Series Module							
Series Instance UID	(0020,000E)	UI	Generated by Apex	ALWAYS	AUTO					
Series Number	(0020,0011)	IS	Generated by Apex	ALWAYS	AUTO					
Laterality	(0020,0060)	CS	From referenced image	ANAP	AUTO					
	Pr	esenta	tion Series Module							
Modality	(0008,0060)	CS	PR	ALWAYS	CONFIG					
	Ge	neral	Equipment Module	T						
Manufacturer	(0008,0070)	LO	HOLOGIC	ALWAYS	AUTO					
S/W Versions	(0018,1020)	LO	From Configuration	ALWAYS	CONFIG					
	Presentation State Module									
Image Number	(0020,0013)	IS	Generated by Apex	ALWAYS	AUTO					
Presentation Label	(0070,0080)	CS	HOLOGIC	ALWAYS	AUTO					
Presentation Description	(0070,0081)	LO	Hologic QDR IVA Analysis	ALWAYS	AUTO					
Presentation Creation Date	(0070,0082)	DA	<pre><yyyymmdd>, date of this GSPS file creation</yyyymmdd></pre>	ALWAYS	AUTO					
Presentation Creation Time	(0070,0083)	TM	<hhmmss>, time of this GSPS file creation</hhmmss>	ALWAYS	AUTO					
Presentation Creator's Name	(0070,0084)	PN	Zero length	EMPTY	AUTO					
Referenced Series Sequence	(0008,1115)	SQ	One item	ALWAYS	AUTO					
>Series Instance UID	(0020,000E)	UI	From referenced image	ALWAYS	AUTO					
>Referenced Image Sequence	(0008,1140)	SQ	One item	ALWAYS	AUTO					
>>Referenced	(0008,1150)	UI	From referenced	ALWAYS	AUTO					

Hologic, Inc. Page 78 of 115

SOP Class UID			image		
>>Referenced SOP Instance UID	(0008,1155)	UI	From referenced image	ALWAYS	AUTO
]	Displa	yed Area Module		
Displayed Area Selection Sequence	(0070,005A)	SQ	One item	ALWAYS	AUTO
>Displayed Area Top Left Hand Corner	(0070,0052)	SL	0\0	ALWAYS	AUTO
>Displayed Area Bottom Right Hand Corner	(0070,0053)	SL	Referenced Image Width\Height	ALWAYS	AUTO
>Presentation Size Mode	(0070,0100)	SL	SCALE TO FIT	ALWAYS	AUTO
>Presentation Pixel Aspect Ratio	(0070,0102)	IS	1\1	ALWAYS	AUTO
	Gr	aphic	Annotation Module	1	
Graphic Annotation Sequence	(0070,0001)	SQ	One or more items	ALWAYS	AUTO
>Graphic Layer	(0070,0002)	CS	1	ALWAYS	AUTO
>Text Object Sequence	(0070,0008)	SQ	One or more items if text annotation present	ANAP	AUTO
>>Anchor Point Annotation Units	(0070,0004)	CS	PIXEL	ANAP	AUTO
>>Unformatted Text Value	(0070,0006)	ST	From user input	ANAP	AUTO
>>Bounding Box Top Left Hand Corner	(0070,0010)	FL	From user input	ANAP	AUTO
>>Bounding Box Bottom	(0070,0011)	FL	From user input	ANAP	AUTO

Hologic, Inc. Page 79 of 115

	1			1	1
Right Hand					
Corner					
>>Bounding Box Text Horizontal	(0070,0012)	CS	LEFT	ANAP	AUTO
Justification					
>Graphic Object Sequence	(0070,0009)	SQ	One or more items if graphic annotation present	ANAP	AUTO
>>Graphic Annotation Units	(0070,0005)	CS	PIXEL	ANAP	AUTO
>>Graphic Dimensions	(0070,0020)	US	From user input	ANAP	AUTO
>>Number of Graphic Points	(0070,0021)	US	From user input	ANAP	AUTO
>>Graphic Data	(0070,0022)	FL	From user input	ANAP	AUTO
>>Graphic Type	(0070,0023)	CS	POLYLINE	ANAP	AUTO
>>Graphic Filled	(0070,0024)	CS	N	ANAP	AUTO
		Graph	nic Layer Module		
Graphic Layer Sequence	(0070,0060)	SQ	One item	ALWAYS	AUTO
>Graphic Layer	(0070,0002)	CS	1	ALWAYS	AUTO
>Graphic Layer Order	(0070,0062)	IS	1	ALWAYS	AUTO
	P	resent	ation LUT Module		
Presentation LUT Shape	(2050,0020)	CS	IDENTITY	ALWAYS	AUTO
		SOP (Common Module		
Specific Character Set	(0008,0005)	CS	ISO_IR 192, included only if configured to use Unicode	ANAP	CONFIG
SOP Class UID	(0008,0016)	UI	GSPS SOP Class UID	ALWAYS	AUTO
SOP Instance	(0008,0018)	UI	Generated by Apex	ALWAYS	AUTO

Hologic, Inc. Page 80 of 115

UID			

8.1.1.3. Enhanced Structured Reporting

Table 8.1-4
IOD of Created Enhanced SR SOP Instances

Attribute	Tag	VR	Value Value	Presence	Source					
Name				of Value						
Patient Module										
Patient's Name	(0010,0010)	PN	See matching field in table 8.1-1	VNAP	MWL/USER					
Patient ID	(0010,0020)	LO	See matching field in table 8.1-1	VNAP	MWL/USER					
Patient's Birth Date	(0010,0030)	DA	See matching field in table 8.1-1	VNAP	MWL/USER					
Patient's Sex	(0010,0040)	CS	See matching field in table 8.1-1	VNAP	MWL/USER					
	General Study Module									
Study Instance UID	(0020,000D)	UI	See matching field in table 8.1-1	ALWAYS	MWL/AUTO / USER					
Study Date	(0008,0020)	DA	See matching field in table 8.1-1	ALWAYS	AUTO					
Study Time	(0008,0030)	TM	See matching field in table 8.1-1	ALWAYS	AUTO					
Referring Physician's Name	(0008,0090)	PN	See matching field in table 8.1-1	VNAP	MWL/USER					
Study ID	(0020,0010)	SH	See matching field in table 8.1-1	VNAP	AUTO					
Accession Number	(0008,0050)	SH	See matching field in table 8.1-1	VNAP	MWL/USER					
		SRI	Document Series							
Modality	(0008,0060)	CS	SR	ALWAYS	CONFIG					
Series Instance UID	(0020,000E)	UI	See matching field in table 8.1-1	ALWAYS	AUTO					
Series Number	(0020,0011)	IS	Generated by	ALWAYS	AUTO					

Hologic, Inc. Page 81 of 115

			Apex								
Referenced Performed Procedure	0008,1111	SQ	NULL	ЕМРТҮ	AUTO						
Step Sequence											
	General Equipment Module										
Manufacturer	(0008,0070)	LO	HOLOGIC	ALWAYS	AUTO						
Institution Name	(0008,0080)	LO	From Configuration	ALWAYS	CONFIG						
Manfr's Model Name	(0008,1090)	LO	From Configuration	ALWAYS	CONFIG						
Device S/N	(0018,1000)	LO	From Configuration	ALWAYS	CONFIG						
S/W Versions	(0018,1020)	LO	From Configuration	ALWAYS	CONFIG						
	SR	Docur	nent General Modul	e							
Instance Number	(0020,0013)	IS	Generated by Apex	ALWAYS	AUTO						
Completion Flag	(0040,A491)	CS	COMPLETED	ALWAYS	AUTO						
Verification Flag	(0040,A493)	CS	UNVERIFIED	ALWAYS	AUTO						
Content Date	(0008,0023)	DA	Scan Analysis Date	ALWAYS	AUTO						
Content Time	(0008,0033)	TM	Scan Analysis Time	ALWAYS	AUTO						
Performed Procedure Code Sequence	(0040,A372)	SQ	NULL	EMPTY	AUTO						
	SR	Docur	nent Content Modul	e							
Value Type	(0040,A040)	CS	CONTAINER	ALWAYS	AUTO						
Concept Name Code Sequence	(0040,A043)	SQ	One Item containing (2-0-01, 99HOLXDXA, "Hologic DXA Structured Report")	ALWAYS	AUTO						

Hologic, Inc. Page 82 of 115

Continuity of Content	(0040,A050)	CS	SEPARATE	ALWAYS	AUTO
Content Sequence	(0040,A730)	SQ	Sequence contains multiple Items according to Private TID 6000	ALWAYS	AUTO
		SOP (Common Module		
Specific Character Set	(0008,0005)	CS	ISO_IR 192, included only if configured to use Unicode	ANAP	CONFIG
SOP Class UID	(0008,0016)	UI	Enhanced SR Storage SOP Class UID	ALWAYS	AUTO
SOP Instance UID	(0008,0018)	UI	Generated by Apex	ALWAYS	AUTO

8.1.2. Usage of Attributes from Received IODs

Table 8.1-4.
Used Attributes in Received IODs

Attribute Name	Tag	VR
Manufacturer	(0008,0070)	LO
Study Instance UID	(0020,000D)	UI
Series Instance UID	(0020,000E)	UI
Date of Secondary Capture	(0018,1012)	DA
Time of Secondary Capture	(0018,1014)	TM
P File Name	(0023,1001)	LO
P File Data	(0023,1002)	OB
P File Length	(0023,1003)	UL
R File Data	(0023,1004)	OB
R File Length	(0023,1005)	UL

Hologic, Inc. Page 83 of 115

8.1.3. Attribute Mapping

The relationships between attributes received via Modality Worklist, stored in acquired images and communicated via MPPS are summarized in the table below. The format and conventions used in the table are the same as the corresponding table in DICOM Part 4, Annex M.6.

Table 8.1-5.
Attribute Mapping between Modality Worklist, Image, and MPPS

	ng between Modanty Workin	
Modality Worklist	Image IOD	MPPS IOD
Patient Name*	Patient Name	Patient Name
Patient ID*	Patient ID	Patient ID
Patient DOB*	Patient DOB	Patient DOB
Patient Sex	Patient Sex	Patient Sex
Referring Physician Name*	Referring Physician Name	
		Scheduled Step Attribute Sequence
Study Instance UID	Study Instance UID	>Study Instance UID
Referenced Study Sequence		> Referenced Study Sequence
Accession Number	Accession Number	>Accession Number
Placer Order Number		> Placer Order Number
Filler Order Number		> Filler Order Number
	Request Attribute Sequence	
Requested Procedure ID	> Requested Procedure ID	> Requested Procedure ID
Requested Procedure Description		> Requested Procedure Description
Scheduled Procedure Step ID	> Scheduled Procedure Step ID	> Scheduled Procedure Step ID
Scheduled Procedure Step Description	> Scheduled Procedure Step Description	> Scheduled Procedure Step Description
Scheduled Protocol Code Sequence		> Scheduled Protocol Code Sequence
Scheduled Station AE Title	AE Title	Performed Station AE Title

Hologic, Inc. Page 84 of 115

	Study Date	Performed Procedure Step Start Date
	Study Time	Performed Procedure Step Start Time
Scheduled Procedure Step ID*	Procedure Code	Performed Procedure Step ID
Modality	Modality	Modality
Other Patient Ids	Other Patient Ids	
Study Description*	Study Description	
		Performed Series Sequence
	Series Instance UID	>Series Instance UID

^{*} This Apex field may be mapped to a different Worklist attribute or not mapped at all. In this case value of that attribute will be used, or the value will no be used at all.

8.1.4. Coerced/Modified Fields

Table 8.1-6.
Attributes that may be coerced

Attribute	Coercion Condition	
Patient Name	1. User action	
	2. Automatic truncation if obtained from Worklist and exceeds length used by Apex: First name – 25 characters, and middle name – 8 characters	
Patient ID	User action	
Patient Ethnicity	User action	
Patient Date of Birth	User action	
Patient Sex	User action	
Referring Physician	 User action Automatic truncation if obtained from Worklist and exceeds length used by Apex: 25 characters combined for all components 	

Hologic, Inc. Page 85 of 115

Accession Number	User action
Study Instance UID	User action

8.2. Data Dictionary of Private Attributes

Table 8.2-1.

Dictionary of Private Attributes used by Apex

T	Dictionary of Frivate Attributes us	•	X7N #	
Tag	Attribute Name	VR	VM	
	Private Patient Questionnaire	Group	1	
(0011,0010)	Private Creator	LO	1	
(0011,1000)	Questionnaire Data	OB	1	
	Private Report Data Gro	up		
(0019,0010)	Private Creator	LO	1	
(0019,1000)	Report Data	UT	1	
	Private Scan Files Data Gr	oup		
(0023,0010)	Private Creator	LO	1	
(0023,1000)	Encoding Scheme	LO	1	
(0023,1001)	P File Name	LO	1	
(0023,1002)	P File Data	OB	1	
(0023,1003)	P File Length	UL	1	
(0023,1004)	R File Data	OB	1	
(0023,1005)	R File Length	UL	1	
Private Graph Data Group				
(0029,0010)	Private Creator	LO	1	
(0029,1000)	Graph Bitmap Data	ОВ	1	
(0029,1001)	Graph Bitmap Size	UL	1	
Private Flags Group				
(0013,0010)	Private Creator	LO	1	
(0013,1000)	IVA Results Flag	LO	1	

Hologic, Inc. Page 86 of 115

8.3. Coded Terminology and Templates

The Apex AE is capable of supporting arbitrary coding schemes. The contents of Code Sequences supplied in Worklist items can be mapped to Image IOD and MPPS attributes.

8.3.1. Context Groups

In the tables below, the Code Meanings are provided in English, but when creating a SR object they are translated into the selected language of the application.

Table 8.3.1-1

Private Context Group – Report Types

Coding Scheme Designator		
(0008,0102)	(0008,0100)	(0008,0104)
99HOLXDXA	1-1-01	BMD Report
99HOLXDXA	1-1-02	Extended AP Lumbar Spine Report
99HOLXDXA	1-1-03	Combined AP/Lateral Report
99HOLXDXA	1-1-04	Standardized BMD Report
99HOLXDXA	1-1-05	Extended AP Lumbar Spine with Standardized BMD Report
99HOLXDXA	1-1-06	Clinical Body Composition (BCA) Report
99HOLXDXA	1-1-07	Body Composition with BMD Report
99HOLXDXA	1-1-08	Hip Structure Analysis Report
99HOLXDXA	1-1-09	Dual Hip Report
99HOLXDXA	1-1-10	Extended Dual Hip Report
99HOLXDXA	1-2-01	BMD Rate of Change Report
99HOLXDXA	1-2-02	Extended Hip Rate of Change Report
99HOLXDXA	1-2-03	Body Composition with BMD Rate of Change Report
99HOLXDXA	1-2-04	Body Composition (BCA) Rate of Change Report
99HOLXDXA	1-2-05	Dual Hip Rate of Change Report
99HOLXDXA	1-3-01	IVA Report
99HOLXDXA	1-3-02	SE Femur Report

Table 8.3.1-2
Private Context Group – Report Data

Hologic, Inc. Page 87 of 115

Coding Scheme Designator	Code Value	Code Meaning	
(0008,0102)	(0008,0100)	(0008,0104)	
99HOLXDXA	2-0-01	Hologic DXA Structured Report	
	Scan Infor	mation	
99HOLXDXA	2-1-00	Scan Information	
99HOLXDXA	2-1-01	Scan ID	
99HOLXDXA	2-1-02	Scan Date	
99HOLXDXA	2-1-03	Scan Type	
99HOLXDXA	2-1-04	Analysis Date Time	
99HOLXDXA	2-1-05	Analysis Version	
99HOLXDXA	2-1-06	Analysis Type	
99HOLXDXA	2-1-07	Operator	
99HOLXDXA	2-1-08	Model	
99HOLXDXA	2-1-09	Serial Number	
99HOLXDXA	2-1-10	Scan Comment	
99HOLXDXA	2-1-11	Reference Curve Source	
1	Analysis Result	s Set Names	
99HOLXDXA	2-2-00	Results Set Title	
99HOLXDXA	2-2-01	Results Set 1	
99HOLXDXA	2-2-02	Results Set 2	
99HOLXDXA	2-2-03	Results Set 3	
99HOLXDXA	2-2-04	Results Set 4	
99HOLXDXA	2-2-05	Results Set 5	
99HOLXDXA	2-2-06	Results Set 6	
99HOLXDXA	2-2-07	Results Set 7	
99HOLXDXA	2-2-08	Results Set 8	
99HOLXDXA	2-2-09	Results Set 9	
99HOLXDXA	2-2-10	Results Set 10	
Scan Data			
99HOLXDXA	2-3-01	DAP	
99HOLXDXA	2-3-02	ACF	

Hologic, Inc. Page 88 of 115

_		T
99HOLXDXA	2-3-03	BCF
Patient Data		
99HOLXDXA	2-4-01	Patient Height
99HOLXDXA	2-4-02	Patient Weight
99HOLXDXA	2-4-03	Ethnicity

Table 8.3.2-3

Private Context Group – Results and Measures Names

C. I. C. L. D. C. L. V. L. C. L. V. L. C. L. W. L.				
Coding Scheme Designator	Code Value	Code Meaning		
(0008,0102)	(0008,0100)	(0008,0104)		
	Result T	ypes		
99HOLXDXA	3-1-01	Region		
99HOLXDXA	3-1-02	Area		
99HOLXDXA	3-1-03	BMC		
99HOLXDXA	3-1-04	BMD		
99HOLXDXA	3-1-05	T-Score		
99HOLXDXA	3-1-06	Z-Score		
99HOLXDXA	3-1-07	Peak Reference		
99HOLXDXA	3-1-08	Age Matched		
99HOLXDXA	3-2-01	Standardized BMD		
99HOLXDXA	3-2-02	WA-BMD		
99HOLXDXA	3-3-01	Sub Peri. Width		
99HOLXDXA	3-3-02	Endo Cort. Width		
99HOLXDXA	3-3-03	CSA		
99HOLXDXA	3-3-04	CSMI		
99HOLXDXA	3-3-05	Z		
99HOLXDXA	3-3-06	Cort. Thick		
99HOLXDXA	3-3-07	BR		
99HOLXDXA	3-4-01	Fat Mass		
99HOLXDXA	3-4-02	Lean + BMC		
99HOLXDXA	3-4-03	% Fat		
99HOLXDXA	3-4-04	Lean Mass		

Hologic, Inc. Page 89 of 115

99HOLXDXA 3-4-05 Total Mass 99HOLXDXA 3-4-06 Result 99HOLXDXA 3-4-07 %Fat Percentile Young Normal 99HOLXDXA 3-4-08 %Fat Percentile Age Matched 99HOLXDXA 3-4-09 Percentile Age Matched 99HOLXDXA 3-4-10 Percentile Age Matched 99HOLXDXA 3-4-11 Measure 99HOLXDXA 3-4-12 %Fat T-Score 99HOLXDXA 3-4-13 %Fat Z-Score 99HOLXDXA 3-5-01 Change vs Baseline 99HOLXDXA 3-5-02 Change per Month vs Baseline 99HOLXDXA 3-5-03 Change per Month vs Previous 99HOLXDXA 3-6-04 Height US 99HOLXDXA 3-6-01 Height Wetric 99HOLXDXA 3-6-02 Height Metric 99HOLXDXA 3-6-03 Weight Metric 99HOLXDXA 3-6-05 BMI 99HOLXDXA 3-6-06 L1L2L3L4 BMC 99HOLXDXA 3-6-07 Subtotal BMC 99HOLXDXA 3-7-01 Fract			
99HOLXDXA 3-4-07 %Fat Percentile Young Normal 99HOLXDXA 3-4-08 %Fat Percentile Age Matched 99HOLXDXA 3-4-09 Percentile Young Normal 99HOLXDXA 3-4-10 Percentile Age Matched 99HOLXDXA 3-4-11 Measure 99HOLXDXA 3-4-12 %Fat T-Score 99HOLXDXA 3-5-01 Change vs Baseline 99HOLXDXA 3-5-01 Change vs Previous 99HOLXDXA 3-5-02 Change per Month vs Baseline 99HOLXDXA 3-5-03 Change per Month vs Previous 99HOLXDXA 3-5-04 Change per Month vs Previous 99HOLXDXA 3-6-01 Height US 99HOLXDXA 3-6-02 Height Metric 99HOLXDXA 3-6-03 Weight US 99HOLXDXA 3-6-04 Weight Metric 99HOLXDXA 3-6-05 BMI 99HOLXDXA 3-6-06 L1L2L3L4 BMC 99HOLXDXA 3-6-08 Subtotal BMD 99HOLXDXA 3-6-09 Percentile 99HOLXDXA 3-7-	99HOLXDXA	3-4-05	Total Mass
99HOLXDXA 3-4-08 %Fat Percentile Age Matched 99HOLXDXA 3-4-09 Percentile Young Normal 99HOLXDXA 3-4-10 Percentile Age Matched 99HOLXDXA 3-4-11 Measure 99HOLXDXA 3-4-12 %Fat T-Score 99HOLXDXA 3-4-13 %Fat Z-Score 99HOLXDXA 3-5-01 Change vs Baseline 99HOLXDXA 3-5-02 Change per Month vs Baseline 99HOLXDXA 3-5-03 Change per Month vs Previous 99HOLXDXA 3-5-04 Change per Month vs Previous 99HOLXDXA 3-6-01 Height US 99HOLXDXA 3-6-02 Height Metric 99HOLXDXA 3-6-03 Weight US 99HOLXDXA 3-6-04 Weight Metric 99HOLXDXA 3-6-05 BMI 99HOLXDXA 3-6-06 L1L2L3L4 BMC 99HOLXDXA 3-6-08 Subtotal BMD 99HOLXDXA 3-6-08 Subtotal BMD 99HOLXDXA 3-7-01 Fracture Risk Without Prior Fracture 99HOLXDXA	99HOLXDXA	3-4-06	Result
99HOLXDXA 3-4-09 Percentile Young Normal 99HOLXDXA 3-4-10 Percentile Age Matched 99HOLXDXA 3-4-11 Measure 99HOLXDXA 3-4-12 %Fat T-Score 99HOLXDXA 3-4-13 %Fat Z-Score 99HOLXDXA 3-5-01 Change vs Baseline 99HOLXDXA 3-5-02 Change per Month vs Baseline 99HOLXDXA 3-5-03 Change per Month vs Previous 99HOLXDXA 3-5-04 Change per Month vs Previous 99HOLXDXA 3-6-01 Height US 99HOLXDXA 3-6-02 Height Metric 99HOLXDXA 3-6-03 Weight US 99HOLXDXA 3-6-04 Weight Metric 99HOLXDXA 3-6-05 BMI 99HOLXDXA 3-6-06 L1L2L3L4 BMC 99HOLXDXA 3-6-07 Subtotal BMC 99HOLXDXA 3-6-08 Subtotal BMD 99HOLXDXA 3-7-01 Fracture Type 99HOLXDXA 3-7-02 Fracture Risk Without Prior Fracture 99HOLXDXA 3-8-03	99HOLXDXA	3-4-07	%Fat Percentile Young Normal
99HOLXDXA 3-4-10 Percentile Age Matched 99HOLXDXA 3-4-11 Measure 99HOLXDXA 3-4-12 % Fat T-Score 99HOLXDXA 3-4-13 % Fat Z-Score 99HOLXDXA 3-5-01 Change vs Baseline 99HOLXDXA 3-5-02 Change per Month vs Baseline 99HOLXDXA 3-5-03 Change per Month vs Previous 99HOLXDXA 3-5-04 Change per Month vs Previous 99HOLXDXA 3-6-01 Height US 99HOLXDXA 3-6-02 Height Metric 99HOLXDXA 3-6-03 Weight US 99HOLXDXA 3-6-04 Weight Metric 99HOLXDXA 3-6-05 BMI 99HOLXDXA 3-6-06 L1L2L3L4 BMC 99HOLXDXA 3-6-07 Subtotal BMC 99HOLXDXA 3-6-08 Subtotal BMD 99HOLXDXA 3-6-09 Percentile 99HOLXDXA 3-7-01 Fracture Type 99HOLXDXA 3-7-02 Fracture Risk Without Prior Fracture 99HOLXDXA 3-8-01 H	99HOLXDXA	3-4-08	%Fat Percentile Age Matched
99HOLXDXA 3-4-11 Measure 99HOLXDXA 3-4-12 %Fat T-Score 99HOLXDXA 3-4-13 %Fat Z-Score 99HOLXDXA 3-5-01 Change vs Baseline 99HOLXDXA 3-5-02 Change per Month vs Baseline 99HOLXDXA 3-5-03 Change per Month vs Previous 99HOLXDXA 3-6-01 Height US 99HOLXDXA 3-6-02 Height Metric 99HOLXDXA 3-6-03 Weight WS 99HOLXDXA 3-6-04 Weight Metric 99HOLXDXA 3-6-05 BMI 99HOLXDXA 3-6-06 L1L2L3L4 BMC 99HOLXDXA 3-6-07 Subtotal BMC 99HOLXDXA 3-6-08 Subtotal BMD 99HOLXDXA 3-6-09 Percentile 99HOLXDXA 3-7-01 Fracture Type 99HOLXDXA 3-7-02 Fracture Risk Without Prior Fracture 99HOLXDXA 3-8-01 Height Posterior 99HOLXDXA 3-8-01 Height Anterior 99HOLXDXA 3-8-04 Deformity <td>99HOLXDXA</td> <td>3-4-09</td> <td>Percentile Young Normal</td>	99HOLXDXA	3-4-09	Percentile Young Normal
99HOLXDXA 3-4-12 %Fat T-Score 99HOLXDXA 3-4-13 %Fat Z-Score 99HOLXDXA 3-5-01 Change vs Baseline 99HOLXDXA 3-5-02 Change per Month vs Baseline 99HOLXDXA 3-5-03 Change per Month vs Previous 99HOLXDXA 3-5-04 Change per Month vs Previous 99HOLXDXA 3-6-01 Height US 99HOLXDXA 3-6-02 Height Metric 99HOLXDXA 3-6-03 Weight Metric 99HOLXDXA 3-6-04 Weight Metric 99HOLXDXA 3-6-05 BMI 99HOLXDXA 3-6-06 L1L2L3L4 BMC 99HOLXDXA 3-6-07 Subtotal BMC 99HOLXDXA 3-6-08 Subtotal BMD 99HOLXDXA 3-6-09 Percentile 99HOLXDXA 3-7-01 Fracture Type 99HOLXDXA 3-7-02 Fracture Risk Without Prior Fracture 99HOLXDXA 3-8-01 Height Posterior 99HOLXDXA 3-8-01 Height Anterior 99HOLXDXA 3-8-04 <	99HOLXDXA	3-4-10	Percentile Age Matched
99HOLXDXA 3-4-13 %Fat Z-Score 99HOLXDXA 3-5-01 Change vs Baseline 99HOLXDXA 3-5-02 Change vs Previous 99HOLXDXA 3-5-03 Change per Month vs Baseline 99HOLXDXA 3-5-04 Change per Month vs Previous 99HOLXDXA 3-6-01 Height US 99HOLXDXA 3-6-02 Height Metric 99HOLXDXA 3-6-03 Weight US 99HOLXDXA 3-6-04 Weight Metric 99HOLXDXA 3-6-05 BMI 99HOLXDXA 3-6-06 L1L2L3L4 BMC 99HOLXDXA 3-6-07 Subtotal BMC 99HOLXDXA 3-6-08 Subtotal BMD 99HOLXDXA 3-6-09 Percentile 99HOLXDXA 3-7-01 Fracture Type 99HOLXDXA 3-7-02 Fracture Risk With Ont Prior Fracture 99HOLXDXA 3-8-01 Height Posterior 99HOLXDXA 3-8-02 Height Mid 99HOLXDXA 3-8-03 Height Anterior 99HOLXDXA 3-8-04 Deformity Gr	99HOLXDXA	3-4-11	Measure
99HOLXDXA 3-5-01 Change vs Baseline 99HOLXDXA 3-5-02 Change vs Previous 99HOLXDXA 3-5-03 Change per Month vs Baseline 99HOLXDXA 3-5-04 Change per Month vs Previous 99HOLXDXA 3-6-01 Height US 99HOLXDXA 3-6-02 Height Metric 99HOLXDXA 3-6-03 Weight US 99HOLXDXA 3-6-04 Weight Metric 99HOLXDXA 3-6-05 BMI 99HOLXDXA 3-6-06 L1L2L3L4 BMC 99HOLXDXA 3-6-07 Subtotal BMC 99HOLXDXA 3-6-08 Subtotal BMD 99HOLXDXA 3-6-09 Percentile 99HOLXDXA 3-7-01 Fracture Type 99HOLXDXA 3-7-02 Fracture Risk Without Prior Fracture 99HOLXDXA 3-8-01 Height Posterior 99HOLXDXA 3-8-02 Height Mid 99HOLXDXA 3-8-03 Height Anterior 99HOLXDXA 3-8-04 Deformity Grade	99HOLXDXA	3-4-12	%Fat T-Score
99HOLXDXA 3-5-02 Change vs Previous 99HOLXDXA 3-5-03 Change per Month vs Baseline 99HOLXDXA 3-5-04 Change per Month vs Previous 99HOLXDXA 3-6-01 Height US 99HOLXDXA 3-6-02 Height Metric 99HOLXDXA 3-6-03 Weight US 99HOLXDXA 3-6-04 Weight Metric 99HOLXDXA 3-6-05 BMI 99HOLXDXA 3-6-06 L1L2L3L4 BMC 99HOLXDXA 3-6-07 Subtotal BMC 99HOLXDXA 3-6-08 Subtotal BMD 99HOLXDXA 3-6-09 Percentile 99HOLXDXA 3-7-01 Fracture Type 99HOLXDXA 3-7-02 Fracture Risk Without Prior Fracture 99HOLXDXA 3-8-01 Height Posterior 99HOLXDXA 3-8-02 Height Mid 99HOLXDXA 3-8-03 Height Anterior 99HOLXDXA 3-8-04 Deformity 99HOLXDXA 3-8-05 Deformity Grade	99HOLXDXA	3-4-13	%Fat Z-Score
99HOLXDXA 3-5-03 Change per Month vs Baseline 99HOLXDXA 3-5-04 Change per Month vs Previous 99HOLXDXA 3-6-01 Height US 99HOLXDXA 3-6-02 Height Metric 99HOLXDXA 3-6-03 Weight US 99HOLXDXA 3-6-04 Weight Metric 99HOLXDXA 3-6-05 BMI 99HOLXDXA 3-6-05 BMI 99HOLXDXA 3-6-06 L112L3L4 BMC 99HOLXDXA 3-6-07 Subtotal BMC 99HOLXDXA 3-6-08 Subtotal BMD 99HOLXDXA 3-6-09 Percentile 99HOLXDXA 3-7-01 Fracture Type 99HOLXDXA 3-7-02 Fracture Risk Without Prior Fracture 99HOLXDXA 3-7-03 Fracture Risk With Prior Fracture 99HOLXDXA 3-8-01 Height Posterior 99HOLXDXA 3-8-02 Height Mid 99HOLXDXA 3-8-03 Height Anterior 99HOLXDXA 3-8-04 Deformity Grade	99HOLXDXA	3-5-01	Change vs Baseline
99HOLXDXA 3-5-04 Change per Month vs Previous 99HOLXDXA 3-6-01 Height US 99HOLXDXA 3-6-02 Height Metric 99HOLXDXA 3-6-03 Weight US 99HOLXDXA 3-6-04 Weight Metric 99HOLXDXA 3-6-05 BMI 99HOLXDXA 3-6-06 L1L2L3L4 BMC 99HOLXDXA 3-6-07 Subtotal BMC 99HOLXDXA 3-6-08 Subtotal BMD 99HOLXDXA 3-6-09 Percentile 99HOLXDXA 3-7-01 Fracture Type 99HOLXDXA 3-7-02 Fracture Risk Without Prior Fracture 99HOLXDXA 3-8-01 Height Posterior 99HOLXDXA 3-8-02 Height Mid 99HOLXDXA 3-8-03 Height Anterior 99HOLXDXA 3-8-04 Deformity 99HOLXDXA 3-8-05 Deformity Grade	99HOLXDXA	3-5-02	Change vs Previous
99HOLXDXA 3-6-01 Height US 99HOLXDXA 3-6-02 Height Metric 99HOLXDXA 3-6-03 Weight US 99HOLXDXA 3-6-04 Weight Metric 99HOLXDXA 3-6-05 BMI 99HOLXDXA 3-6-06 L1L2L3L4 BMC 99HOLXDXA 3-6-07 Subtotal BMC 99HOLXDXA 3-6-08 Subtotal BMD 99HOLXDXA 3-6-09 Percentile 99HOLXDXA 3-7-01 Fracture Type 99HOLXDXA 3-7-02 Fracture Risk Without Prior Fracture 99HOLXDXA 3-8-01 Height Posterior 99HOLXDXA 3-8-01 Height Mid 99HOLXDXA 3-8-03 Height Anterior 99HOLXDXA 3-8-04 Deformity 99HOLXDXA 3-8-05 Deformity Grade	99HOLXDXA	3-5-03	Change per Month vs Baseline
99HOLXDXA 3-6-02 Height Metric 99HOLXDXA 3-6-03 Weight US 99HOLXDXA 3-6-04 Weight Metric 99HOLXDXA 3-6-05 BMI 99HOLXDXA 3-6-06 L1L2L3L4 BMC 99HOLXDXA 3-6-07 Subtotal BMC 99HOLXDXA 3-6-08 Subtotal BMD 99HOLXDXA 3-6-09 Percentile 99HOLXDXA 3-7-01 Fracture Type 99HOLXDXA 3-7-02 Fracture Risk Without Prior Fracture 99HOLXDXA 3-8-01 Height Posterior 99HOLXDXA 3-8-02 Height Mid 99HOLXDXA 3-8-03 Height Anterior 99HOLXDXA 3-8-04 Deformity 99HOLXDXA 3-8-05 Deformity Grade	99HOLXDXA	3-5-04	Change per Month vs Previous
99HOLXDXA 3-6-03 Weight US 99HOLXDXA 3-6-04 Weight Metric 99HOLXDXA 3-6-05 BMI 99HOLXDXA 3-6-06 L1L2L3L4 BMC 99HOLXDXA 3-6-07 Subtotal BMC 99HOLXDXA 3-6-08 Subtotal BMD 99HOLXDXA 3-6-09 Percentile 99HOLXDXA 3-7-01 Fracture Type 99HOLXDXA 3-7-02 Fracture Risk Without Prior Fracture 99HOLXDXA 3-8-01 Height Posterior 99HOLXDXA 3-8-01 Height Mid 99HOLXDXA 3-8-03 Height Anterior 99HOLXDXA 3-8-04 Deformity 99HOLXDXA 3-8-05 Deformity Grade	99HOLXDXA	3-6-01	Height US
99HOLXDXA 3-6-04 Weight Metric 99HOLXDXA 3-6-05 BMI 99HOLXDXA 3-6-06 L1L2L3L4 BMC 99HOLXDXA 3-6-07 Subtotal BMC 99HOLXDXA 3-6-08 Subtotal BMD 99HOLXDXA 3-6-09 Percentile 99HOLXDXA 3-7-01 Fracture Type 99HOLXDXA 3-7-02 Fracture Risk Without Prior Fracture 99HOLXDXA 3-7-03 Fracture Risk With Prior Fracture 99HOLXDXA 3-8-01 Height Posterior 99HOLXDXA 3-8-02 Height Mid 99HOLXDXA 3-8-03 Height Anterior 99HOLXDXA 3-8-04 Deformity 99HOLXDXA 3-8-05 Deformity Grade	99HOLXDXA	3-6-02	Height Metric
99HOLXDXA 3-6-05 BMI 99HOLXDXA 3-6-06 L1L2L3L4 BMC 99HOLXDXA 3-6-07 Subtotal BMC 99HOLXDXA 3-6-08 Subtotal BMD 99HOLXDXA 3-6-09 Percentile 99HOLXDXA 3-7-01 Fracture Type 99HOLXDXA 3-7-02 Fracture Risk Without Prior Fracture 99HOLXDXA 3-7-03 Fracture Risk With Prior Fracture 99HOLXDXA 3-8-01 Height Posterior 99HOLXDXA 3-8-02 Height Mid 99HOLXDXA 3-8-03 Height Anterior 99HOLXDXA 3-8-04 Deformity 99HOLXDXA 3-8-05 Deformity Grade	99HOLXDXA	3-6-03	Weight US
99HOLXDXA 3-6-06 Subtotal BMC 99HOLXDXA 3-6-08 Subtotal BMD 99HOLXDXA 3-6-09 Percentile 99HOLXDXA 3-7-01 Fracture Type 99HOLXDXA 3-7-02 Fracture Risk Without Prior Fracture 99HOLXDXA 3-7-03 Fracture Risk With Prior Fracture 99HOLXDXA 3-8-01 Height Posterior 99HOLXDXA 3-8-02 Height Mid 99HOLXDXA 3-8-03 Height Anterior 99HOLXDXA 3-8-04 Deformity 99HOLXDXA 3-8-05 Deformity Grade	99HOLXDXA	3-6-04	Weight Metric
99HOLXDXA 3-6-08 Subtotal BMD 99HOLXDXA 3-6-09 Percentile 99HOLXDXA 3-7-01 Fracture Type 99HOLXDXA 3-7-02 Fracture Risk Without Prior Fracture 99HOLXDXA 3-7-03 Fracture Risk With Prior Fracture 99HOLXDXA 3-8-01 Height Posterior 99HOLXDXA 3-8-02 Height Mid 99HOLXDXA 3-8-03 Height Anterior 99HOLXDXA 3-8-04 Deformity 99HOLXDXA 3-8-05 Deformity Grade	99HOLXDXA	3-6-05	BMI
99HOLXDXA 3-6-08 Subtotal BMD 99HOLXDXA 3-6-09 Percentile 99HOLXDXA 3-7-01 Fracture Type 99HOLXDXA 3-7-02 Fracture Risk Without Prior Fracture 99HOLXDXA 3-7-03 Fracture Risk With Prior Fracture 99HOLXDXA 3-8-01 Height Posterior 99HOLXDXA 3-8-02 Height Mid 99HOLXDXA 3-8-03 Height Anterior 99HOLXDXA 3-8-04 Deformity 99HOLXDXA 3-8-05 Deformity Grade	99HOLXDXA	3-6-06	L1L2L3L4 BMC
99HOLXDXA 3-6-09 Percentile 99HOLXDXA 3-7-01 Fracture Type 99HOLXDXA 3-7-02 Fracture Risk Without Prior Fracture 99HOLXDXA 3-7-03 Fracture Risk With Prior Fracture 99HOLXDXA 3-8-01 Height Posterior 99HOLXDXA 3-8-02 Height Mid 99HOLXDXA 3-8-03 Height Anterior 99HOLXDXA 3-8-04 Deformity 99HOLXDXA 3-8-05 Deformity Grade	99HOLXDXA	3-6-07	Subtotal BMC
99HOLXDXA 3-7-02 Fracture Risk Without Prior Fracture 99HOLXDXA 3-7-03 Fracture Risk With Prior Fracture 99HOLXDXA 3-8-01 Height Posterior 99HOLXDXA 3-8-02 Height Mid 99HOLXDXA 3-8-03 Height Anterior 99HOLXDXA 3-8-04 Deformity 99HOLXDXA 3-8-05 Deformity Grade	99HOLXDXA	3-6-08	Subtotal BMD
99HOLXDXA 3-7-02 Fracture Risk Without Prior Fracture 99HOLXDXA 3-7-03 Fracture Risk With Prior Fracture 99HOLXDXA 3-8-01 Height Posterior 99HOLXDXA 3-8-02 Height Mid 99HOLXDXA 3-8-03 Height Anterior 99HOLXDXA 3-8-04 Deformity 99HOLXDXA 3-8-05 Deformity Grade	99HOLXDXA	3-6-09	Percentile
99HOLXDXA 3-7-03 Fracture Risk With Prior Fracture 99HOLXDXA 3-8-01 Height Posterior 99HOLXDXA 3-8-02 Height Mid 99HOLXDXA 3-8-03 Height Anterior 99HOLXDXA 3-8-04 Deformity 99HOLXDXA 3-8-05 Deformity Grade	99HOLXDXA	3-7-01	Fracture Type
99HOLXDXA 3-8-01 Height Posterior 99HOLXDXA 3-8-02 Height Mid 99HOLXDXA 3-8-03 Height Anterior 99HOLXDXA 3-8-04 Deformity 99HOLXDXA 3-8-05 Deformity Grade	99HOLXDXA	3-7-02	Fracture Risk Without Prior Fracture
99HOLXDXA 3-8-02 Height Mid 99HOLXDXA 3-8-03 Height Anterior 99HOLXDXA 3-8-04 Deformity 99HOLXDXA 3-8-05 Deformity Grade	99HOLXDXA	3-7-03	Fracture Risk With Prior Fracture
99HOLXDXA 3-8-03 Height Anterior 99HOLXDXA 3-8-04 Deformity 99HOLXDXA 3-8-05 Deformity Grade	99HOLXDXA	3-8-01	Height Posterior
99HOLXDXA3-8-04Deformity99HOLXDXA3-8-05Deformity Grade	99HOLXDXA	3-8-02	Height Mid
99HOLXDXA 3-8-05 Deformity Grade	99HOLXDXA	3-8-03	Height Anterior
	99HOLXDXA	3-8-04	Deformity
99HOLXDXA 3-8-06 Percent Deformation Wedge	99HOLXDXA	3-8-05	Deformity Grade
	99HOLXDXA	3-8-06	Percent Deformation Wedge

Hologic, Inc. Page 90 of 115

99HOLXDXA	3-8-07	Percent Deformation Biconcave
99HOLXDXA	3-8-08	Percent Deformation Crush
MOLADAN	Measu	
99HOLXDXA	3-9-01	k
99HOLXDXA	3-9-02	d0
99HOLXDXA	3-9-02	ROI Width
99HOLXDXA	3-9-04	ROI Height
99HOLXDXA	3-9-05	Footnote
99HOLXDXA	3-9-06	Thickness
99HOLXDXA	3-9-07	WHO Classification
99HOLXDXA	3-9-08	Fracture Risk
99HOLXDXA	3-9-09	Physician Comment
99HOLXDXA	3-9-10	Footnote 2
99HOLXDXA	3-9-11	Text
99HOLXDXA	3-9-12	Region Name
99HOLXDXA	3-9-13	HAL
99HOLXDXA	3-9-14	Neck Width
99HOLXDXA	3-9-15	Neck Height
99HOLXDXA	3-9-16	Neck Shaft Angle
99HOLXDXA	5-1-01	Total Body % Fat
99HOLXDXA	5-1-02	Fat Mass/Height2 (kg/m2)
99HOLXDXA	5-1-03	Android/Gynoid Ratio
99HOLXDXA	5-1-04	% Fat Trunk / % Fat Legs
99HOLXDXA	5-1-05	Trunk / Limb Fat Mass Ratio
99HOLXDXA	5-1-06	(Lean + BMC)/Height2 (kg/m2)
99HOLXDXA	5-1-07	Appen. (Lean + BMC)/Height2 (kg/m2)
99HOLXDXA	5-1-08	Android %Fat
99HOLXDXA	5-1-09	Gynoid %Fat
99HOLXDXA	5-1-10	Total Fat Mass (g)
99HOLXDXA	5-1-11	Total Lean + BMC Mass (g)
99HOLXDXA	5-1-12	Age

Hologic, Inc. Page 91 of 115

99HOLXDXA	5-1-13	Est. VAT Mass (g)
99HOLXDXA	5-1-14	Est. VAT Volume (cm2)
99HOLXDXA	5-1-15	Est. VAT Area (cm2)
99HOLXDXA	5-2-01	Ruler ID
99HOLXDXA	5-2-02	Wholebody Ruler Length
99HOLXDXA	5-2-03	Femur Ruler Length

Table 8.3.1-4
Private Context Group – Regions and Labels

		Acgions and Euseis
Coding Scheme Designator	Code Value	Code Meaning
(0008,0102)	(0008,0100)	(0008,0104)
	Regio	ns
99HOLXDXA	4-1-01	Total
99HOLXDXA	4-1-02	Subtotal
99HOLXDXA	4-1-03	Scan
99HOLXDXA	4-2-01	L1
99HOLXDXA	4-2-02	L2
99HOLXDXA	4-2-03	L3
99HOLXDXA	4-2-04	L4
99HOLXDXA	4-2-05	L5
99HOLXDXA	4-2-06	T4
99HOLXDXA	4-2-07	T5
99HOLXDXA	4-2-08	Т6
99HOLXDXA	4-2-09	Т7
99HOLXDXA	4-2-10	Т8
99HOLXDXA	4-2-11	Т9
99HOLXDXA	4-2-12	T10
99HOLXDXA	4-2-13	T11
99HOLXDXA	4-2-14	T12
99HOLXDXA	4-2-15	L1-L2
99HOLXDXA	4-2-16	L1,L3
99HOLXDXA	4-2-17	L1,L4

Hologic, Inc. Page 92 of 115

	1	<u> </u>
99HOLXDXA	4-2-18	L2-L3
99HOLXDXA	4-2-19	L2,L4
99HOLXDXA	4-2-20	L3-L4
99HOLXDXA	4-2-21	L1-L3
99HOLXDXA	4-2-22	L1-L2,L4
99HOLXDXA	4-2-23	L1,L3-L4
99HOLXDXA	4-2-24	L2-L4
99HOLXDXA	4-2-25	L1-L4
99HOLXDXA	4-2-26	L2,L5
99HOLXDXA	4-2-27	L3,L5
99HOLXDXA	4-2-28	L4-L5
99HOLXDXA	4-2-29	L2-L3,L5
99HOLXDXA	4-2-30	L2,L4-L5
99HOLXDXA	4-2-31	L3-L5
99HOLXDXA	4-2-32	L2-L5
99HOLXDXA	4-3-01	AP Total
99HOLXDXA	4-3-02	Mid L1
99HOLXDXA	4-3-03	Mid L2
99HOLXDXA	4-3-04	Mid L3
99HOLXDXA	4-3-05	Mid L4
99HOLXDXA	4-3-06	Mid L5
99HOLXDXA	4-3-07	Mid Total
99HOLXDXA	4-3-08	Lateral L1
99HOLXDXA	4-3-09	Lateral L2
99HOLXDXA	4-3-10	Lateral L3
99HOLXDXA	4-3-11	Lateral L4
99HOLXDXA	4-3-12	Lateral L5
99HOLXDXA	4-3-13	Lateral Total
99HOLXDXA	4-3-14	AP L1
99HOLXDXA	4-3-15	AP L2
99HOLXDXA	4-3-16	AP L3

Hologic, Inc. Page 93 of 115

	T	
99HOLXDXA	4-3-17	AP L4
99HOLXDXA	4-3-18	AP L5
99HOLXDXA	4-4-01	Trochanter
99HOLXDXA	4-4-02	Inter
99HOLXDXA	4-4-03	Neck
99HOLXDXA	4-4-04	Wards
99HOLXDXA	4-4-05	Narrow Neck
99HOLXDXA	4-4-06	Inter Trochanter
99HOLXDXA	4-4-07	Femur Shaft
99HOLXDXA	4-4-08	Neck Shaft Angle
99HOLXDXA	4-4-09	Left
99HOLXDXA	4-4-10	Right
99HOLXDXA	4-4-11	Mean
99HOLXDXA	4-4-12	Diff
99HOLXDXA	4-5-01	UD
99HOLXDXA	4-5-02	MID
99HOLXDXA	4-5-03	1/3
99HOLXDXA	4-6-01	Head
99HOLXDXA	4-6-02	L Arm
99HOLXDXA	4-6-03	R Arm
99HOLXDXA	4-6-04	L Ribs
99HOLXDXA	4-6-05	R Ribs
99HOLXDXA	4-6-06	T Spine
99HOLXDXA	4-6-07	L Spine
99HOLXDXA	4-6-08	Pelvis
99HOLXDXA	4-6-09	L Leg
99HOLXDXA	4-6-10	R Leg
99HOLXDXA	4-6-11	Trunk
99HOLXDXA	4-7-01	R1
99HOLXDXA	4-7-02	R2
99HOLXDXA	4-7-03	R3

Hologic, Inc. Page 94 of 115

1	
4-7-04	R4
4-7-05	R5
4-7-06	R6
4-7-07	R7
4-7-08	R8
4-7-09	R9
4-7-10	R10
4-7-11	R11
4-7-12	R12
4-7-13	R13
4-7-14	Net
4-7-15	Global
Labe	ls
4-8-01	Ruler A
4-8-02	Ruler B
4-8-03	Ruler C
4-8-04	Ruler D
4-8-05	Ruler E
4-8-06	Ruler F
4-9-01	Major Osteoporotic Fracture Risk
4-9-02	Hip Fracture Risk
4-9-03	Reported Fracture Risk Factors
4-9-04	FRAX Limits
4-9-05	FRAX Version
4-9-06	FRAX Disclaimer 1
4-9-07	FRAX Disclaimer 2
4-10-01	Standard Deviation
4-10-02	Automatic IVA Assessment
4-11-01	Results Type
4-11-02	BCA Results
4-11-03	Extended Hip ROC Results
	4-7-05 4-7-06 4-7-07 4-7-08 4-7-09 4-7-10 4-7-11 4-7-12 4-7-13 4-7-14 4-7-15 Labe 4-8-01 4-8-02 4-8-03 4-8-04 4-8-05 4-9-01 4-9-02 4-9-03 4-9-04 4-9-05 4-9-07 4-10-01 4-10-02 4-11-01

Hologic, Inc. Page 95 of 115

99HOLXDXA	4-12-01	HAL

8.3.2. Template Specifications

Private Template TID 6000 – Structured Report Document Contents

			ate TID 6000 –St					
	N	Rel with	VT	Concept	\mathbf{V}	Req	Cond	Value Set
	L	Parent		Name	M	Тур	ition	Constraint
						e		
1			CONTAINER	EV(2-0-01,	1	M		Root Node
				99HOLXD				
				XA,				
				"Hologic				
				DXA				
				Structured				
				Report"				
2	>	CONTAINS	CONTAINER	DCID	1-n	M		
<u>-</u>		COTVITIEND	COTVITALIZA	(8.3.1-1)	1 11	1,1		
				Report				
				Types				
3	>>	CONTAINS	INCLUDE	TID (6017)	1-2	M		
		001(1111)	11,02022	Scan		111		
				Informatio				
				n				
				11				
	1							
L								
4	>>	CONTAINS	INCLUDE	TID (6001)	1-n	M		
				Analysis				
				Results				
5	>>	CONTAINS	NUM	EV(2-3-01,	1	MC	If	UNITS=EV(
				99HOLXD			enabl	cGy*cm2,
				XA, DAP")			ed	UCUM,

Hologic, Inc. Page 96 of 115

							"cGy*cm2")
6	>>	CONTAINS	TEXT	EV(2-1-11, 99HOLXD XA, Reference Curve Source")	1	M	
7	>	CONTAINS	TEXT	EV(2-4-01, 99HOLXD XA, "Patient Height"	1	M	
8	>	CONTAINS	TEXT	EV(2-4-02, 99HOLXD XA, "Patient Weight"	1	M	
9	>	CONTAINS	TEXT	EV(2-4-03, 99HOLXD XA, "Ethnicity"	1	M	

Private Template TID 6001 – Analysis Results

	N L	Rel with Parent	VT	Concept Name	V M	Req Typ e	Condition	Value Set Constra int
1			CONTAIN ER	DT (See Table 8.1-4.2)	1	M		
2	>	CONTAINS	INCLUDE	TID (6002) BMD Results	1-n	MC	IFF BMD or Extended AP Lumbar Spine Report If the region exists	
3	>	CONTAINS	INCLUDE	TID (6003) Standardized BMD Results	1-n	MC	IFF Standardized BMD Report	
4	>	CONTAINS	INCLUDE	TID (6004) Combined AP/Lateral Results	1-n	MC	IFF Combined AP/Lateral Report	
5	>	CONTAINS	INCLUDE	TID (6005) HSA Results	1-n	MC	IFF Hip	

Hologic, Inc. Page 97 of 115

		T		<u> </u>	1			1
							Structured	
							Analysis	
							Report	
6		CONTAINS	NUM	EV(3-9-16,	1	MC	IFF Hip	UNITS=
				99HOLXDXA,			Structured	EV(degr
				"Neck Shaft			Analysis	ees,
				Angle")			Report	UCUM,
							report	"degrees
								")
7	>	CONTAINS	INCLUDE	TID (6006)	1-n	MC	IFF Research	
				Body			Body	
				Composition			Composition	
				Results			Report	
8	>	CONTAINS	INCLUDE	TID (6007)	1-n	MC	IFF Body	
				Body			Composition	
				Composition			with BMC	
				with BMC			Report	
				Results			_	
9	>	CONTAINS	INCLUDE	TID (6008)	1-n	MC	IFF Clinical	
				Clinical Body				
				Composition			Body	
				Results			Composition (PCA) Papart	
10		CONTAINS	INCLUDE	TID (6000)	1-n	MC	(BCA) Report IFF Clinical	
10	>	CONTAINS	INCLUDE	TID (6009)	1-II	MC		
				Adipose Indices			Body	
							Composition	
							(BCA)	
1.1		CONTAINC	INCLUDE	TID (6000) I aan	1	MC	Report IFF Clinical	
11	>	CONTAINS	INCLUDE	TID (6009) Lean + BMC Indices	1-n	MC		
				+ BIVIC Indices			Body	
							Composition	
							(BCA)	
10		CONTAING	INCLUDE	TID (6010)	1	MC	Report	
12	>	CONTAINS	INCLUDE	TID (6010)	1-n	MC	IFF BMD	
				BMD ROC			ROC Report	
				Results			(other than	
							Extended Hip	
12		CONTRAING	CONTRAINT	EV/2 1 01	1	MC	ROC)	
13	>	CONTAINS	CONTAIN	EV(3-1-01,	1-n	MC	IFF Extended	
			ER	99HOLXDXA,			Hip ROC	
1.4		CONTAING	TEVT	"Region"	1	M	Report	
14	>>	CONTAINS	TEXT	EV(3-9-12,	1	M		
				99HOLXDXA,				
1.5		CONTRADIC	DIGITIES	"Region Name")	1	3.6		
15	>>	CONTAINS	INCLUDE	TID (6010)	1-n	M		
				BMD ROC				
				Results				

Hologic, Inc. Page 98 of 115

16	>	CONTAINS	INCLUDE	TID (6011)	1-n	MC	IFF Body	
				Body			Composition	
				Composition			ROC Report	
				ROC Results				
17	>	CONTAINS	INCLUDE	TID (6012)	1-n	UC	If analysis	
				Wholebody			exists	
				Rulers				
18	>	CONTAINS	CONTAIN	EV(2-2-14,			If configured	
			ER	99HOLXDXA,			and analysis	
				"10-year			exists	
				Fracture Risk")				
19	>>	CONTAINS	INCLUDE	TID (6013) 10-	2	MC	If reporting	
				year Fracture			conditions are	
				Risk			met	
20	>>	CONTAINS	TEXT	EV(4-9-03,	1	MC	If factors exist	
				99HOLXDXA,				
				"Reported				
				Fracture Risk				
				Factors"				
21	>>	CONTAINS	TEXT	EV(4-9-04,	1	M		
				99HOLXDXA,				
		G 0 1 77 1 77 7 7		"FRAX Limits"		3.5		
22	>>	CONTAINS	TEXT	EV(4-9-05,	1	M		
				99HOLXDXA,				
		CONTAINS		"FRAX Version"	1	3.6		
	>>	CONTAINS	TEXT	EV(4-9-06,	1	M		
				99HOLXDXA,				
				"FRAX				
22		CONTAING	TEXT.	Disclaimer 1"	1	3.4		
23	>>	CONTAINS	TEXT	EV(4-9-07,	1	M		
				99HOLXDXA,				
				"FRAX Disclaimer 2"				
2.4		CONTRAINC	INCLUE		1	MO	IDD D41 1	
24	>	CONTAINS	INCLUDE	TID(6014),	1-n	MC	IFF Extended	
				Extended Hip			Hip ROC	
25		CONTAINS	INCLUDE	ROC Results	1-n	MC	Report IFF IVA	
23	>	CONTAINS	INCLUDE	TID(6015), IVA Results	1-11	IVIC		
				Results			Report And	
							If the values	
26	>	CONTAINS	INCLUDE	TID(6016),	1	MC	are present IFF IVA	
20		CONTAINS	INCLUDE	Standard	1	IVIC	Report	
				Deviation for			Кероп	
				IVA Results				
27	>	CONTAINS	NUM	EV(3-9-01,	1	MC	If BMD	UNITS=
41	_	CO111111110	110111	L (()) (1 ,	1	1710	II DIVID	011110-

Hologic, Inc. Page 99 of 115

				99HOLXDXA,			Report	EV(1,
				"k")			and	UCUM,
				,			If value	"no
							present	units")
28	>	CONTAINS	NUM	EV(3-9-02,	1	MC	If BMD	UNITS=
	-			99HOLXDXA,			Report	EV(1,
				"d0")			and	UCUM,
							If value	"no
							present	units")
29	>	CONTAINS	NUM	EV(3-9-03,	1	MC	If BMD	UNITS=
2)		CONTAINS	INOM	99HOLXDXA,	1	IVIC	Report	EV(1,
				"ROI Width")			and	UCUM,
				KOI WIUII)			If value	"no
20		CONTRAING	NIT IN A	EV/2 0 04	1	MO	present	units")
30	>	CONTAINS	NUM	EV(3-9-04,	1	MC	If BMD	UNITS=
				99HOLXDXA,			Report	EV(1,
				"ROI Height")			and	UCUM,
							If value	"no
		G0175177	3	777/2 0 0 0		2.50	present	units")
31	>	CONTAINS	NUM	EV(3-9-06,	1	MC	If BMD	UNITS=
				99HOLXDXA,			Report	EV(1,
				"Thickness")			and	UCUM,
							If value	"no
							present	units")
32	>	CONTAINS	TEXT	EV(3-9-05,	1	MC	If value	
				99HOLXDXA,			present	
				"Footnote")				
33	>	CONTAINS	TEXT	EV(3-9-08,	1	MC	If Hip Scan	
				99HOLXDXA,			And	
				"Fracture Risk")			If value	
							present	
34	>	CONTAINS	TEXT	EV(3-9-09,	1	MC	If value	
				99HOLXDXA,			present	
				"Physician			_	
				Comment")				
35	>	CONTAINS	NUM	EV(3-9-13,	1	MC	If Hip Scan	UNITS=
				99HOLXDXA,			And	EV(mm,
				"HAL")			If value	UCUM,
				,			present	"mm")
36	>	CONTAINS	NUM	EV(3-9-14,	1	MC	If Hip Scan	UNITS=
		00111111110		99HOLXDXA,			And	EV(1,
				"Neck Width")			If value	UCUM,
				Tiock Width)			present	"no
							present	units")
37	>	CONTAINS	NUM	EV(3-9-15,	1	MC	If Hip Scan	UNITS=
		CONTAINS	INUIVI	99HOLXDXA,	1	IVIC	And	EV(1,
				JITOLADAA,			Allu	L V (1,

				"Neck Height")			If value present	UCUM, "no units")
38	>	CONTAINS	INCLUDE	TID (6018)	1-n	UC	If analysis	
				Femur Rulers			exists	

Private Template TID 6002: BMD Results

	Private Template TID 6002: BMD Results											
	N	Rel with	VT	Concept	\mathbf{V}	Req	Condition	Value Set				
	L	Parent		Name	\mathbf{M}	Type		Constraint				
1			CONTAINER	DT (2-2-00,	1	M						
				99HOLXD								
				XA, Results								
				Set Title)								
2	>	CONTAINS	TEXT	EV(3-1-01,	1	M						
				99HOLXD								
				XA,								
				"Region")								
3	>	CONTAINS	NUM	EV(3-1-02,	1	U		UNITS=EV				
				99HOLXD				(cm2,				
				XA,				UCUM,				
				"Area")				"cm2")				
4	>	CONTAINS	NUM	EV(3-1-03,	1	U		UNITS=EV				
				99HOLXD				(g, UCUM,				
				XA,				"g")				
				"BMC")								
5	>	CONTAINS	NUM	EV(3-1-04,	1	U		UNITS=EV				
				99HOLXD				(g/cm2,				
				XA,				UCUM,				
				"BMD")				"g/cm2")				
6	>	CONTAINS	NUM	EV(3-1-05,	1	U		UNITS=EV				
				99HOLXD				(1, UCUM,				
				XA, "T-				"no units")				
				Score")								
7	>	CONTAINS	NUM	EV(3-1-07,	1	U		UNITS=EV				
				99HOLXD				(%, UCUM,				
				XA, "Peak				"Percent")				
				Reference")								
8	>	CONTAINS	NUM	EV(3-1-06,	1	U		UNITS=EV				
				99HOLXD				(1, UCUM,				
				XA, "Z-				"no units")				
				Score")								
9	>	CONTAINS	NUM	EV(3-1-08,	1	U		UNITS=EV				
				99HOLXD				(%, UCUM,				
				XA, "Age				"Percent")				
				Matched")								

Private Template TID 6003: Standardized BMD Results

	N	Rel with	VT	Concept	V	Req	Condition	Value Set
	L	Parent		Name	M	Type		Constraint
1			CONTAINER	DT (2-2-00,	1	M		
				99HOLXD				
				XA, Results				
				Set Title)				
2	>	CONTAINS	TEXT	EV(3-1-01,	1	M		
				99HOLXD				
				XA,				
				"Region")				
3	>	CONTAINS	NUM	EV(3-2-01,	1	M		UNITS=EV
				99HOLXD				(mg/cm2,
				XA,				UCUM,
				"Standardiz				"mg/cm2")
				ed BMD")				
4	>	CONTAINS	NUM	EV(3-1-05,	1	U		UNITS=EV
				99HOLXD				(1, UCUM,
				XA, "T-				"no units")
				Score")				
5	>	CONTAINS	NUM	EV(3-1-07,	1	U		UNITS=EV
				99HOLXD				(%, UCUM,
				XA, "Peak				"Percent")
		CONTAING	NII IN 6	Reference")	1	**		IDHEC EN
6	>	CONTAINS	NUM	EV(3-1-06,	1	U		UNITS=EV
				99HOLXD				(1, UCUM,
				XA, "Z-				"no units")
7	 	CONTAING	NILINA	Score")	1	TT		LINUTE EX
7	>	CONTAINS	NUM	EV(3-1-08,	1	U		UNITS=EV
				99HOLXD				(%, UCUM,
				XA, "Age				"Percent")
				Matched")				

Private Template TID 6004: Combined AP/Lateral Results

	N	Rel with	VT	Concept	V	Req	Condition	Value Set
	L	Parent		Name	M	Type		Constraint
1			CONTAINER	DT (2-2-03,	1	M		
				99HOLXD				
				XA,				
				Combined				
				AP/Lateral				
				Results)				
2	>	CONTAINS	TEXT	EV(3-1-01,	1	M		

Hologic, Inc. Page 102 of 115

				99HOLXD			
				XA,			
				"Region")			
3	>	CONTAINS	NUM	EV(3-1-04,	1	U	UNITS=EV
				99HOLXD			(g/cm2,
				XA,			UCUM,
				"BMD")			"g/cm2")
4	>	CONTAINS	NUM	EV(3-2-02,	1	U	UNITS=EV
				99HOLXD			(g/cm3,
				XA, "WA-			UCUM,
				BMD")			"g/cm3")
5	>	CONTAINS	NUM	EV(3-1-05,	1	U	UNITS=EV
				99HOLXD			(1, UCUM,
				XA, "T-			"no units")
				Score")			
6	>	CONTAINS	NUM	EV(3-1-07,	1	U	UNITS=EV
				99HOLXD			(%, UCUM,
				XA, "Peak			"Percent")
				Reference")			
7	>	CONTAINS	NUM	EV(3-1-06,	1	U	UNITS=EV
				99HOLXD			(1, UCUM,
				XA, "Z-			"no units")
				Score")			
8	>	CONTAINS	NUM	EV(3-1-08,	1	U	UNITS=EV
				99HOLXD			(%, UCUM,
				XA, "Age			"Percent")
				Matched")			

Private Template TID 6005: HSA Results

	N	Rel with	VT	Concept	V	Req	Condition	Value Set
	14		V 1	_	· ·	_	Condition	
	L	Parent		Name	M	Type		Constraint
1			CONTAINER	DT (2-2-00,	1	M		
				99HOLXD				
				XA, Results				
				Set Title)				
2	>	CONTAINS	TEXT	EV(3-1-01,	1	M		
				99HOLXD				
				XA,				
				"Region")				
3	>	CONTAINS	NUM	EV(3-3-01,	1	M		UNITS=EV
				99HOLXD				(cm,
				XA, "Sub				UCUM,
				Peri.				"cm")
				Width")				,
4	>	CONTAINS	NUM	EV(3-3-02,	1	M		UNITS=EV

	1		1	001101 110	1	1	1	
				99HOLXD				(cm,
				XA, "Endo				UCUM,
				Cort.				"cm")
				Width")				
5	>	CONTAINS	NUM	EV(3-3-03,	1	M		UNITS=EV
				99HOLXD				(cm2,
				XA,				UCUM,
				"CSA")				"cm2")
6	>	CONTAINS	NUM	EV(3-3-04,	1	M		UNITS=EV
				99HOLXD				(cm4,
				XA,				UCUM,
				"CSMI")				"cm4")
7	>	CONTAINS	NUM	EV(3-3-05,	1	M		UNITS=EV
				99HOLXD				(cm3,
				XA, "Z")				UCUM,
								"cm3")
8	>	CONTAINS	NUM	EV(3-3-06,	1	M		UNITS=EV
				99HOLXD				(cm,
				XA, "Cort.				UCUM,
				Thick")				"cm")
9	>	CONTAINS	NUM	EV(3-3-07,	1	M		UNITS=EV
				99HOLXD				(1, UCUM,
				XA, "BR")				"no units")

Private Template TID 6006: Body Composition Results

			e rempiate rid					1
	N	Rel with	VT	Concept	\mathbf{V}	Req	Condition	Value Set
	L	Parent		Name	M	Type		Constraint
1			CONTAINER	DT (2-2-00,	1	M		
				99HOLXD				
				XA, Results				
				Set Title)				
2	>	CONTAINS	TEXT	EV(3-1-01,	1	M		
				99HOLXD				
				XA,				
				"Region")				
3	>	CONTAINS	NUM	EV(3-4-01,	1	M		UNITS=EV
				99HOLXD				(g, UCUM,
				XA, "Fat				"g")
				Mass")				
4	/	CONTAINS	NUM	EV(3-4-02,	1	M		UNITS=EV
				99HOLXD				(g, UCUM,
				XA, "Lean				"g")
				+ BMC")				
5	>	CONTAINS	NUM	EV(3-4-03,	1	M		UNITS=EV
				99HOLXD				(%, UCUM,

	XA, "%		"Percent")
	Fat")		

Private Template TID 6007: Body Composition with BMC Results

	N	Rel with	VT	Concept	V	Req	Condition	Value Set
	L	Parent		Name	M	Type		Constraint
1			CONTAINER	DT (2-2-00,	1	M		
				99HOLXD				
				XA, Results				
				Set Title)				
2	>	CONTAINS	TEXT	EV(3-1-01,	1	M		
				99HOLXD				
				XA,				
				"Region")				
3	>	CONTAINS	NUM	EV(3-1-03,	1	U		UNITS=EV
				99HOLXD				(g, UCUM,
				XA,				"g")
				"BMC")				
4	>	CONTAINS	NUM	EV(3-4-01,	1	M		UNITS=EV
				99HOLXD				(g, UCUM,
				XA, "Fat				"g")
				Mass")				
5	>	CONTAINS	NUM	EV(3-4-04,	1	M		UNITS=EV
				99HOLXD				(g, UCUM,
				XA, "Lean				"g")
				Mass")				
6	>	CONTAINS	NUM	EV(3-4-02,	1	M		UNITS=EV
				99HOLXD				(g, UCUM,
				XA, "Lean				"g")
				+ BMC")				
7	>	CONTAINS	NUM	EV(3-4-05,	1	M		UNITS=EV
				99HOLXD				(g, UCUM,
				XA, "Total				"g")
		~~~		Mass")		2.5		
8	>	CONTAINS	NUM	EV(3-4-03,	1	M		UNITS=EV
				99HOLXD				(%, UCUM,
				XA, "%				"Percent")
				Fat")				

Private Template TID 6008: Clinical Body Composition Results

	N L	Rel with Parent	VT	Concept Name	V M	Req Type	Condition	Value Set Constraint
1			CONTAINER	DT (2-2-00,	1	M		

Hologic, Inc. Page 105 of 115

	1	T	ı	1	1	ı		
				99HOLXD				
				XA, Results				
				Set Title)				
2	>	CONTAINS	TEXT	EV(3-1-01,	1	M		
				99HOLXD				
				XA,				
				"Region")				
3	>	CONTAINS	NUM	EV(3-4-01,	1	M		UNITS=EV
				99HOLXD				(g, UCUM,
				XA, "Fat				"g")
				Mass")				
4	>	CONTAINS	NUM	EV(3-4-02,	1	M		UNITS=EV
				99HOLXD				(g, UCUM,
				XA, "Lean				"g")
				+ BMC")				
5	>	CONTAINS	NUM	EV(3-4-05,	1	M		UNITS=EV
				99HOLXD				(g, UCUM,
				XA, "Total				"g")
				Mass")				
6	>	CONTAINS	NUM	EV(3-4-03,	1	M		UNITS=EV
				99HOLXD				(%, UCUM,
				XA, "%				"Percent")
				Fat")				,
7	>	CONTAINS	NUM	EV(3-4-13,	1	MC	XOR Row 9	UNITS=EV
				99HOLXD				(1, UCUM,
				XA, "%Fat				"no units")
				T-Score")				
8	>	CONTAINS	NUM	EV(3-4-14,	1	MC	XOR Row	UNITS=EV
				99HOLXD			10	(1, UCUM,
				XA, "%Fat				"no units")
								,
9	>	CONTAINS	NUM		1	MC	XOR Row 7	UNITS=EV
				99HOLXD				(1, UCUM,
				XA, "%Fat				"no units")
				Percentile				,
				Young				
				Normal")				
10	>	CONTAINS	NUM	EV(3-1-08,	1	MC	XOR Row 8	UNITS=EV
				99HOLXD				(%, UCUM,
				Percentile				, , , , , , , , , , , , , , , , , , ,
1	1			Matched")				
9	>	CONTAINS	NUM	T-Score")  EV(3-4-14, 99HOLXD  XA, "%Fat Z-Score")  EV(3-4-08, 99HOLXD  XA, "%Fat Percentile Young Normal")  EV(3-1-08, 99HOLXD  XA, "%Fat Percentile Young	1	MC	XOR Row 7	UNITS=E (1, UCUM "no units"  UNITS=E (1, UCUM "no units")  UNITS=E

**Private Template TID 6009: Adipose Indices or Lean + BMC Indices** 

	N	Rel with	VT	Concept	V	Req	Condition	Value Set
	L	Parent		Name	M	Type		Constraint
1			CONTAINER	DT (2-2-00,	1	M		
				99HOLXD				
				XA, Results				
				Set Title)				
2	/	CONTAINS	TEXT	EV(3-4-12,	1	M		
				99HOLXD				
				XA,				
				"Measure")				
3	/	CONTAINS	NUM	EV(3-4-07,	1	M		UNITS=EV
				99HOLXD				(1, UCUM,
				XA,				"no units")
				"Result"				
4	/	CONTAINS	NUM	EV(3-4-08,	1	MC	XOR Row 6	UNITS=EV
				99HOLXD				(1, UCUM,
				XA,				"no units")
				"Percentile				
				Young				
				Normal"				
5	>	CONTAINS	NUM	EV(3-4-09,	1	MC	XOR Row 7	UNITS=EV
				99HOLXD				(1, UCUM,
				XA,				"no units")
				"Percentile				
				Age				
				Matched"				
6	>	CONTAINS	NUM	EV(3-1-05,	1	MC	XOR Row 4	UNITS=EV
				99HOLXD				(1, UCUM,
				XA, "T-				"no units")
				Score")				
7	>	CONTAINS	NUM	EV(3-1-06,	1	MC	XOR Row 5	UNITS=EV
				99HOLXD				(1, UCUM,
				XA, "Z-				"no units")
				Score")				

**Private Template TID 6010: BMD ROC Results** 

	N	Rel with	VT	Concept	V	Req	Condition	Value Set
	L	Parent		Name	M	Type		Constraint
1			CONTAINER	DT (2-2-00,	1	M		
				99HOLXD				
				XA, Results				
				Set Title)				
2	>	CONTAINS	DATE	EV(2-1-02,	1	M		
				99HOLXD				
				XA, "Scan				

Hologic, Inc. Page 107 of 115

				Date"				
3	>	CONTAINS	NUM	EV(5-1-12,	1	M		UNITS=EV
				99HOLXD				(1, UCUM,
				XA, "Age")				"no units")
4	>	CONTAINS	NUM	EV(3-1-04,	1	M		UNITS=EV
				99HOLXD				(g/cm2,
				XA,				UCUM,
				"BMD")				"g/cm2")
5	>	CONTAINS	NUM	EV(3-1-05,	1	M		UNITS=EV
				99HOLXD				(1, UCUM,
				XA, "T-				"no units")
				Score")				
6	>	CONTAINS	TEXT	EV(3-5-01,	1	MC	Except for	
				99HOLXD			the oldest	
				XA, "BMD			scan	
				Change vs				
				Baseline")				
7	>	CONTAINS	TEXT	EV(3-5-02,	1	MC	Except for	
				99HOLXD			the oldest	
				XA, "BMD			scan	
				Change vs				
				Previous")				

**Private Template TID 6011: Body Composition ROC Results** 

	N	Rel with	VT	Concept	V	Req	Condition	Value Set
	L	Parent		Name	M	Type		Constraint
1			CONTAINER	DT (2-2-00,	1	M		
				99HOLXD				
				XA, Results				
				Set Title)				
2	>	CONTAINS	TEXT	EV(3-4-12,	1	M		
				99HOLXD				
				XA,				
				"Measure")				
3	>	CONTAINS	DATE	EV(2-1-02,	1	M		
				99HOLXD				
				XA, "Scan				
				Date"				
4	>	CONTAINS	NUM	EV(5-1-12,	1	M		UNITS=EV
				99HOLXD				(1, UCUM,
				XA, "Age")				"no units")
5	>	CONTAINS	NUM	EV(3-4-07,	1	M		UNITS=EV
				99HOLXD				(1, UCUM,
				XA,				"no units")
				"Result"				

Hologic, Inc. Page 108 of 115

		CONTRAINE	ATT TA C	EV/2 4 00	1	MC	WOD D	TINITED DIT
6	>	CONTAINS	NUM	EV(3-4-08,	1	MC	XOR Row 8	UNITS=EV
				99HOLXD				(1, UCUM,
				XA,				"no units")
				"Percentile				
				Young				
				Normal"				
7	^	CONTAINS	NUM	EV(3-4-09,	1	MC	XOR Row 9	UNITS=EV
				99HOLXD				(1, UCUM,
				XA,				"no units")
				"Percentile				Í
				Age				
				Matched"				
8	>	CONTAINS	NUM	EV(3-1-05,	1	MC	XOR Row 6	UNITS=EV
				99HOLXD				(1, UCUM,
				XA, "T-				"no units")
				Score")				Ź
9	>	CONTAINS	NUM	EV(3-1-06,	1	MC	XOR Row 7	UNITS=EV
				99HOLXD				(1, UCUM,
				XA, "Z-				"no units")
				Score")				,
10	>	CONTAINS	TEXT	EV(3-5-01,	1	MC	Except for	
				99HOLXD			the oldest	
				XA, "BMD			scan	
				Change vs				
				Baseline")				
11	>	CONTAINS	TEXT	EV(3-5-02,	1	MC	Except for	
				99HOLXD			the oldest	
				XA, "BMD			scan	
				Change vs				
				Previous")				

**Private Template TID 6012: Wholebody Rulers** 

	N	Rel with	VT	Concept	V	Req	Condition	Value Set
	L	Parent		Name	M	Type		Constraint
1			CONTAINER	DT (2-2-00,	1	M		
				99HOLXD				
				XA, Results				
				Set Title)				
2	>	CONTAINS	TEXT	EV(5-2-01,	1	M		
				99HOLXD				
				XA, "Ruler				
				ID")				
3	>	CONTAINS	NUM	EV(5-2-02,	1	M		UNITS=EV
				99HOLXD				(cm,
				XA,				UCUM,

	"Wholebod	"0	em'')
	y Ruler		
	Length")		

Private Template TID 6013: 10-year Fracture Risk

			ate Tempiate II					
	N	Rel with	VT	Concept	$\mathbf{V}$	Req	Condition	Value Set
	$\mathbf{L}$	Parent		Name	M	Type		Constraint
1			CONTAINER	DT (2-2-00,	1	M		
				99HOLXD				
				XA, Results				
				Set Title)				
2	>	CONTAINS	TEXT	EV(3-7-01,	1	U		
				99HOLXD				
				XA,				
				"Fracture				
				Type")				
3	>	CONTAINS	TEXT	EV(3-7-02,	1	U		
				99HOLXD				
				XA,				
				"Fracture				
				Risk				
				Without				
				Prior				
				Fracture")				
4	>	CONTAINS	TEXT	EV(3-7-03,	1	U		
				99HOLXD				
				XA,				
				"Fracture				
				Risk With				
				Prior				
				Fracture")				

**Private Template TID 6014: Extended HIP ROC Results** 

	N	Rel with	VT	Concept	$\mathbf{V}$	Req	Condition	Value Set
	L	Parent		Name	M	Type		Constraint
1			CONTAINER	DT (2-2-00,	1	M		
				99HOLXD				
				XA, Results				
				Set Title)				
2	>	CONTAINS	TEXT	EV(3-1-01,	1	MC	For the most	
				99HOLXD			recent scan	
				XA,				

Hologic, Inc. Page 110 of 115

				"Region")				
3	>	CONTAINS	DATE	EV(2-1-02,	1	M		
				99HOLXD				
				XA, "Scan				
				Date"				
4	>	CONTAINS	NUM	EV(5-1-12,	1	M		UNITS=EV
				99HOLXD				(1, UCUM,
				XA, "Age")				"no units")
5	>	CONTAINS	NUM	EV(3-1-04,	1	M		UNITS=EV
				99HOLXD				(g/cm2,
				XA,				UCUM,
				"BMD")				"g/cm2")
6	>	CONTAINS	NUM	EV(3-1-05,	1	M		UNITS=EV
				99HOLXD				(1, UCUM,
				XA, "T-				"no units")
				Score")				
7	>	CONTAINS	TEXT	EV(3-5-01,	1	MC	Except for	
				99HOLXD			the oldest	
				XA, "BMD			scan	
				Change vs				
				Baseline")				
8	>	CONTAINS	TEXT	EV(3-5-02,	1	MC	Except for	
				99HOLXD			the oldest	
				XA, "BMD			scan	
				Change vs				
				Previous")				

Private Template TID 6015: IVA Results

	N	Rel with	VT	Concept	$\mathbf{V}$	Req	Condition	Value Set
	L	Parent		Name	M	Type		Constraint
1			CONTAIN	DT (2-2-00,	1	M		
			ER	99HOLXDXA,				
				Results Set				
				Title)				
2	>	CONTAINS	NUM	EV(3-8-01,	1	U		UNITS=EV
				99HOLXDXA,				(mm,
				"Height				UCUM,
				Posterior")				"mm")
3	>	CONTAINS	NUM	EV(3-8-02,	1	U		UNITS=EV
				99HOLXDXA,				(mm,
				"Height Mid")				UCUM,
								"mm")
4	>	CONTAINS	NUM	EV(3-8-03,	1	U		UNITS=EV
				99HOLXDXA,				(mm,
				"Height				UCUM,

				Anterior")			"mm")
5	>	CONTAINS	NUM	EV(3-8-06,	1	U	UNITS=EV
				99HOLXDXA,			(%, UCUM,
				"Percent			"Percent")
				Deformation			
				Wedge")			
6	>	CONTAINS	NUM	EV(3-8-07,	1	U	UNITS=EV
				99HOLXDXA,			(%, UCUM,
				"Percent			"Percent")
				Deformation			
				Biconcave")			
7	>	CONTAINS	NUM	EV(3-8-08,	1	U	UNITS=EV
				99HOLXDXA,			(%, UCUM,
				"Percent			"Percent")
				Deformation			
				Crush")			
8	>	CONTAINS	TEXT	EV(3-8-04,	1	U	
				99HOLXDXA,			
				"Deformity")			
9	>	CONTAINS	TEXT	EV(3-8-05,	1	U	
				99HOLXDXA,			
				"Deformity			
				Grade")			
10	>	CONTAINS	TEXT	EV(4-10-02,	1	U	
				99HOLXDXA,			
				"Automatic			
				IVA			
				Assessment")			

**Private Template TID 6016: Standard Deviation for IVA Results** 

	N	Rel with	VT	Concept	V	Req	Condition	Value Set
	L	Parent		Name	M	Type		Constraint
1			CONTAIN	DT (2-2-00,	1	M		
			ER	99HOLXDXA,				
				Results Set				
				Title)				
2	>	CONTAINS	NUM	EV(3-8-01,	1	U		UNITS=EV
				99HOLXDXA,				(mm,
				"Height				UCUM,
				Posterior")				"mm")
3	/	CONTAINS	NUM	EV(3-8-02,	1	U		UNITS=EV
				99HOLXDXA,				(mm,
				"Height Mid")				UCUM,
								"mm")
4	>	CONTAINS	NUM	EV(3-8-03,	1	U		UNITS=EV

				99HOLXDXA,			(mm,
				· ·			` '
				"Height			UCUM,
				Anterior")			"mm")
5	>	CONTAINS	NUM	EV(3-8-06,	1	U	UNITS=EV
				99HOLXDXA,			(%, UCUM,
				"Percent			"Percent")
				Deformation			
				Wedge")			
6	>	CONTAINS	NUM	EV(3-8-07,	1	U	UNITS=EV
				99HOLXDXA,			(%, UCUM,
				"Percent			"Percent")
				Deformation			
				Biconcave")			
7	>	CONTAINS	NUM	EV(3-8-08,	1	U	UNITS=EV
				99HOLXDXA,			(%, UCUM,
				"Percent			"Percent")
				Deformation			
				Crush")			

## **Private Template TID 6017: Scan Information**

	N L	Rel with Parent	VT	Concept Name	V M	Req Typ e	Condition	Value Set Const raint
1			CONTAINER	DT (2-1- 00, 99HOLXD XA, Scan Informatio n Title)	1	M		
2	>	CONTAINS	TEXT	EV(2-1-01, 99HOLXD XA, "Scan ID"	1	M		
3	>	CONTAINS	DATE	EV(2-1-02, 99HOLXD XA, "Scan Date"	1	M		
4	>	CONTAINS	TEXT	EV(2-1-03, 99HOLXD XA, "Scan	1	M		

Hologic, Inc. Page 113 of 115

				Type"				
5	>	CONTAINS	DATETIME	EV(2-1-04, 99HOLXD XA, "Analysis Date Time"	1	M		
6	>	CONTAINS	TEXT	EV(2-1-05, 99HOLXD XA, "Analysis Version"	1	M		
7	^	CONTAINS	TEXT	EV(2-1-06, 99HOLXD XA, "Analysis Type"	1	M		
8	>	CONTAINS	TEXT	EV(2-1-07, 99HOLXD XA, "Operator"	1	M		
9	>	CONTAINS	TEXT	EV(2-1-08, 99HOLXD XA, "Model"	1	M		
10	>	CONTAINS	TEXT	EV(2-1-09, 99HOLXD XA, "Serial Number"	1	M		
11	>	CONTAINS	TEXT	EV(2-1-10, 99HOLXD XA, "Scan Comment"	1	M		
12	>	CONTAINS	TEXT	EV(2-1-11, 99HOLXD XA, "Reference Curve Source"	1	MC	If the curve is available; Is not displayed for a linked scan	

**Private Template TID 6018: Femur Rulers** 

	N L	Rel with Parent	VT	Concept Name	V M	Req Type	Condition	Value Set Constraint
1			CONTAINER	DT (2-2-00,	1	M		
				99HOLXD				

				XA, Results Set Title)			
2	^	CONTAINS	TEXT	EV(5-2-01, 99HOLXD XA, "Ruler ID")	1	M	
3	^	CONTAINS	NUM	EV(5-2-03, 99HOLXD XA, "Femur Ruler Length")	1	M	UNITS=EV (cm, UCUM, "mm")

## 8.4. Grayscale Image Consistency

Apex images are displayed by monitor attached to the device. There are no special technical requirements for monitors used by Apex.

## 8.5. Standard Extended / Specialized Private SOP Classes

No Specialized or Private SOP Classes are supported.

## 8.6. Private Transfer Syntaxes

No Private Transfer Syntaxes are supported.

Hologic, Inc. Page 115 of 115